

| Date:    | January 20, 2023                      |
|----------|---------------------------------------|
| To:      | Mayor and City Council                |
| From:    | City Manager                          |
| By:      | Director of Finance                   |
| Subject: | 2022 Fourth Quarter Investment Report |
|          |                                       |

In accordance with California Government Code and the City's Statement of Investment Policy, I am transmitting for your review the quarterly investment report for the period of October 31, 2022 – December 31, 2022 (4Q2022). The City's Investment Advisory Committee (IAC) received this report on January 12, 2023. The attached report provides a summary of market and economic conditions, the composition of the City's portfolio, investment performance and investment strategy. Monthly summaries of the City's investments managed by PFM along with the quarterly reports are posted on the City of Hayward website at: http://www.hayward-ca.gov/your-government/documents/investment-reports.

The City's investment portfolio (pooled cash) carried a market value of \$367.8 million as of December 31, 2022. The investments held at the end of 4Q2022 included \$177.1 million invested through the City's investment advisor, The PFM Group; \$107.5 million on deposit in the Local Agency Investment Fund (LAIF); and \$83 million in the City's general checking account.

Interest earned during 4Q2022 on the City's portfolio managed by the PFM Group (excluding LAIF and cash accounts) totaled \$524.1. The portfolio underperformed the City's benchmark used for comparison (1-3 Year U.S. Treasury Index) – by 5.2 basis points for the one-year period from December 31, 2021, to December 31, 2022, and met the benchmark by .95 basis points for the quarter. Funds on deposit with LAIF earned 1.98 % during 4Q2022. The balance held in the City's general checking account does not earn interest.

Pursuant to provision (3) of California Government Code section 53646, the City establishes that it is able to meet its pooled expenditure requirements for the next six months.

Attachments:

Fourth Quarter 2022 Performance Investment Report by The PFM Group Fourth Quarter 2022 LAIF Performance Report

# pfm **)** asset management

## **CITY OF HAYWARD**

### Investment Performance Review For the Quarter Ended December 31, 2022

#### **Client Management Team**

#### **PFM Asset Management LLC**

Monique Spyke, Managing Director Robert Cheddar, CFA, Managing Director 1 California Street Ste. 1000 San Francisco, CA 94111-5411 415-393-7270 213 Market Street Harrisburg, PA 17101-2141 717-232-2723

**NOT FDIC INSURED : NO BANK GUARANTEE : MAY LOSE VALUE** For Institutional Investor or Investment Professional Use Only - This material is not for inspection by, distribution to, or quotation to the general public

# Agenda

- Market Update
- Account Summary
- Portfolio Review

### Market Update

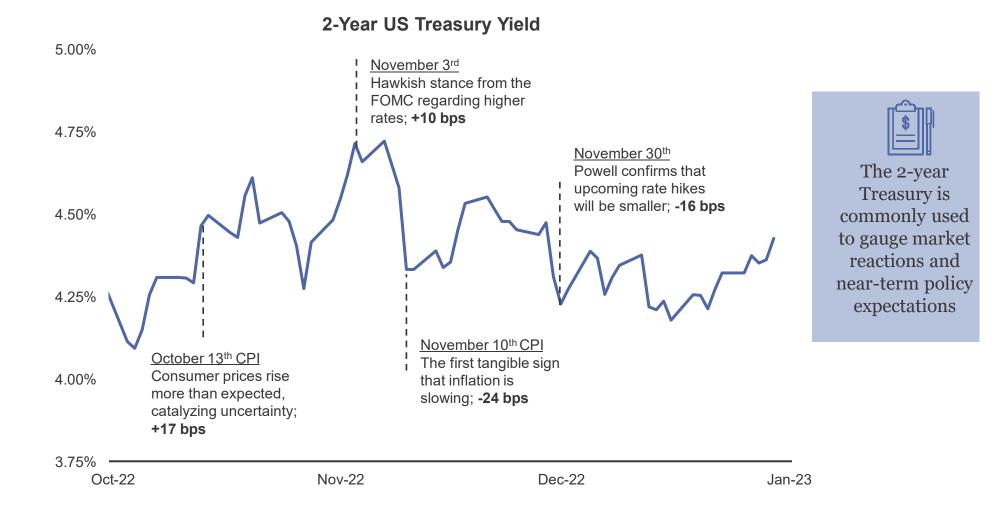
### **Current Market Themes**

- The U.S. economy is characterized by:
  - High inflation that shows signs of slowing
  - Continued strong labor market
  - Potentially declining health of U.S. household finances
  - Expectations for a modest yet broad economic downturn
- The Federal Reserve is expected to wrap up their normalization process
  - Slowing pace of rate hikes
  - Fed projecting short-term fed funds rate to reach 5.00% to 5.25% by yearend, with markets expecting rate cuts in the second half of 2023
  - Fed officials reaffirm that restoring price stability is the utmost priority, despite risks of overtightening

- Volatile markets potentially calming
  - Treasury yields in the belly of the curve (3-7 years) ended the quarter slightly lower, while shorter and longer maturities ended higher
  - ▶ Yield curve inversion has deepened further since last quarter
  - ▶ While still elevated, volatility and liquidity challenges have begun subsiding



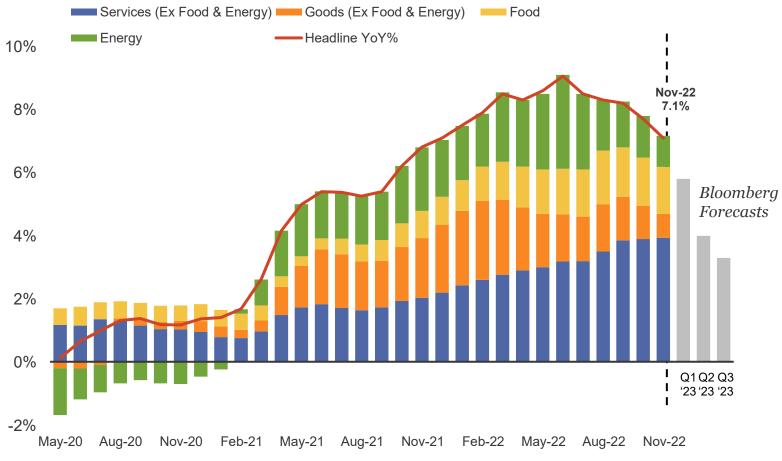
### **Rates Remain Sensitive to Fed and Inflation**



Source: Bloomberg, as of 12/31/2022.

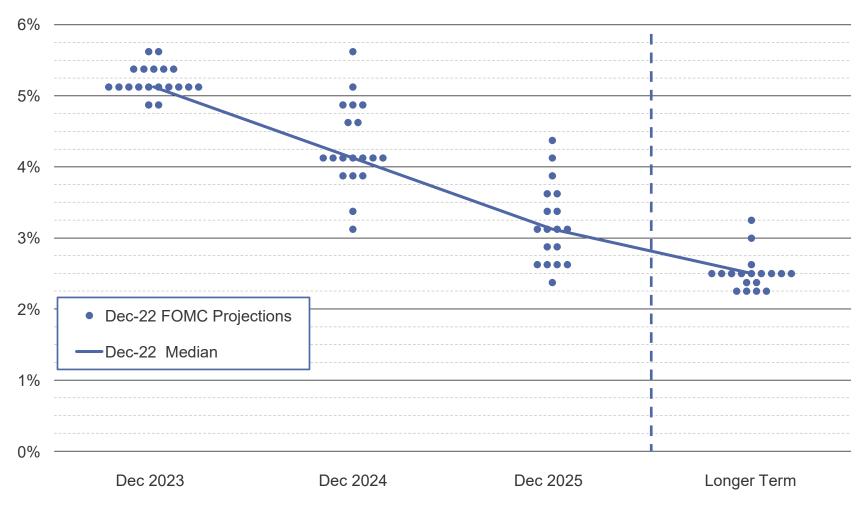
### Inflation Now Trending Lower Consumer Prices (CPI) Top-Line Contributions and Year-over-Year Reading Services (Ex Food & Energy) Goods (Ex Food & Energy) Food Energy Headline YoY%

Lower energy and goods prices help to offset increases in wage-driven services costs



Source: Bloomberg, as of November 2022.

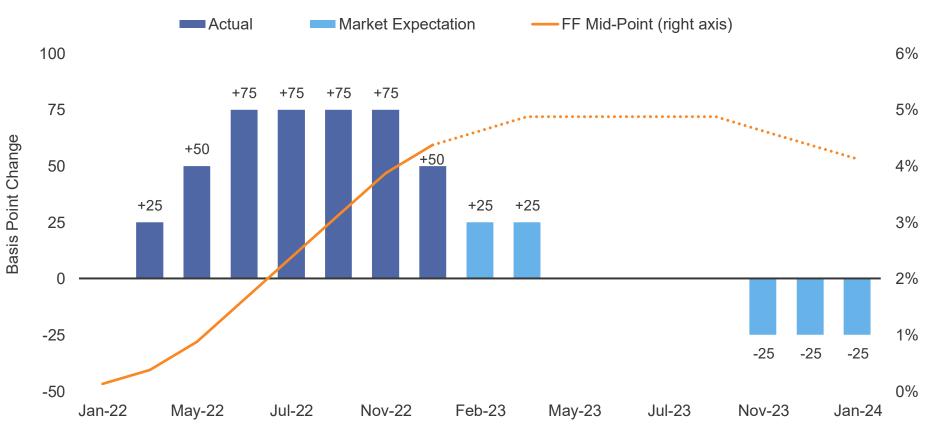
## Fed's "Dot Plot" Suggests Expectations for a Drawn Out Normalization of Policy



### Fed Participants' Assessments of 'Appropriate' Monetary Policy

Source: Federal Reserve and Bloomberg. Individual dots represent each Fed members' judgement of the midpoint of the appropriate target range for the federal funds rate at each year-end.

### What Could the Fed's Pivot Look Like?



Changes to the Target Fed Funds Rate

**FOMC Meeting Dates** 

Source: Bloomberg WIRP Interest Rate Probability as of 1/9/2023.

### The Year in Review

10%

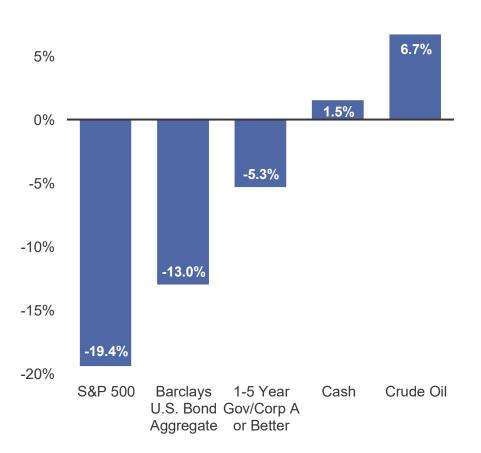
Beginning in March, the Fed hiked rates by 425 basis points in 2022

• The 2-year treasury yield rose just 370 bps through 2022

2022 saw an uncommon phenomenon of both stocks and bonds posting negative returns

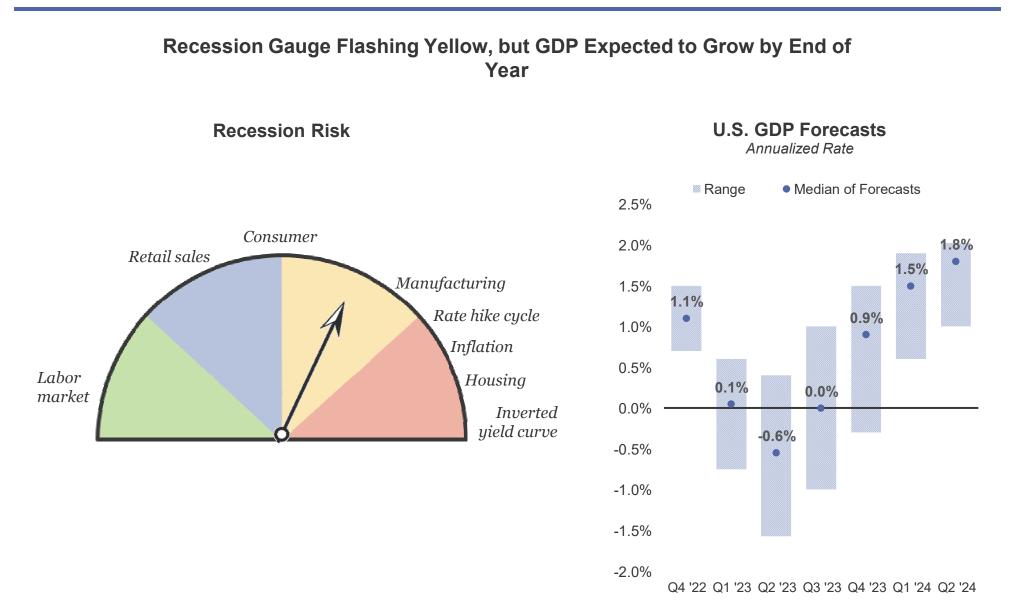
Consumer spending remained resilient despite price pressures and extended credit levels

Energy prices surged due to uncertainty, geopolitical conflict (war in Ukraine), and storage challenges



### 2022 Asset Class Returns

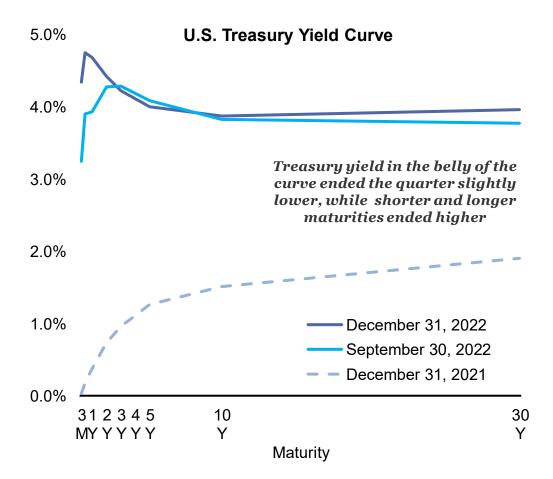
Source: Bloomberg, as of 12/31/2022.



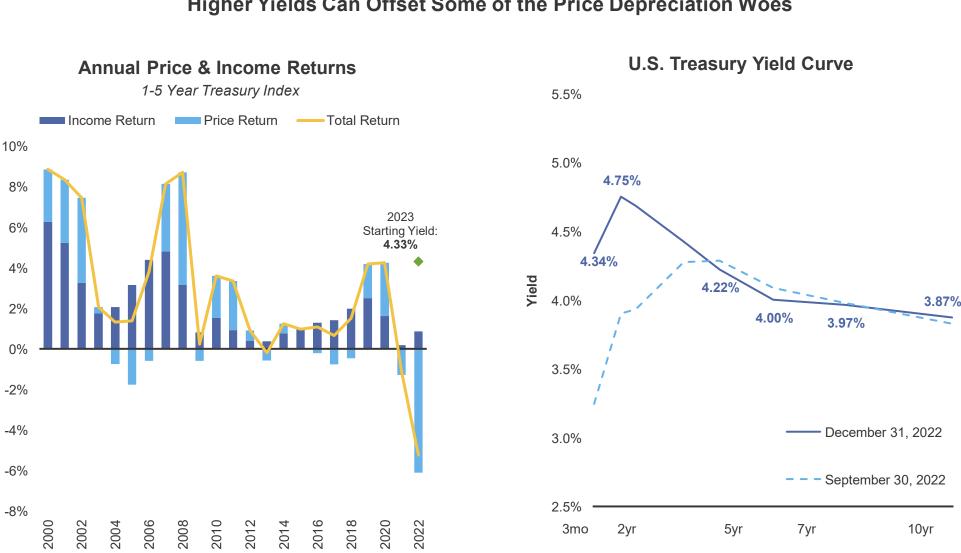
Source: Bloomberg, Economist Forecasts. Recession risk based on most recent economic data as of 1/9/2023.

### **Yield Curve Inversion Deepens**

|         | <b>4Q2022</b><br>12/31/22 | <b>3Q2022</b><br>09/30/22 | QoQ<br>Change |
|---------|---------------------------|---------------------------|---------------|
| 3-month | 4.34%                     | 3.25%                     | +1.10%        |
| 1-year  | 4.69%                     | 3.93%                     | +0.75%        |
| 2-year  | 4.43%                     | 4.28%                     | +0.15%        |
| 3-year  | 4.22%                     | 4.29%                     | -0.06%        |
| 5-year  | 4.00%                     | 4.09%                     | -0.09%        |
| 10-year | 3.87%                     | 3.83%                     | +0.05%        |
| 30-year | 3.96%                     | 3.78%                     | +0.19%        |

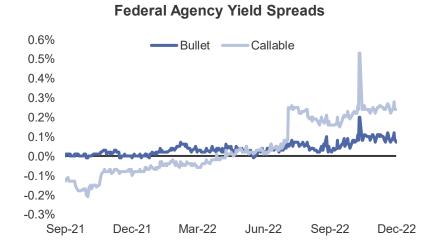


#### Source: Bloomberg, as of December 2022.

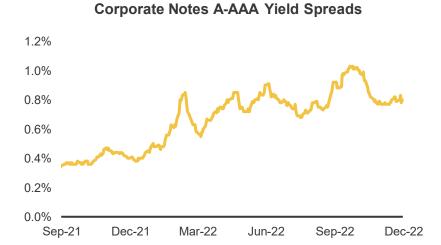


### Higher Yields Can Offset Some of the Price Depreciation Woes

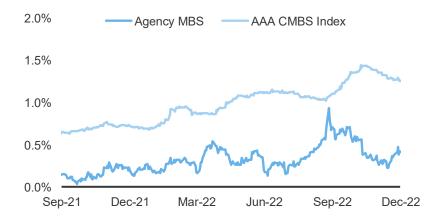
Source: ICE BofAML Indices via Bloomberg, as of 12/31/2022. PFMAM Calculations. Income return represents the yield of the benchmark index, as of the end of the prior calendar year, respective to the year of performance shown.



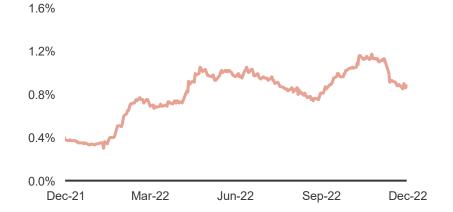
### **Sector Yield Spreads**



**Mortgage-Backed Securities Yield Spreads** 



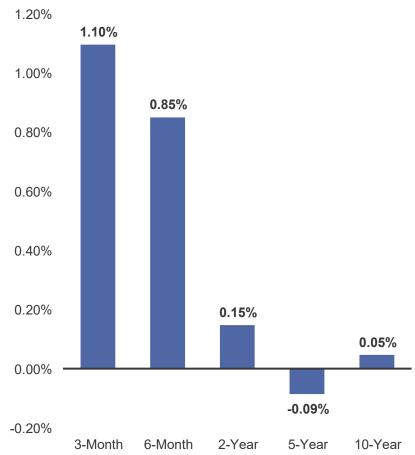
Asset-Backed Securities AAA Yield Spreads



Source: ICE BofAML 1-5 year Indices via Bloomberg, MarketAxess and PFMAM as of 12/31/2022. Spreads on ABS and MBS are option-adjusted spreads of 0-5 year indices based on weighted average life; spreads on agencies are relative to comparable maturity Treasuries. CMBS is Commercial Mortgage-Backed Securities.

### Fixed-Income Markets in Q4 2022

**1-5 Year Indices Quarterly Returns** 2.5% 2.18% 2.0% 1.73% 1.5% 0.95% 1.0% 0.87% 0.78% 0.5% 0.0% Agency ABS Corp BBB U.S. Treasury Corp A-AAA



Change in U.S. Treasury Yield September 30, 2022 – December 31, 2022

Source: ICE BofAML Indices. ABS indices are 0-5 year, based on weighted average life. As of 12/31/2022. Right Chart: Generic US Treasury securities via Bloomberg, change in yield from 9/30/2022 to 12/31/2022.

Account Summary

### **Certificate of Compliance**

During the reporting period for the quarter ended December 31, 2022, the account(s) managed by PFM Asset Management ("PFMAM") were in compliance with the applicable investment policy and guidelines as furnished to PFMAM.

Acknowledged : PFM Asset Management LLC

Note: Pre- and post-trade compliance for the account(s) managed by PFM Asset Management is provided via Bloomberg Asset and Investment Management ("AIM").

### **Account Summary**

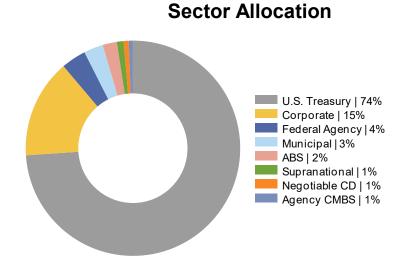
| Portfolio Values   | December 31, 2022  | Analytics <sup>1</sup>                         | December 31, 2022                          |
|--|--|--|--|
| PFMAM Managed Account                                      | \$176,663,058  | Yield at Market                                | 4.44%                                      |
| Amortized Cost   | \$187,836,341  | Yield on Cost                                  | 1.50%                                      |
| Market Value   | \$176,663,058  | Portfolio Duration                             | 2.38                                       |
| Accrued Interest   | \$524,105  |  |  |
| Accided Interest   | <i>vo_</i> 1,100   |  |  |
| Cash   | \$0  | RD - SHORT TERM                                |  |
| Cash   | \$0<br>CITY OF HAYWAF  |  | December 31, 202                           |
| Cash Portfolio Values                                      | \$0<br>CITY OF HAYWAF<br>December 31, 2022                                 | Analytics <sup>1</sup>                         |  |
| Cash Portfolio Values PFMAM Managed Account                | \$0<br>CITY OF HAYWAF<br>December 31, 2022<br>\$70,744,683                 | Analytics <sup>1</sup><br>Yield at Market      | 4.64%                                      |
| Cash Portfolio Values PFMAM Managed Account Amortized Cost | \$0<br>CITY OF HAYWAF<br>December 31, 2022<br>\$70,744,683<br>\$70,932,104 | Analytics¹<br>Yield at Market<br>Yield on Cost | <u>December 31, 2022</u><br>4.64%<br>4.21% |
| Cash Portfolio Values PFMAM Managed Account                | \$0<br>CITY OF HAYWAF<br>December 31, 2022<br>\$70,744,683                 | Analytics <sup>1</sup><br>Yield at Market      | 4.64%                                      |

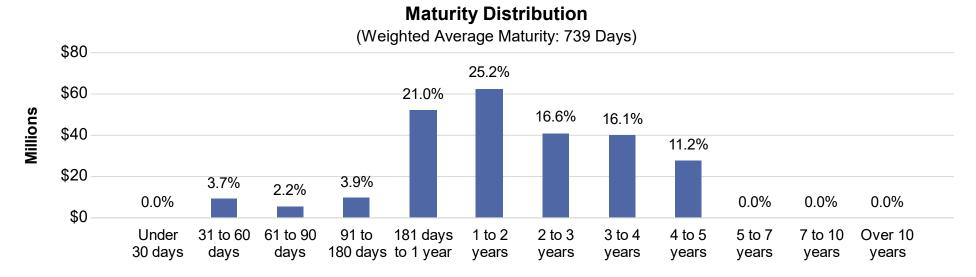
1. Yield at market, yield on cost, and portfolio duration only include investments held within the separately managed account(s), excludes balances invested in overnight funds.

### Consolidated Summary

### **Account Summary**







Account summary and sector allocation include market values, accrued interest, and overnight balances. Maturity distribution includes market values and excludes accrued interest and overnight balances

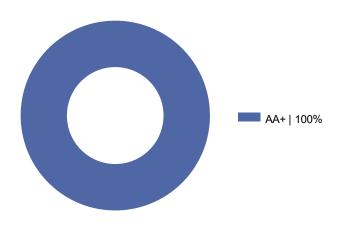
### Portfolio Review: CITY OF HAYWARD - SHORT TERM

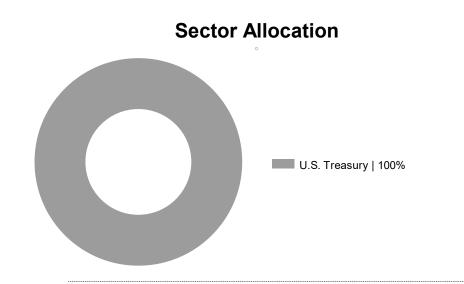
### Portfolio Snapshot - CITY OF HAYWARD - SHORT TERM<sup>1</sup>

### **Portfolio Statistics**

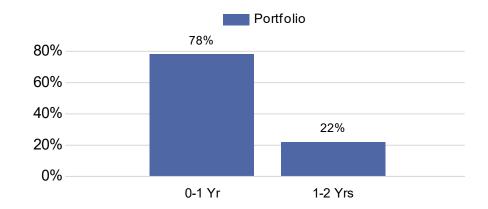
| Total Market Value           | \$70,932,396.46 |
|------------------------------|-----------------|
| Securities Sub-Total         | \$70,744,683.23 |
| Accrued Interest             | \$187,713.23    |
| Cash                         | \$0.00          |
| Portfolio Effective Duration | 0.67 years      |
| Yield At Cost                | 4.21%           |
| Yield At Market              | 4.64%           |
| Portfolio Credit Quality     | AA              |

### **Credit Quality - S&P**





### **Duration Distribution**



1. Yield and duration calculations exclude cash and cash equivalents. Sector allocation includes market values and accrued interest. Source: Bloomberg.

An average of each security's credit rating was assigned a numeric value and adjusted for its relative weighting in the portfolio.

### **Issuer Diversification**

| Security Type / Issuer | Market Value (%) S&P / Moody's / Fitch |
|------------------------|--|
| U.S. Treasury          | 100.0%                                 |
| UNITED STATES TREASURY | 100.0% AA / Aaa / AAA                  |
| Total                  | 100.0%                                 |

Ratings shown are calculated by assigning a numeral value to each security rating, then calculating a weighted average rating for each security type / issuer category using all available security ratings, excluding Not-Rated (NR) ratings. For security type / issuer categories where a rating from the applicable NRSRO is not available, a rating of NR is assigned. Includes accrued interest and excludes balances invested in overnight funds.

#### Issuer Distribution As of December 31, 2022

| Issuer                 | Market Value (\$) | % of Portfolio |
|------------------------|-------------------|----------------|
| UNITED STATES TREASURY | 70,744,683        | 100.00 %       |
| Grand Total            | 70,744,683        | 100.00 %       |

### Managed Account Detail of Securities Held

| Security Type/Description Dated Date/Coupon/Maturity      | CUSIP     | Par          | S&P<br>Rating | Moody's<br>Rating | Trade<br>Date | Settle<br>Date | Original<br>Cost | YTM<br>at Cost | Accrued<br>Interest | Amortized<br>Cost | Market<br>Value |
|---|-----------|--------------|---------------|-------------------|---------------|----------------|------------------|----------------|---------------------|-------------------|-----------------|
| U.S. Treasury   |           |              |               |                   |               |                |                  |                |                     |                   |                 |
| US TREASURY NOTES<br>DTD 01/31/2021 0.125% 01/31/2023     | 91282CBG5 | 4,600,000.00 | AA+           | Aaa               | 9/27/2022     | 9/28/2022      | 4,545,015.63     | 3.69           | 2,406.25            | 4,586,803.75      | 4,584,187.50    |
| US TREASURY NOTES<br>DTD 02/29/2016 1.500% 02/28/2023     | 912828P79 | 4,625,000.00 | AA+           | Aaa               | 9/27/2022     | 9/28/2022      | 4,581,640.63     | 3.75           | 23,572.17           | 4,608,563.11      | 4,604,043.20    |
| US TREASURY NOTES<br>DTD 03/31/2016 1.500% 03/31/2023     | 912828Q29 | 4,575,000.00 | AA+           | Aaa               | 9/27/2022     | 9/28/2022      | 4,520,135.74     | 3.92           | 17,533.31           | 4,548,462.40      | 4,542,117.19    |
| US TREASURY N/B NOTES<br>DTD 04/30/2021 0.125% 04/30/2023 | 91282CBX8 | 4,675,000.00 | AA+           | Aaa               | 9/27/2022     | 9/28/2022      | 4,568,716.80     | 4.07           | 1,000.86            | 4,615,898.59      | 4,607,796.88    |
| US TREASURY N/B NOTES<br>DTD 05/31/2021 0.125% 05/31/2023 | 91282CCD1 | 4,675,000.00 | AA+           | Aaa               | 9/27/2022     | 9/28/2022      | 4,552,829.10     | 4.11           | 513.74              | 4,600,201.49      | 4,590,265.63    |
| US TREASURY N/B NOTES<br>DTD 06/30/2021 0.125% 06/30/2023 | 91282CCK5 | 4,700,000.00 | AA+           | Aaa               | 9/27/2022     | 9/28/2022      | 4,561,019.53     | 4.14           | 16.23               | 4,609,030.97      | 4,595,718.75    |
| US TREASURY N/B NOTES<br>DTD 07/31/2021 0.125% 07/31/2023 | 91282CCN9 | 4,650,000.00 | AA+           | Aaa               | 9/27/2022     | 9/28/2022      | 4,491,972.66     | 4.29           | 2,432.40            | 4,541,033.44      | 4,527,211.17    |
| US TREASURY N/B NOTES<br>DTD 08/31/2021 0.125% 08/31/2023 | 91282CCU3 | 4,825,000.00 | AA+           | Aaa               | 9/27/2022     | 9/28/2022      | 4,644,627.93     | 4.30           | 2,049.29            | 4,695,474.66      | 4,679,496.34    |
| US TREASURY NOTES<br>DTD 09/30/2021 0.250% 09/30/2023     | 91282CDA6 | 4,850,000.00 | AA+           | Aaa               | 9/27/2022     | 9/28/2022      | 4,658,273.44     | 4.31           | 3,097.87            | 4,707,902.93      | 4,690,859.38    |
| US TREASURY N/B NOTES<br>DTD 10/31/2021 0.375% 10/31/2023 | 91282CDD0 | 4,825,000.00 | AA+           | Aaa               | 9/28/2022     | 9/29/2022      | 4,627,476.56     | 4.27           | 3,098.93            | 4,674,245.33      | 4,651,601.56    |
| US TREASURY NOTES<br>DTD 11/30/2018 2.875% 11/30/2023     | 9128285P1 | 4,540,000.00 | AA+           | Aaa               | 9/29/2022     | 9/29/2022      | 4,468,353.13     | 4.27           | 11,474.73           | 4,484,125.51      | 4,465,515.85    |
| US TREASURY NOTES<br>DTD 12/31/2018 2.625% 12/31/2023     | 9128285U0 | 4,655,000.00 | AA+           | Aaa               | 9/29/2022     | 9/29/2022      | 4,560,808.98     | 4.30           | 337.55              | 4,580,140.76      | 4,560,445.31    |
| US TREASURY NOTES<br>DTD 01/31/2019 2.500% 01/31/2024     | 9128285Z9 | 6,785,000.00 | AA+           | Aaa               | 9/29/2022     | 9/29/2022      | 6,626,506.64     | 4.31           | 70,984.38           | 6,656,973.67      | 6,623,856.25    |
| US TREASURY N/B NOTES<br>DTD 02/28/2022 1.500% 02/29/2024 | 91282CEA5 | 4,470,000.00 | AA+           | Aaa               | 11/1/2022     | 11/2/2022      | 4,288,231.64     | 4.70           | 22,782.18           | 4,310,764.91      | 4,309,359.38    |

CITY OF HAYWARD

| Security Type/Description Dated Date/Coupon/Maturity  | CUSIP     | Par             | S&P<br>Rating | Moody's<br>Rating |            | Settle<br>Date | Original<br>Cost | YTM<br>at Cost | Accrued<br>Interest | Amortized<br>Cost | Market<br>Value |
|---|-----------|-----------------|---------------|-------------------|------------|----------------|------------------|----------------|---------------------|-------------------|-----------------|
| U.S. Treasury   |           |                 |               |                   |            |                |                  |                |                     |                   |                 |
| US TREASURY NOTES<br>DTD 03/31/2017 2.125% 03/31/2024 | 912828W71 | 4,865,000.00    | AA+           | Aaa               | 11/28/2022 | 11/30/2022     | 4,701,756.45     | 4.75           | 26,413.34           | 4,712,482.93      | 4,712,208.84    |
| Security Type Sub-Total                               |           | 72,315,000.00   |               |                   |            |                | 70,397,364.86    | 4.21           | 187,713.23          | 70,932,104.45     | 70,744,683.23   |
| Managed Account Sub Total                             |           | 72,315,000.00   |               |                   |            |                | 70,397,364.86    | 4.21           | 187,713.23          | 70,932,104.45     | 70,744,683.23   |
| Securities Sub Total                                  |           | \$72,315,000.00 |               |                   |            |                | \$70,397,364.86  | 4.21%          | \$187,713.23        | \$70,932,104.45   | \$70,744,683.23 |
| Accrued Interest                                      |           |                 |               |                   |            |                |                  |                |                     |                   | \$187,713.23    |
| Total Investments                                     |           |                 |               |                   |            |                |                  |                |                     |                   | \$70,932,396.46 |

### **Quarterly Portfolio Transactions**

| Trade<br>Date | Settle<br>Date | Par (\$)      | CUSIP     | Security Description  | Coupon | Maturity<br>Date | Transact<br>Amount (\$) | Yield<br>at Market | Realized<br>G/L (BV) |
|---------------|----------------|---------------|-----------|-----------------------|--------|------------------|-------------------------|--------------------|----------------------|
| BUY           |                |               |           |                       |        |                  |                         |                    |                      |
| 11/1/2022     | 11/2/2022      | 4,470,000.00  | 91282CEA5 | US TREASURY N/B NOTES | 1.50%  | 2/29/2024        | 4,299,900.56            | 4.70%              |                      |
| 11/28/2022    | 11/30/2022     | 4,865,000.00  | 912828W71 | US TREASURY NOTES     | 2.12%  | 3/31/2024        | 4,719,081.33            | 4.75%              |                      |
| Total BUY     |                | 9,335,000.00  |           |                       |        |                  | 9,018,981.89            |                    | 0.00                 |
| INTEREST      |                |               |           |                       |        |                  |                         |                    |                      |
| 10/31/2022    | 10/31/2022     | 4,825,000.00  | 91282CDD0 | US TREASURY N/B NOTES | 0.37%  | 10/31/2023       | 9,046.88                |                    |                      |
| 10/31/2022    | 10/31/2022     | 4,675,000.00  | 91282CBX8 | US TREASURY N/B NOTES | 0.12%  | 4/30/2023        | 2,921.88                |                    |                      |
| 11/30/2022    | 11/30/2022     | 4,540,000.00  | 9128285P1 | US TREASURY NOTES     | 2.87%  | 11/30/2023       | 65,262.50               |                    |                      |
| 11/30/2022    | 11/30/2022     | 4,675,000.00  | 91282CCD1 | US TREASURY N/B NOTES | 0.12%  | 5/31/2023        | 2,921.88                |                    |                      |
| 12/31/2022    | 12/31/2022     | 4,655,000.00  | 9128285U0 | US TREASURY NOTES     | 2.62%  | 12/31/2023       | 61,096.88               |                    |                      |
| 12/31/2022    | 12/31/2022     | 4,700,000.00  | 91282CCK5 | US TREASURY N/B NOTES | 0.12%  | 6/30/2023        | 2,937.50                |                    |                      |
| Total INTER   | EST            | 28,070,000.00 |           |                       |        |                  | 144,187.52              |                    | 0.00                 |
| MATURITY      |                |               |           |                       |        |                  |                         |                    |                      |
| 10/31/2022    | 10/31/2022     | 4,250,000.00  | 9128283C2 | US TREASURY NOTES     | 2.00%  | 10/31/2022       | 4,292,500.00            |                    |                      |
| 11/30/2022    | 11/30/2022     | 4,650,000.00  | 91282CAX9 | US TREASURY NOTES     | 0.12%  | 11/30/2022       | 4,652,906.25            |                    |                      |
| 12/31/2022    | 12/31/2022     | 4,550,000.00  | 91282CBD2 | US TREASURY NOTES     | 0.12%  | 12/31/2022       | 4,552,843.75            |                    |                      |
| Total MATU    | RITY           | 13,450,000.00 |           |                       |        |                  | 13,498,250.00           |                    | 0.00                 |

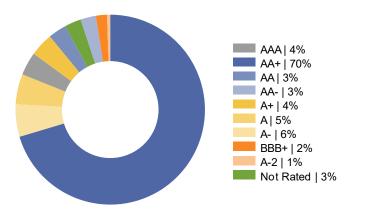
### Portfolio Review: CITY OF HAYWARD

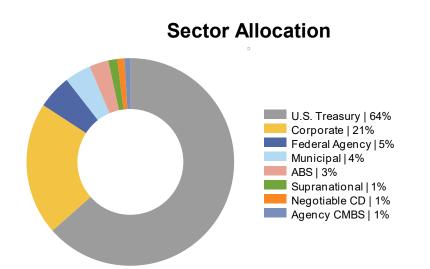
### Portfolio Snapshot - CITY OF HAYWARD<sup>1</sup>

### **Portfolio Statistics**

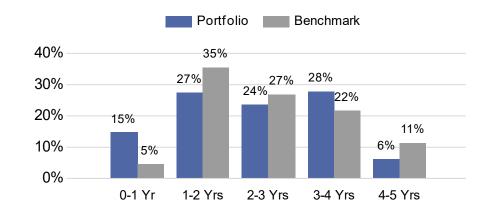
| Total Market Value           | \$177,187,162.78 |
|------------------------------|------------------|
| Securities Sub-Total         | \$176,663,058.19 |
| Accrued Interest             | \$524,104.59     |
| Cash                         | \$0.00           |
| Portfolio Effective Duration | 2.38 years       |
| Benchmark Effective Duration | 2.48 years       |
| Yield At Cost                | 1.50%            |
| Yield At Market              | 4.44%            |
| Portfolio Credit Quality     | AA               |
|                              |                  |

### **Credit Quality - S&P**









 Yield and duration calculations exclude cash and cash equivalents. Sector allocation includes market values and accrued interest. The portfolio's benchmark is currently the ICE BofAML 1-5 Year U.S. Treasury Index. Prior to 12/31/21 it was the ICE BofAML 1-3 Year U.S. Treasury Index. Source: Bloomberg. An average of each security's credit rating was assigned a numeric value and adjusted for its relative weighting in the portfolio.

| Security Type / Issuer                    | Market Value (%) | S&P / Moody's / Fitch |
|---|------------------|-----------------------|
| U.S. Treasury                             | 63.5%            |                       |
| UNITED STATES TREASURY                    | 63.5%            | AA / Aaa / AAA        |
| Federal Agency                            | 5.3%             |                       |
| FANNIE MAE                                | 1.1%             | AA / Aaa / AAA        |
| FREDDIE MAC                               | 4.2%             | AA / Aaa / AAA        |
| Agency CMBS                               | 0.9%             |                       |
| FANNIE MAE                                | 0.4%             | AA / Aaa / AAA        |
| FREDDIE MAC                               | 0.5%             | AA / Aaa / AAA        |
| Supranational                             | 1.4%             |                       |
| INTER-AMERICAN DEVELOPMENT BANK           | 0.7%             | AAA / Aaa / AAA       |
| INTL BANK OF RECONSTRUCTION AND DEV       | 0.7%             | AAA / Aaa / AAA       |
| Municipal                                 | 4.1%             |                       |
| CALIFORNIA EARTHQUAKE AUTHORITY           | 0.2%             | NR / NR / A           |
| CALIFORNIA STATE UNIVERSITY               | 0.2%             | AA / Aa / NR          |
| Commonwealth of Massachusetts             | 1.0%             | NR / Aa / AAA         |
| FLORIDA STATE BOARD OF ADMIN FIN COR      | P 0.6%           | AA / Aa / AA          |
| LOS ANGELES COMMUNITY COLLEGE<br>DISTRICT | 0.2%             | AA / Aaa / NR         |
| LOS ANGELES UNIFIED SCHOOL DISTRICT       | 0.6%             | NR / Aa / AAA         |
| NEW YORK ST URBAN DEVELOPMENT CORF        | <b>0</b> .5%     | AA / NR / AA          |
| PALOMAR COMMMUNITY COLLEGE DISTRIC        | T 0.2%           | AA / Aa / NR          |
| STATE OF WISCONSIN                        | 0.3%             | AAA / NR / AA         |
| UNIVERSITY OF CALIFORNIA                  | 0.3%             | AA / Aa / AA          |
| Negotiable CD                             | 1.1%             |                       |
| CREDIT SUISSE GROUP RK                    | 0.5%             | BBB / A / BBB         |
| NORDEA BANK ABP                           | 0.5%             | AA / Aa / AA          |

### **Issuer Diversification**

| Security Type / Issuer        | Market Value (%) | S&P / Moody's / Fitch |
|-------------------------------|------------------|-----------------------|
| Corporate                     | 20.8%            |                       |
| ABBOTT LABORATORIES           | 0.3%             | AA / A / NR           |
| AMAZON.COM INC                | 0.2%             | AA / A / AA           |
| AMERICAN EXPRESS CO           | 0.7%             | BBB / A / A           |
| AMERICAN HONDA FINANCE        | 0.7%             | A / A / A             |
| ASTRAZENECA PLC               | 0.6%             | A / A / A             |
| BANK OF AMERICA CO            | 1.1%             | A / A / AA            |
| BERKSHIRE HATHAWAY INC        | 0.2%             | AA / Aa / A           |
| BMW FINANCIAL SERVICES NA LLC | 0.7%             | A / A / NR            |
| BRISTOL-MYERS SQUIBB CO       | 0.3%             | A / A / NR            |
| BROWN-FORMAN CORP             | 0.2%             | A / A / NR            |
| CATERPILLAR INC               | 0.4%             | A / A / A             |
| CHARLES SCHWAB                | 0.5%             | A / A / A             |
| CHEVRON CORPORATION           | 0.3%             | AA / Aa / NR          |
| CITIGROUP INC                 | 0.6%             | BBB / A / A           |
| COMCAST CORP                  | 0.4%             | A / A / A             |
| DEERE & COMPANY               | 0.5%             | A / A / A             |
| EXXON MOBIL CORP              | 0.2%             | AA / Aa / NR          |
| GOLDMAN SACHS GROUP INC       | 0.6%             | BBB / A / A           |
| HERSHEY COMPANY               | 0.2%             | A / A / NR            |
| HOME DEPOT INC                | 0.3%             | A / A / A             |
| IBM CORP                      | 0.4%             | A / A / NR            |
| ILLINOIS TOOL WORKS INC       | 0.2%             | A / A / NR            |
| INTEL CORPORATION             | 0.3%             | A / A / A             |
| JOHNSON & JOHNSON             | 0.2%             | AAA / Aaa / NR        |
| JP MORGAN CHASE & CO          | 1.0%             | A / A / AA            |
| MERCK & CO INC                | 0.2%             | A / A / NR            |

Ratings shown are calculated by assigning a numeral value to each security rating, then calculating a weighted average rating for each security type / issuer category using all available security ratings, excluding Not-Rated (NR) ratings. For security type / issuer categories where a rating from the applicable NRSRO is not available, a rating of NR is assigned. Includes accrued interest and excludes balances invested in overnight funds.

| Security Type / Issuer                      | Market Value (%) | S&P / Moody's / Fitch |
|---|------------------|-----------------------|
| Corporate                                   | 20.8%            |                       |
| MORGAN STANLEY                              | 0.8%             | A/A/A                 |
| NATIONAL AUSTRALIA BANK LTD                 | 0.5%             | AA / Aa / NR          |
| NATIONAL RURAL UTILITIES CO FINANCE<br>CORP | 0.2%             | A/A/A                 |
| NESTLE SA                                   | 0.4%             | AA / Aa / A           |
| NORTHERN TRUST                              | 0.5%             | A/A/A                 |
| PACCAR FINANCIAL CORP                       | 0.5%             | A / A / NR            |
| PNC FINANCIAL SERVICES GROUP                | 0.5%             | A/A/A                 |
| PROCTER & GAMBLE CO                         | 0.3%             | AA / Aa / NR          |
| RABOBANK NEDERLAND                          | 0.4%             | A / Aa / AA           |
| Roche Holding AG                            | 1.5%             | AA / Aa / AA          |
| STATE STREET CORPORATION                    | 0.5%             | A / A / AA            |
| TARGET CORP                                 | 0.2%             | A/A/A                 |
| THE BANK OF NEW YORK MELLON<br>CORPORATION  | 0.6%             | A / A / AA            |
| TOYOTA MOTOR CORP                           | 0.8%             | A / A / A             |
| TRUIST FIN CORP                             | 0.6%             | A / A / A             |
| UNILEVER PLC                                | 0.4%             | A / A / A             |
| UNITEDHEALTH GROUP INC                      | 0.4%             | A / A / A             |
| ABS   | 3.0%             |                       |
| BMW FINANCIAL SERVICES NA LLC               | 0.1%             | AAA / Aaa / NR        |
| CAPITAL ONE FINANCIAL CORP                  | 0.9%             | AAA / Aaa / AAA       |
| CARMAX AUTO OWNER TRUST                     | 0.5%             | AAA / Aaa / AAA       |
| GM FINANCIAL CONSUMER AUTOMOBILE<br>TRUST   | 0.1%             | NR / Aaa / AAA        |
| GM FINANCIAL LEASINGTRUST                   | 0.2%             | AAA / NR / AAA        |
| HARLEY-DAVIDSON MOTORCYCLE TRUST            | 0.0%             | AAA / Aaa / NR        |

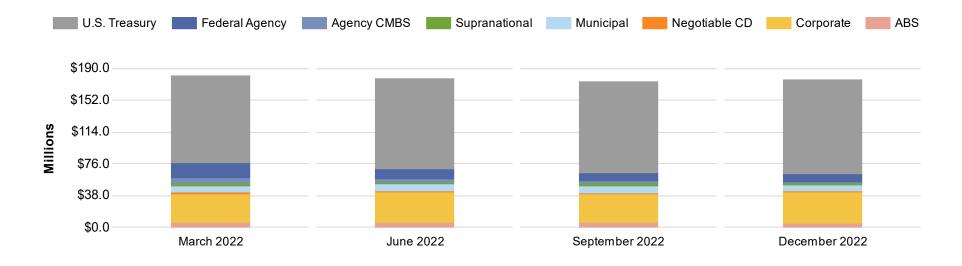
### **Issuer Diversification**

| Security Type / Issuer         | Market Value (%) | S&P / Moody's / Fitch |
|--------------------------------|------------------|-----------------------|
| ABS                            | 3.0%             |                       |
| HYUNDAI AUTO RECEIVABLES       | 0.1%             | AAA / NR / AAA        |
| KUBOTA CREDIT OWNER TRUST      | 0.7%             | NR / Aaa / AAA        |
| MERCEDES-BENZ AUTO LEASE TRUST | 0.0%             | AAA / NR / AAA        |
| Toyota Lease Owner Trust       | 0.2%             | AAA / Aaa / NR        |
| VERIZON OWNER TRUST            | 0.2%             | AAA / Aaa / AAA       |
| Total                          | 100.0%           |                       |

Ratings shown are calculated by assigning a numeral value to each security rating, then calculating a weighted average rating for each security type / issuer category using all available security ratings, excluding Not-Rated (NR) ratings. For security type / issuer categories where a rating from the applicable NRSRO is not available, a rating of NR is assigned. Includes accrued interest and excludes balances invested in overnight funds.

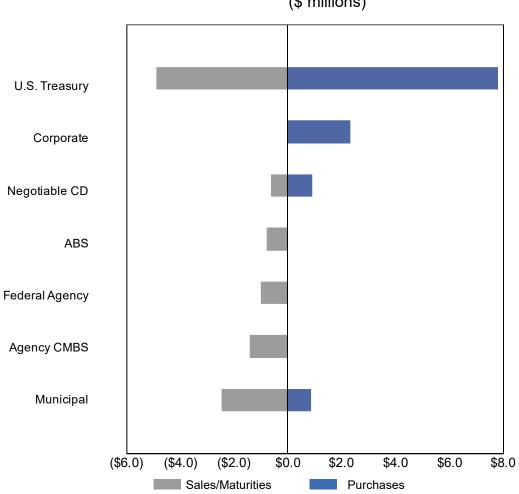
### **Sector Allocation Review - CITY OF HAYWARD**

| Security Type  | Mar-22  | % of Total | Jun-22  | % of Total | Sep-22  | % of Total | Dec-22  | % of Total |
|----------------|---------|------------|---------|------------|---------|------------|---------|------------|
| U.S. Treasury  | \$104.3 | 57.4%      | \$106.9 | 60.2%      | \$108.8 | 62.2%      | \$112.3 | 63.5%      |
| Federal Agency | \$17.4  | 9.6%       | \$12.7  | 7.1%       | \$10.2  | 5.9%       | \$9.3   | 5.3%       |
| Agency CMBS    | \$6.0   | 3.3%       | \$3.5   | 2.0%       | \$3.0   | 1.7%       | \$1.6   | 0.9%       |
| Supranational  | \$3.8   | 2.1%       | \$2.5   | 1.4%       | \$2.5   | 1.4%       | \$2.5   | 1.4%       |
| Municipal      | \$8.0   | 4.4%       | \$7.9   | 4.5%       | \$8.7   | 5.0%       | \$7.2   | 4.1%       |
| Negotiable CD  | \$1.6   | 0.9%       | \$1.6   | 0.9%       | \$1.6   | 0.9%       | \$1.9   | 1.1%       |
| Corporate      | \$34.4  | 19.0%      | \$36.3  | 20.5%      | \$33.9  | 19.4%      | \$36.6  | 20.7%      |
| ABS            | \$6.0   | 3.3%       | \$6.1   | 3.4%       | \$6.1   | 3.5%       | \$5.4   | 3.0%       |
| Total          | \$181.6 | 100.0%     | \$177.5 | 100.0%     | \$174.7 | 100.0%     | \$176.7 | 100.0%     |



Market values, excluding accrued interest. Only includes fixed-income securities held within the separately managed account(s) and LGIPs managed by PFMAM. Detail may not add to total due to rounding.

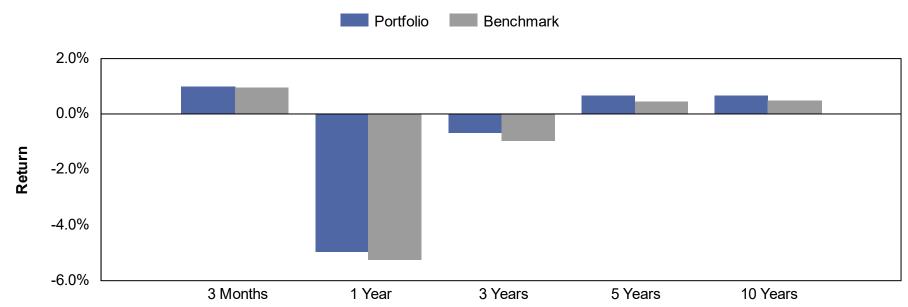
### Portfolio Activity - CITY OF HAYWARD



(\$ millions)

| Sector             | Net Activity  |
|--------------------|---------------|
| U.S. Treasury      | \$2,919,032   |
| Corporate          | \$2,314,814   |
| Negotiable CD      | \$271,758     |
| ABS                | (\$747,329)   |
| Federal Agency     | (\$970,315)   |
| Agency CMBS        | (\$1,400,794) |
| Municipal          | (\$1,586,859) |
| Total Net Activity | \$800,307     |

Based on total proceeds (principal and accrued interest) of buys, sells, maturities, and principal paydowns. Detail may not add to total due to rounding.



### **Portfolio Performance**

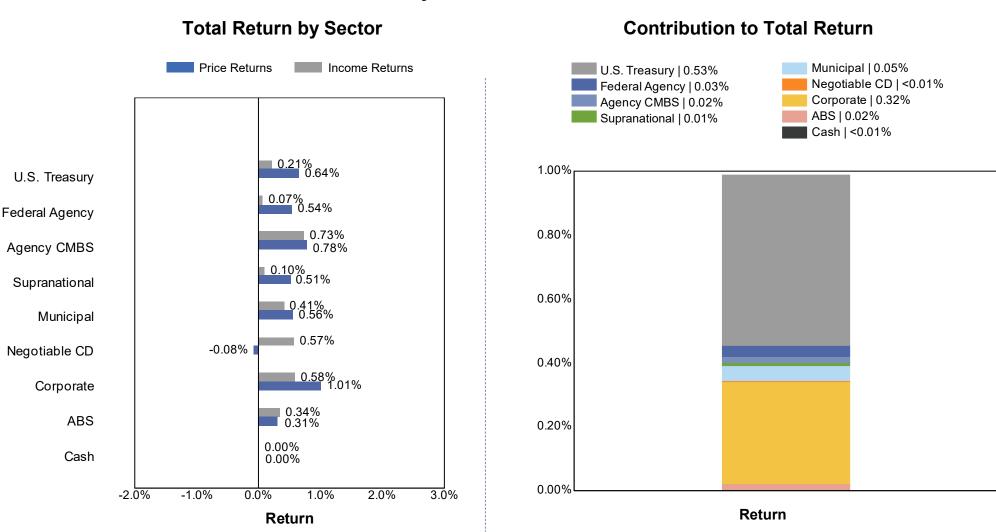
| Market Value Basis Earnings  | 3 Months    | 1 Year         | 3 Years        | 5 Years       | 10 Years <sup>1</sup> |
|------------------------------|-------------|----------------|----------------|---------------|-----------------------|
| Interest Earned <sup>2</sup> | \$526,452   | \$1,769,607    | \$5,551,822    | \$10,421,440  | \$16,172,753          |
| Change in Market Value       | \$1,203,666 | (\$11,020,038) | (\$10,967,417) | (\$9,277,118) | (\$11,603,647)        |
| Total Dollar Return          | \$1,730,118 | (\$9,250,431)  | (\$5,415,595)  | \$1,144,322   | \$4,569,106           |
| Total Return <sup>3</sup>    |             |                |                |               |                       |
| Portfolio                    | 0.99%       | -4.95%         | -0.67%         | 0.66%         | 0.66%                 |
| Benchmark⁴                   | 0.95%       | -5.25%         | -0.96%         | 0.43%         | 0.50%                 |
| Difference                   | 0.04%       | 0.30%          | 0.29%          | 0.22%         | 0.16%                 |

1. The lesser of 10 years or since inception is shown. Since inception returns for periods one year or less are not shown. Performance inception date is September 30, 2012.

2. Interest earned calculated as the ending accrued interest less beginning accrued interest, plus net interest activity.

3. Returns for periods one year or less are presented on a periodic basis. Returns for periods greater than one year are presented on an annualized basis.

4. The portfolio's benchmark is currently the ICE BofAML 1-5 Year U.S. Treasury Index. Prior to 12/31/21 it was the ICE BofAML 1-3 Year U.S. Treasury Index. Source: Bloomberg.



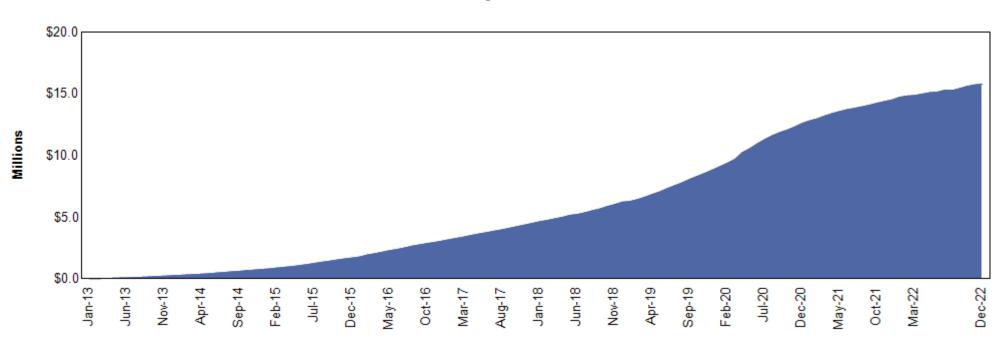
### **Quarterly Sector Performance**

1. Performance on trade-date basis, gross (i.e., before fees), in accordance with the CFA Institute's Global Investment Performance Standards (GIPS).

2. Income returns calculated as interest earned on investments during the period.

3. Price returns calculated as the change in market value of each security for the period.

4. Returns are presented on a periodic basis.



### Accrual Basis Earnings - CITY OF HAYWARD

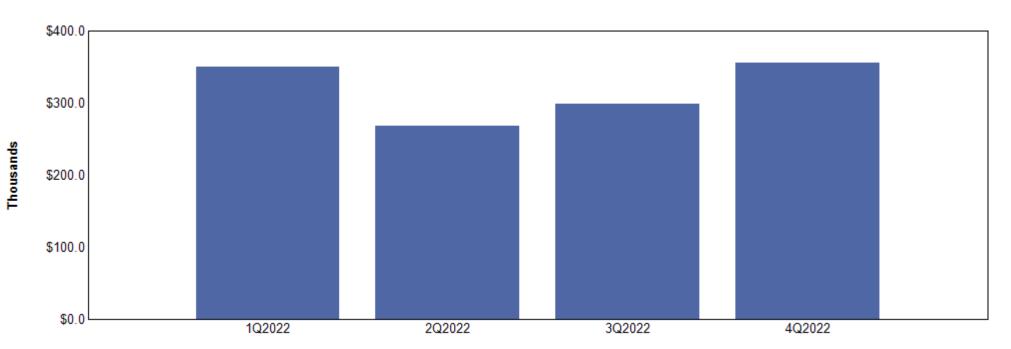
| Accrual Basis Earnings                 | 3 Months    | 1 Year      | 3 Years     | 5 Year       | 10 Year <sup>1</sup> |
|--|-------------|-------------|-------------|--------------|----------------------|
| Interest Earned <sup>2</sup>           | \$526,452   | \$1,769,607 | \$5,551,822 | \$10,421,440 | \$16,172,753         |
| Realized Gains / (Losses) <sup>3</sup> | (\$281,880) | (\$778,038) | \$1,374,837 | \$609,915    | \$856,328            |
| Change in Amortized Cost               | \$111,612   | \$282,127   | \$40,025    | \$259,653    | (\$1,234,826)        |
| Total Earnings                         | \$356,184   | \$1,273,697 | \$6,966,684 | \$11,291,008 | \$15,794,255         |

1. The lesser of 10 years or since inception is shown. Performance inception date is September 30, 2012.

2. Interest earned calculated as the ending accrued interest less beginning accrued interest, plus net interest activity.

3. Realized gains / (losses) are shown on an amortized cost basis.

31



### **Accrual Basis Earnings - CITY OF HAYWARD**

| Accrual Basis Earnings                 | 1Q2022     | 2Q2022      | 3Q2022      | 4Q2022      |
|--|------------|-------------|-------------|-------------|
| Interest Earned <sup>1</sup>           | \$355,733  | \$416,666   | \$470,757   | \$526,452   |
| Realized Gains / (Losses) <sup>2</sup> | (\$44,329) | (\$199,914) | (\$251,914) | (\$281,880) |
| Change in Amortized Cost               | \$38,734   | \$51,795    | \$79,987    | \$111,612   |
| Total Earnings                         | \$350,138  | \$268,546   | \$298,829   | \$356,184   |

1. Interest earned calculated as the ending accrued interest less beginning accrued interest, plus net interest activity.

2. Realized gains / (losses) are shown on an amortized cost basis.

#### Issuer Distribution As of December 31, 2022

| Issuer                                  | Market Value (\$) | % of Portfolio |
|---|-------------------|----------------|
| UNITED STATES TREASURY                  | 112,347,726       | 63.60 %        |
| FREDDIE MAC                             | 8,252,237         | 4.68 %         |
| ROCHE HOLDING AG                        | 2,697,355         | 1.53 %         |
| FANNIE MAE                              | 2,606,683         | 1.48 %         |
| BANK OF AMERICA CO                      | 1,868,912         | 1.06 %         |
| JP MORGAN CHASE & CO                    | 1,845,576         | 1.04 %         |
| COMMONWEALTH OF MASSACHUSETTS           | 1,774,813         | 1.00 %         |
| CAPITAL ONE FINANCIAL CORP              | 1,633,234         | 0.92 %         |
| MORGAN STANLEY                          | 1,397,920         | 0.79 %         |
| BMW FINANCIAL SERVICES NA LLC           | 1,390,377         | 0.79 %         |
| TOYOTA MOTOR CORP                       | 1,336,353         | 0.76 %         |
| INTL BANK OF RECONSTRUCTION AND DEV     | 1,321,390         | 0.75 %         |
| KUBOTA CREDIT OWNER TRUST               | 1,300,996         | 0.74 %         |
| AMERICAN HONDA FINANCE                  | 1,287,811         | 0.73 %         |
| AMERICAN EXPRESS CO                     | 1,192,338         | 0.67 %         |
| INTER-AMERICAN DEVELOPMENT BANK         | 1,183,418         | 0.67 %         |
| FLORIDA STATE BOARD OF ADMIN FIN CORP   | 1,132,524         | 0.64 %         |
| THE BANK OF NEW YORK MELLON CORPORATION | 1,119,496         | 0.63 %         |
| CITIGROUP INC                           | 1,096,908         | 0.62 %         |
| LOS ANGELES UNIFIED SCHOOL DISTRICT     | 1,064,741         | 0.60 %         |
| TRUIST FIN CORP                         | 1,053,001         | 0.60 %         |
| GOLDMAN SACHS GROUP INC                 | 1,039,933         | 0.59 %         |
| ASTRAZENECA PLC                         | 1,028,728         | 0.58 %         |
| DEERE & COMPANY                         | 968,277           | 0.55 %         |
|   |                   |                |

#### For the Quarter Ended December 31, 2022

CITY OF HAYWARD

Portfolio Composition

| Issuer                             | Market Value (\$) | % of Portfolio |
|------------------------------------|-------------------|----------------|
| CREDIT SUISSE GROUP RK             | 965,587           | 0.55 %         |
| CARMAX AUTO OWNER TRUST            | 964,505           | 0.55 %         |
| STATE STREET CORPORATION           | 910,261           | 0.52 %         |
| NORDEA BANK ABP                    | 890,025           | 0.50 %         |
| PACCAR FINANCIAL CORP              | 886,505           | 0.50 %         |
| NORTHERN TRUST                     | 879,318           | 0.50 %         |
| NATIONAL AUSTRALIA BANK LTD        | 862,262           | 0.49 %         |
| PNC FINANCIAL SERVICES GROUP       | 843,440           | 0.48 %         |
| NEW YORK ST URBAN DEVELOPMENT CORP | 836,898           | 0.47 %         |
| CHARLES SCHWAB                     | 819,087           | 0.46 %         |
| COMCAST CORP                       | 774,622           | 0.44 %         |
| IBM CORP                           | 768,327           | 0.43 %         |
| RABOBANK NEDERLAND                 | 700,128           | 0.40 %         |
| UNITEDHEALTH GROUP INC             | 691,201           | 0.39 %         |
| CATERPILLAR INC                    | 680,740           | 0.39 %         |
| NESTLE SA                          | 661,038           | 0.37 %         |
| UNILEVER PLC                       | 644,194           | 0.36 %         |
| STATE OF WISCONSIN                 | 610,606           | 0.35 %         |
| PROCTER & GAMBLE CO                | 589,017           | 0.33 %         |
| BRISTOL-MYERS SQUIBB CO            | 588,969           | 0.33 %         |
| ABBOTT LABORATORIES                | 587,583           | 0.33 %         |
| HOME DEPOT INC                     | 558,874           | 0.32 %         |
| INTEL CORPORATION                  | 528,972           | 0.30 %         |
| UNIVERSITY OF CALIFORNIA           | 491,950           | 0.28 %         |
| CHEVRON CORPORATION                | 450,484           | 0.25 %         |
| ILLINOIS TOOL WORKS INC            | 441,339           | 0.25 %         |
| BERKSHIRE HATHAWAY INC             | 437,687           | 0.25 %         |

#### For the Quarter Ended December 31, 2022

CITY OF HAYWARD

Portfolio Composition

| Issuer                                   | Market Value (\$) | % of Portfolio |
|--|-------------------|----------------|
| HERSHEY COMPANY                          | 433,818           | 0.25 %         |
| JOHNSON & JOHNSON                        | 424,565           | 0.24 %         |
| BROWN-FORMAN CORP                        | 414,159           | 0.23 %         |
| TARGET CORP                              | 412,709           | 0.23 %         |
| AMAZON.COM INC                           | 403,602           | 0.23 %         |
| VERIZON OWNER TRUST                      | 396,818           | 0.22 %         |
| NATIONAL RURAL UTILITIES CO FINANCE CORP | 379,536           | 0.21 %         |
| GM FINANCIAL LEASINGTRUST                | 344,193           | 0.19 %         |
| PALOMAR COMMMUNITY COLLEGE DISTRICT      | 341,065           | 0.19 %         |
| CALIFORNIA STATE UNIVERSITY              | 312,614           | 0.18 %         |
| LOS ANGELES COMMUNITY COLLEGE DISTRICT   | 301,007           | 0.17 %         |
| CALIFORNIA EARTHQUAKE AUTHORITY          | 294,963           | 0.17 %         |
| EXXON MOBIL CORP                         | 286,782           | 0.16 %         |
| MERCK & CO INC                           | 282,861           | 0.16 %         |
| TOYOTA LEASE OWNER TRUST                 | 265,829           | 0.15 %         |
| GM FINANCIAL CONSUMER AUTOMOBILE TRUST   | 201,560           | 0.11 %         |
| HYUNDAI AUTO RECEIVABLES                 | 122,002           | 0.07 %         |
| MERCEDES-BENZ AUTO LEASE TRUST           | 30,433            | 0.02 %         |
| HARLEY-DAVIDSON MOTORCYCLE TRUST         | 10,178            | 0.01 %         |
| Grand Total                              | 176,663,058       | 100.00 %       |

## Managed Account Detail of Securities Held

| Security Type/Description<br>Dated Date/Coupon/Maturity   | CUSIP     | Par          | S&P<br>Rating | Moody's<br>Rating | Trade<br>Date | Settle<br>Date | Original<br>Cost | YTM<br>at Cost | Accrued<br>Interest | Amortized<br>Cost | Market<br>Value |
|---|-----------|--------------|---------------|-------------------|---------------|----------------|------------------|----------------|---------------------|-------------------|-----------------|
| U.S. Treasury   |           |              |               |                   |               |                |                  |                |                     |                   |                 |
| US TREASURY N/B NOTES<br>DTD 10/31/2021 0.375% 10/31/2023 | 91282CDD0 | 2,150,000.00 | AA+           | Aaa               | 11/1/2021     | 11/3/2021      | 2,143,785.16     | 0.52           | 1,380.87            | 2,147,409.77      | 2,072,734.38    |
| US TREASURY NOTES<br>DTD 12/15/2020 0.125% 12/15/2023     | 91282CBA8 | 3,250,000.00 | AA+           | Aaa               | 1/6/2021      | 1/7/2021       | 3,242,255.86     | 0.21           | 189.73              | 3,247,486.04      | 3,112,890.63    |
| US TREASURY NOTES<br>DTD 12/15/2020 0.125% 12/15/2023     | 91282CBA8 | 2,260,000.00 | AA+           | Aaa               | 4/29/2021     | 4/30/2021      | 2,251,171.88     | 0.27           | 131.94              | 2,256,796.47      | 2,164,656.25    |
| US TREASURY NOTES<br>DTD 01/15/2021 0.125% 01/15/2024     | 91282CBE0 | 2,450,000.00 | AA+           | Aaa               | 2/2/2021      | 2/3/2021       | 2,446,076.17     | 0.18           | 1,414.74            | 2,448,617.91      | 2,335,921.88    |
| US TREASURY NOTES<br>DTD 02/15/2021 0.125% 02/15/2024     | 91282CBM2 | 4,500,000.00 | AA+           | Aaa               | 3/1/2021      | 3/3/2021       | 4,480,488.28     | 0.27           | 2,124.66            | 4,492,585.91      | 4,275,000.00    |
| US TREASURY NOTES<br>DTD 05/01/2017 2.000% 04/30/2024     | 912828X70 | 400,000.00   | AA+           | Aaa               | 5/21/2021     | 5/25/2021      | 419,656.25       | 0.31           | 1,370.17            | 408,901.29        | 385,937.52      |
| US TREASURY NOTES<br>DTD 05/01/2017 2.000% 04/30/2024     | 912828X70 | 2,300,000.00 | AA+           | Aaa               | 4/1/2021      | 4/5/2021       | 2,414,191.41     | 0.37           | 7,878.45            | 2,349,404.85      | 2,219,140.74    |
| US TREASURY N/B NOTES<br>DTD 06/15/2021 0.250% 06/15/2024 | 91282CCG4 | 3,400,000.00 | AA+           | Aaa               | 7/1/2021      | 7/7/2021       | 3,377,953.13     | 0.47           | 396.98              | 3,389,099.73      | 3,191,218.92    |
| US TREASURY N/B NOTES<br>DTD 06/30/2022 3.000% 06/30/2024 | 91282CEX5 | 1,250,000.00 | AA+           | Aaa               | 8/4/2022      | 8/8/2022       | 1,248,095.70     | 3.08           | 103.59              | 1,248,497.47      | 1,219,921.88    |
| US TREASURY N/B NOTES<br>DTD 07/15/2021 0.375% 07/15/2024 | 91282CCL3 | 1,700,000.00 | AA+           | Aaa               | 8/9/2021      | 8/10/2021      | 1,698,207.03     | 0.41           | 2,944.97            | 1,699,059.95      | 1,592,156.25    |
| US TREASURY N/B NOTES<br>DTD 07/15/2021 0.375% 07/15/2024 | 91282CCL3 | 760,000.00   | AA+           | Aaa               | 8/5/2021      | 8/9/2021       | 759,910.94       | 0.38           | 1,316.58            | 759,953.35        | 711,787.50      |
| US TREASURY N/B NOTES<br>DTD 07/15/2021 0.375% 07/15/2024 | 91282CCL3 | 750,000.00   | AA+           | Aaa               | 8/4/2021      | 8/6/2021       | 750,878.91       | 0.33           | 1,299.25            | 750,459.10        | 702,421.88      |
| US TREASURY N/B NOTES<br>DTD 07/31/2022 3.000% 07/31/2024 | 91282CFA4 | 1,050,000.00 | AA+           | Aaa               | 8/18/2022     | 8/22/2022      | 1,045,406.25     | 3.23           | 13,182.07           | 1,046,261.50      | 1,023,914.01    |
| US TREASURY N/B NOTES<br>DTD 08/15/2021 0.375% 08/15/2024 | 91282CCT6 | 3,275,000.00 | AA+           | Aaa               | 9/1/2021      | 9/3/2021       | 3,271,417.97     | 0.41           | 4,638.84            | 3,273,031.05      | 3,059,566.57    |
| US TREASURY N/B NOTES<br>DTD 09/15/2021 0.375% 09/15/2024 | 91282CCX7 | 3,000,000.00 | AA+           | Aaa               | 10/1/2021     | 10/6/2021      | 2,987,812.50     | 0.51           | 3,356.35            | 2,992,936.92      | 2,795,156.40    |

| Security Type/Description<br>Dated Date/Coupon/Maturity   | CUSIP     | Par           | S&P<br>Rating | Moody's<br>Rating | Trade<br>Date | Settle<br>Date | Original<br>Cost | YTM<br>at Cost | Accrued<br>Interest | Amortized<br>Cost | Market<br>Value |
|---|-----------|---------------|---------------|-------------------|---------------|----------------|------------------|----------------|---------------------|-------------------|-----------------|
| U.S. Treasury   |           |               |               |                   |               |                |                  |                |                     |                   |                 |
| US TREASURY NOTES<br>DTD 10/31/2019 1.500% 10/31/2024     | 912828YM6 | 2,000,000.00  | AA+           | Aaa               | 5/4/2021      | 5/6/2021       | 2,073,046.88     | 0.44           | 5,138.12            | 2,038,358.21      | 1,894,375.00    |
| US TREASURY N/B NOTES<br>DTD 11/15/2021 0.750% 11/15/2024 | 91282CDH1 | 9,550,000.00  | AA+           | Aaa               | 11/12/2021    | 11/15/2021     | 9,524,632.81     | 0.84           | 9,299.38            | 9,534,168.65      | 8,914,328.13    |
| US TREASURY NOTES<br>DTD 11/30/2019 1.500% 11/30/2024     | 912828YV6 | 425,000.00    | AA+           | Aaa               | 6/15/2021     | 6/17/2021      | 440,456.05       | 0.44           | 560.44              | 433,560.84        | 402,089.87      |
| US TREASURY NOTES<br>DTD 11/30/2019 1.500% 11/30/2024     | 912828YV6 | 4,000,000.00  | AA+           | Aaa               | 6/2/2021      | 6/7/2021       | 4,148,437.50     | 0.42           | 5,274.72            | 4,081,570.61      | 3,784,375.20    |
| US TREASURY NOTES<br>DTD 05/31/2020 0.250% 05/31/2025     | 912828ZT0 | 10,000,000.00 | AA+           | Aaa               | 11/12/2021    | 11/15/2021     | 9,744,140.63     | 0.99           | 2,197.80            | 9,825,667.36      | 9,071,875.00    |
| US TREASURY N/B NOTES<br>DTD 07/15/2022 3.000% 07/15/2025 | 91282CEY3 | 450,000.00    | AA+           | Aaa               | 8/18/2022     | 8/22/2022      | 446,800.78       | 3.26           | 6,236.41            | 447,199.93        | 435,796.88      |
| US TREASURY NOTES<br>DTD 07/31/2020 0.250% 07/31/2025     | 91282CAB7 | 5,850,000.00  | AA+           | Aaa               | 1/3/2022      | 1/5/2022       | 5,661,246.09     | 1.18           | 6,120.24            | 5,713,540.92      | 5,277,796.88    |
| US TREASURY NOTES<br>DTD 10/31/2020 0.250% 10/31/2025     | 91282CAT8 | 10,000,000.00 | AA+           | Aaa               | 11/12/2021    | 11/15/2021     | 9,680,468.75     | 1.08           | 4,281.77            | 9,771,510.85      | 8,940,625.00    |
| US TREASURY NOTES<br>DTD 01/31/2021 0.375% 01/31/2026     | 91282CBH3 | 600,000.00    | AA+           | Aaa               | 12/27/2021    | 12/27/2021     | 580,453.13       | 1.19           | 941.58              | 585,287.58        | 533,625.00      |
| US TREASURY NOTES<br>DTD 01/31/2021 0.375% 01/31/2026     | 91282CBH3 | 10,000,000.00 | AA+           | Aaa               | 11/12/2021    | 11/15/2021     | 9,690,234.38     | 1.13           | 15,692.93           | 9,773,214.51      | 8,893,750.00    |
| US TREASURY N/B NOTES<br>DTD 06/30/2021 0.875% 06/30/2026 | 91282CCJ8 | 10,000,000.00 | AA+           | Aaa               | 11/24/2021    | 11/29/2021     | 9,799,609.38     | 1.33           | 241.71              | 9,847,253.03      | 8,937,500.00    |
| US TREASURY N/B NOTES<br>DTD 07/31/2021 0.625% 07/31/2026 | 91282CCP4 | 2,450,000.00  | AA+           | Aaa               | 1/13/2022     | 1/18/2022      | 2,358,316.41     | 1.48           | 6,407.95            | 2,377,594.89      | 2,164,038.94    |
| US TREASURY N/B NOTES<br>DTD 07/31/2021 0.625% 07/31/2026 | 91282CCP4 | 2,500,000.00  | AA+           | Aaa               | 6/9/2022      | 6/15/2022      | 2,262,988.28     | 3.09           | 6,538.72            | 2,294,443.05      | 2,208,203.00    |
| US TREASURY N/B NOTES<br>DTD 10/31/2021 1.125% 10/31/2026 | 91282CDG3 | 5,000,000.00  | AA+           | Aaa               | 11/12/2021    | 11/15/2021     | 4,977,929.69     | 1.22           | 9,633.98            | 4,982,950.66      | 4,471,094.00    |
| US TREASURY NOTES<br>DTD 11/15/2016 2.000% 11/15/2026     | 912828U24 | 1,350,000.00  | AA+           | Aaa               | 10/6/2022     | 10/11/2022     | 1,241,103.52     | 4.16           | 3,505.52            | 1,247,072.44      | 1,247,695.38    |
| US TREASURY N/B NOTES<br>DTD 12/31/2021 1.250% 12/31/2026 | 91282CDQ1 | 600,000.00    | AA+           | Aaa               | 2/11/2022     | 2/15/2022      | 581,765.63       | 1.91           | 20.72               | 585,043.72        | 537,093.72      |
| US TREASURY N/B NOTES<br>DTD 12/31/2021 1.250% 12/31/2026 | 91282CDQ1 | 700,000.00    | AA+           | Aaa               | 2/10/2022     | 2/14/2022      | 677,250.00       | 1.95           | 24.17               | 681,350.36        | 626,609.34      |

| Security Type/Description Dated Date/Coupon/Maturity                       | CUSIP     | Par            | S&P<br>Rating | Moody's<br>Rating | Trade<br>Date | Settle<br>Date | Original<br>Cost | YTM<br>at Cost | Accrued<br>Interest | Amortized<br>Cost | Market<br>Value |
|--|-----------|----------------|---------------|-------------------|---------------|----------------|------------------|----------------|---------------------|-------------------|-----------------|
| U.S. Treasury  |           |                |               |                   |               |                |                  |                |                     |                   |                 |
| US TREASURY NOTES<br>DTD 02/15/2017 2.250% 02/15/2027                      | 912828V98 | 4,350,000.00   | AA+           | Aaa               | 8/3/2022      | 8/4/2022       | 4,222,048.83     | 2.95           | 36,969.09           | 4,233,638.61      | 4,045,500.00    |
| US TREASURY NOTES<br>DTD 02/15/2017 2.250% 02/15/2027                      | 912828V98 | 1,850,000.00   | AA+           | Aaa               | 6/2/2022      | 6/3/2022       | 1,793,416.02     | 2.95           | 15,722.49           | 1,800,398.44      | 1,720,500.00    |
| US TREASURY N/B NOTES<br>DTD 04/30/2022 2.750% 04/30/2027                  | 91282CEN7 | 950,000.00     | AA+           | Aaa               | 5/2/2022      | 5/4/2022       | 939,720.70       | 2.99           | 4,474.45            | 941,086.01        | 899,976.61      |
| US TREASURY N/B NOTES<br>DTD 10/31/2022 4.125% 10/31/2027                  | 91282CFU0 | 3,300,000.00   | AA+           | Aaa               | 12/20/2022    | 12/21/2022     | 3,342,281.25     | 3.83           | 23,314.23           | 3,342,019.23      | 3,311,343.75    |
| US TREASURY N/B NOTES<br>DTD 10/31/2022 4.125% 10/31/2027                  | 91282CFU0 | 1,100,000.00   | AA+           | Aaa               | 11/2/2022     | 11/3/2022      | 1,093,855.47     | 4.25           | 7,771.41            | 1,094,054.33      | 1,103,781.25    |
| US TREASURY N/B NOTES<br>DTD 11/30/2022 3.875% 11/30/2027                  | 91282CFZ9 | 1,050,000.00   | AA+           | Aaa               | 12/6/2022     | 12/8/2022      | 1,054,511.72     | 3.78           | 3,576.92            | 1,054,452.16      | 1,044,093.75    |
| US TREASURY N/B NOTES<br>DTD 11/30/2022 3.875% 11/30/2027                  | 91282CFZ9 | 1,025,000.00   | AA+           | Aaa               | 12/19/2022    | 12/19/2022     | 1,032,287.11     | 3.72           | 3,491.76            | 1,032,234.68      | 1,019,234.38    |
| Security Type Sub-Total  |           | 121,595,000.00 |               |                   |               |                | 119,904,308.45   | 1.28           | 219,165.70          | 120,228,172.38    | 112,347,725.89  |
| Supranational  |           |                |               |                   |               |                |                  |                |                     |                   |                 |
| INTL BK RECON & DEVELOP NOTES<br>DTD 11/24/2020 0.250% 11/24/2023          | 459058JM6 | 1,375,000.00   | AAA           | Aaa               | 11/17/2020    | 11/24/2020     | 1,372,043.75     | 0.32           | 353.30              | 1,374,117.17      | 1,321,390.13    |
| INTER-AMERICAN DEVEL BK NOTES<br>DTD 09/23/2021 0.500% 09/23/2024          | 4581X0DZ8 | 1,270,000.00   | AAA           | Aaa               | 9/15/2021     | 9/23/2021      | 1,269,060.20     | 0.52           | 1,728.61            | 1,269,458.93      | 1,183,417.75    |
| Security Type Sub-Total  |           | 2,645,000.00   |               |                   |               |                | 2,641,103.95     | 0.42           | 2,081.91            | 2,643,576.10      | 2,504,807.88    |
| Negotiable CD  |           |                |               |                   |               |                |                  |                |                     |                   |                 |
| CREDIT SUISSE NEW YORK CERT<br>DEPOS<br>DTD 03/23/2021 0.590% 03/17/2023   | 22552G3C2 | 975,000.00     | A-2           | P-2               | 3/19/2021     | 3/23/2021      | 975,000.00       | 0.59           | 4,633.96            | 975,000.00        | 965,587.35      |
| NORDEA BANK ABP NEW YORK CERT<br>DEPOS<br>DTD 11/03/2022 5.530% 11/03/2025 | 65558UYF3 | 900,000.00     | AA-           | Aa3               | 11/2/2022     | 11/3/2022      | 900,000.00       | 5.53           | 8,018.50            | 900,000.00        | 890,025.30      |
| Security Type Sub-Total  |           | 1,875,000.00   |               |                   |               |                | 1,875,000.00     | 2.96           | 12,652.46           | 1,875,000.00      | 1,855,612.65    |

| Security Type/Description Dated Date/Coupon/Maturity                            | CUSIP     | Par          | S&P<br>Rating | Moody's<br>Rating | Trade<br>Date | Settle<br>Date | Original<br>Cost | YTM<br>at Cost | Accrued<br>Interest | Amortized<br>Cost | Market<br>Value |
|---|-----------|--------------|---------------|-------------------|---------------|----------------|------------------|----------------|---------------------|-------------------|-----------------|
| Municipal   |           |              |               |                   |               |                |                  |                |                     |                   |                 |
| UNIV OF CAL TXBL REV BONDS<br>DTD 07/16/2020 0.628% 05/15/2023                  | 91412HFK4 | 500,000.00   | AA            | Aa2               | 7/10/2020     | 7/16/2020      | 500,000.00       | 0.63           | 401.22              | 500,000.00        | 491,950.00      |
| CA ST EARTHQUAKE AUTH TXBL REV<br>BONDS<br>DTD 11/24/2020 1.477% 07/01/2023     | 13017HAK2 | 300,000.00   | NR            | NR                | 11/19/2020    | 11/24/2020     | 301,599.00       | 1.27           | 2,215.50            | 300,304.97        | 294,963.00      |
| WI DEPT OF TRANS TXBL REV BONDS<br>DTD 07/30/2020 0.420% 07/01/2023             | 977123X52 | 625,000.00   | AAA           | NR                | 7/10/2020     | 7/30/2020      | 625,000.00       | 0.42           | 1,312.50            | 625,000.00        | 610,606.25      |
| LOS ANGELES CCD, CA TXBL GO<br>BONDS<br>DTD 11/10/2020 0.444% 08/01/2023        | 54438CYH9 | 310,000.00   | AA+           | Aaa               | 10/30/2020    | 11/10/2020     | 310,000.00       | 0.44           | 573.50              | 310,000.00        | 301,006.90      |
| PALOMAR COMM COLL DIST, CA TXBL<br>GO BONDS<br>DTD 11/03/2020 0.580% 08/01/2023 | 697511FA6 | 350,000.00   | AA            | Aa2               | 10/16/2020    | 11/3/2020      | 350,000.00       | 0.58           | 845.83              | 350,000.00        | 341,064.50      |
| CA ST UNIV TXBL REV BONDS<br>DTD 09/17/2020 0.475% 11/01/2023                   | 13077DMJ8 | 325,000.00   | AA-           | Aa2               | 8/27/2020     | 9/17/2020      | 325,000.00       | 0.48           | 257.29              | 325,000.00        | 312,614.25      |
| NY ST URBAN DEV CORP TXBL REV<br>BONDS<br>DTD 12/23/2020 0.620% 03/15/2024      | 650036DS2 | 880,000.00   | AA+           | NR                | 12/16/2020    | 12/23/2020     | 880,000.00       | 0.62           | 1,606.49            | 880,000.00        | 836,897.60      |
| FL ST BOARD OF ADMIN TXBL REV<br>BONDS<br>DTD 09/16/2020 1.258% 07/01/2025      | 341271AD6 | 295,000.00   | AA            | Aa3               | 9/3/2020      | 9/16/2020      | 295,000.00       | 1.26           | 1,855.55            | 295,000.00        | 269,624.10      |
| LOS ANGELES USD, CA TXBL GO<br>BONDS<br>DTD 11/10/2021 1.245% 07/01/2025        | 544647FB1 | 1,160,000.00 | NR            | Aa3               | 10/28/2021    | 11/10/2021     | 1,160,000.00     | 1.25           | 7,221.00            | 1,160,000.00      | 1,064,740.80    |
| MASSACHUSETTS CMNWLTH<br>MUNICIPAL BONDS<br>DTD 08/30/2022 3.670% 07/15/2025    | 576004GZ2 | 1,825,000.00 | NR            | Aa1               | 8/17/2022     | 8/30/2022      | 1,825,000.00     | 3.67           | 22,511.88           | 1,825,000.00      | 1,774,812.50    |
| FLORIDA ST BRD OF ADM MUNICIPAL<br>BONDS<br>DTD 09/16/2020 1.705% 07/01/2027    | 341271AE4 | 1,000,000.00 | AA            | Aa3               | 11/8/2022     | 11/10/2022     | 842,390.00       | 5.61           | 8,525.00            | 847,228.09        | 862,900.00      |
| Security Type Sub-Total   |           | 7,570,000.00 |               |                   |               |                | 7,413,989.00     | 2.09           | 47,325.76           | 7,417,533.06      | 7,161,179.90    |

| Security Type/Description<br>Dated Date/Coupon/Maturity                        | CUSIP     | Par          | S&P<br>Rating | Moody's<br>Rating | Trade<br>Date | Settle<br>Date | Original<br>Cost | YTM<br>at Cost | Accrued<br>Interest | Amortized<br>Cost | Market<br>Value |
|--|-----------|--------------|---------------|-------------------|---------------|----------------|------------------|----------------|---------------------|-------------------|-----------------|
| Federal Agency   |           |              |               |                   |               |                |                  |                |                     |                   |                 |
| FANNIE MAE NOTES (CALLABLE)<br>DTD 08/10/2020 0.300% 08/10/2023                | 3135G05R0 | 1,950,000.00 | AA+           | Aaa               | 8/11/2020     | 8/12/2020      | 1,946,334.00     | 0.36           | 2,291.25            | 1,949,258.75      | 1,897,004.85    |
| FREDDIE MAC NOTES<br>DTD 08/21/2020 0.250% 08/24/2023                          | 3137EAEV7 | 2,325,000.00 | AA+           | Aaa               | 8/19/2020     | 8/21/2020      | 2,322,628.50     | 0.28           | 2,050.52            | 2,324,492.44      | 2,257,763.33    |
| FREDDIE MAC NOTES<br>DTD 09/04/2020 0.250% 09/08/2023                          | 3137EAEW5 | 1,590,000.00 | AA+           | Aaa               | 9/2/2020      | 9/4/2020       | 1,589,475.30     | 0.26           | 1,247.71            | 1,589,880.64      | 1,541,174.28    |
| FREDDIE MAC NOTES<br>DTD 09/04/2020 0.250% 09/08/2023                          | 3137EAEW5 | 900,000.00   | AA+           | Aaa               | 10/7/2020     | 10/8/2020      | 899,712.00       | 0.26           | 706.25              | 899,932.39        | 872,362.80      |
| FREDDIE MAC NOTES<br>DTD 09/04/2020 0.250% 09/08/2023                          | 3137EAEW5 | 710,000.00   | AA+           | Aaa               | 9/2/2020      | 9/4/2020       | 710,129.66       | 0.24           | 557.15              | 710,029.49        | 688,197.32      |
| FREDDIE MAC NOTES<br>DTD 12/04/2020 0.250% 12/04/2023                          | 3137EAFA2 | 2,130,000.00 | AA+           | Aaa               | 12/2/2020     | 12/4/2020      | 2,127,891.30     | 0.28           | 399.38              | 2,129,351.02      | 2,041,230.12    |
| Security Type Sub-Total  |           | 9,605,000.00 |               |                   |               |                | 9,596,170.76     | 0.29           | 7,252.26            | 9,602,944.73      | 9,297,732.70    |
| Corporate  |           |              |               |                   |               |                |                  |                |                     |                   |                 |
| GOLDMAN SACHS CORP NOTES<br>DTD 03/03/2014 4.000% 03/03/2024                   | 38141GVM3 | 325,000.00   | BBB+          | A2                | 1/21/2021     | 1/25/2021      | 358,228.00       | 0.67           | 4,261.11            | 337,522.82        | 320,896.55      |
| CHARLES SCHWAB CORP NOTES<br>(CALLABLE)<br>DTD 03/18/2021 0.750% 03/18/2024    | 808513BN4 | 405,000.00   | A             | A2                | 3/16/2021     | 3/18/2021      | 404,797.50       | 0.77           | 869.06              | 404,918.33        | 385,481.43      |
| COMCAST CORP (CALLABLE)<br>CORPORATE NOTES<br>DTD 10/05/2018 3.700% 04/15/2024 | 20030NCR0 | 150,000.00   | A-            | A3                | 5/7/2020      | 5/11/2020      | 164,338.50       | 1.20           | 1,171.67            | 154,483.33        | 147,680.55      |
| ASTRAZENECA FINANCE LLC<br>(CALLABLE) CORP<br>DTD 05/28/2021 0.700% 05/28/2024 | 04636NAC7 | 665,000.00   | A             | A3                | 5/25/2021     | 5/28/2021      | 664,940.15       | 0.70           | 426.71              | 664,971.99        | 627,745.37      |
| JOHN DEERE CAPITAL CORP<br>CORPORATE NOTES<br>DTD 06/10/2021 0.450% 06/07/2024 | 24422EVQ9 | 170,000.00   | A             | A2                | 6/7/2021      | 6/10/2021      | 169,787.50       | 0.49           | 51.00               | 169,898.32        | 159,803.57      |
| BANK OF AMERICA (CALLABLE)<br>CORP NOTES<br>DTD 07/23/2018 3.864% 07/23/2024   | 06051GHL6 | 300,000.00   | A-            | A2                | 8/21/2020     | 8/25/2020      | 327,150.00       | 1.47           | 5,087.60            | 305,276.39        | 296,696.70      |

| Security Type/Description Dated Date/Coupon/Maturity                            | CUSIP     | Par        | S&P<br>Rating | Moody's<br>Rating | Trade<br>Date | Settle<br>Date | Original<br>Cost | YTM<br>at Cost | Accrued<br>Interest | Amortized<br>Cost | Market<br>Value |
|---|-----------|------------|---------------|-------------------|---------------|----------------|------------------|----------------|---------------------|-------------------|-----------------|
| Corporate   |           |            |               |                   |               |                |                  |                |                     |                   |                 |
| BANK OF AMERICA (CALLABLE)<br>CORP NOTES<br>DTD 07/23/2018 3.864% 07/23/2024    | 06051GHL6 | 150,000.00 | A-            | A2                | 9/28/2020     | 10/1/2020      | 162,622.50       | 1.58           | 2,543.80            | 152,542.65        | 148,348.35      |
| BRISTOL MYERS SQUIBB CO CORP<br>NOTES (CALL<br>DTD 01/26/2020 2.900% 07/26/2024 | 110122CM8 | 144,000.00 | A+            | A2                | 10/5/2020     | 10/7/2020      | 155,907.36       | 0.69           | 1,798.00            | 148,752.42        | 140,090.26      |
| AMERICAN EXPRESS CO CORP<br>NOTES (CALLABLE<br>DTD 07/30/2019 2.500% 07/30/2024 | 025816CG2 | 400,000.00 | BBB+          | A2                | 11/19/2021    | 11/23/2021     | 414,320.00       | 1.14           | 4,194.44            | 408,230.23        | 385,513.60      |
| AMERICAN HONDA FINANCE<br>CORPORATE NOTES<br>DTD 09/09/2021 0.750% 08/09/2024   | 02665WDY4 | 200,000.00 | A-            | A3                | 9/7/2021      | 9/9/2021       | 199,868.00       | 0.77           | 591.67              | 199,927.37        | 187,204.40      |
| BMW US CAPITAL LLC CORPORATE<br>NOTES<br>DTD 08/12/2021 0.750% 08/12/2024       | 05565EBU8 | 265,000.00 | A             | A2                | 8/9/2021      | 8/12/2021      | 264,976.15       | 0.75           | 767.40              | 264,987.18        | 247,660.79      |
| UNILEVER CAPITAL CORP<br>(CALLABLE) CORPORA<br>DTD 08/12/2021 0.626% 08/12/2024 | 904764BN6 | 225,000.00 | A+            | A1                | 8/9/2021      | 8/12/2021      | 225,000.00       | 0.63           | 543.84              | 225,000.00        | 211,135.50      |
| NESTLE HOLDINGS INC CORP NOTES<br>(CALLABLE<br>DTD 09/14/2021 0.606% 09/14/2024 | 641062AU8 | 710,000.00 | AA-           | Aa3               | 9/7/2021      | 9/14/2021      | 710,000.00       | 0.61           | 1,278.83            | 710,000.00        | 661,038.40      |
| JPMORGAN CHASE & CO<br>CORPORATE NOTES (CAL<br>DTD 09/16/2020 0.653% 09/16/2024 | 46647PBS4 | 485,000.00 | A-            | A1                | 9/9/2020      | 9/16/2020      | 485,000.00       | 0.65           | 923.73              | 485,000.00        | 466,027.29      |
| JPMORGAN CHASE & CO<br>CORPORATE NOTES (CAL<br>DTD 09/16/2020 0.653% 09/16/2024 | 46647PBS4 | 125,000.00 | A-            | A1                | 9/28/2020     | 9/30/2020      | 124,967.50       | 0.66           | 238.07              | 124,985.98        | 120,110.12      |
| GOLDMAN SACHS GROUP INC CORP<br>NOTES (CALL<br>DTD 10/21/2021 0.925% 10/21/2024 | 38141GYL2 | 325,000.00 | BBB+          | A2                | 10/18/2021    | 10/21/2021     | 325,000.00       | 0.93           | 584.55              | 325,000.00        | 311,954.50      |
| BANK OF AMERICA CORP<br>(CALLABLE) CORPORAT<br>DTD 10/21/2020 0.810% 10/24/2024 | 06051GJH3 | 625,000.00 | A-            | A2                | 10/16/2020    | 10/21/2020     | 625,000.00       | 0.81           | 942.19              | 625,000.00        | 599,436.25      |
| COOPERATIEVE RABOBANK UA<br>CORPORATE NOTES<br>DTD 01/12/2022 1.375% 01/10/2025 | 21688AAS1 | 750,000.00 | A+            | Aa2               | 1/19/2022     | 1/24/2022      | 744,127.50       | 1.65           | 4,898.44            | 745,983.69        | 700,128.00      |

| Security Type/Description Dated Date/Coupon/Maturity                            | CUSIP     | Par          | S&P<br>Rating | Moody's<br>Rating | Trade<br>Date | Settle<br>Date | Original<br>Cost | YTM<br>at Cost | Accrued<br>Interest | Amortized<br>Cost | Market<br>Value |
|---|-----------|--------------|---------------|-------------------|---------------|----------------|------------------|----------------|---------------------|-------------------|-----------------|
| Corporate   |           |              |               |                   |               |                |                  |                |                     |                   |                 |
| AMERICAN HONDA FINANCE<br>CORPORATE NOTES<br>DTD 01/13/2022 1.500% 01/13/2025   | 02665WEA5 | 750,000.00   | A-            | A3                | 1/11/2022     | 1/13/2022      | 749,407.50       | 1.53           | 5,250.00            | 749,598.33        | 702,474.00      |
| NATIONAL RURAL UTIL COOP<br>CORPORATE NOTES<br>DTD 02/07/2022 1.875% 02/07/2025 | 63743HFC1 | 405,000.00   | A-            | A2                | 1/31/2022     | 2/7/2022       | 404,987.85       | 1.88           | 3,037.50            | 404,991.49        | 379,535.63      |
| MERCK & CO INC CORP NOTES<br>DTD 02/10/2015 2.750% 02/10/2025                   | 58933YAR6 | 295,000.00   | A+            | A1                | 3/8/2021      | 3/10/2021      | 314,234.00       | 1.05           | 3,177.40            | 304,738.92        | 282,861.05      |
| TOYOTA MOTOR CREDIT CORP CORP<br>NOTES<br>DTD 02/13/2020 1.800% 02/13/2025      | 89236TGT6 | 450,000.00   | A+            | A1                | 9/23/2021     | 9/27/2021      | 462,469.50       | 0.96           | 3,105.00            | 457,814.89        | 423,819.00      |
| JPMORGAN CHASE & CO CORP<br>NOTES (CALLABLE<br>DTD 02/16/2021 0.563% 02/16/2025 | 46647PBY1 | 265,000.00   | A-            | A1                | 2/9/2021      | 2/16/2021      | 265,000.00       | 0.56           | 559.48              | 265,000.00        | 249,794.04      |
| EXXON MOBIL CORP CORPORATE NT<br>(CALLABLE)<br>DTD 03/06/2015 2.709% 03/06/2025 | 30231GAF9 | 300,000.00   | AA-           | Aa2               | 3/26/2021     | 3/30/2021      | 318,576.00       | 1.10           | 2,596.13            | 309,722.41        | 286,781.70      |
| ROCHE HOLDINGS INC (CALLABLE)<br>CORPORATE<br>DTD 03/10/2022 2.132% 03/10/2025  | 771196BT8 | 2,390,000.00 | AA            | Aa2               | 3/3/2022      | 3/10/2022      | 2,390,000.00     | 2.13           | 15,711.06           | 2,390,000.00      | 2,264,689.91    |
| BMW US CAPITAL LLC CORP NOTES<br>DTD 04/01/2022 3.250% 04/01/2025               | 05565EBZ7 | 315,000.00   | А             | A2                | 3/28/2022     | 4/1/2022       | 314,703.90       | 3.28           | 2,559.38            | 314,778.20        | 303,892.47      |
| PACCAR FINANCIAL CORP<br>CORPORATE NOTES<br>DTD 04/07/2022 2.850% 04/07/2025    | 69371RR73 | 925,000.00   | A+            | A1                | 3/31/2022     | 4/7/2022       | 924,759.50       | 2.86           | 6,151.25            | 924,818.53        | 886,505.20      |
| HOME DEPOT INC (CALLABLE)<br>CORPORATE NOTE<br>DTD 03/28/2022 2.700% 04/15/2025 | 437076CM2 | 145,000.00   | A             | A2                | 3/24/2022     | 3/28/2022      | 144,746.25       | 2.76           | 826.50              | 144,809.80        | 138,731.07      |
| BROWN-FORMAN CORP NOTES<br>(CALLABLE)<br>DTD 03/26/2018 3.500% 04/15/2025       | 115637AS9 | 425,000.00   | A-            | A1                | 3/2/2022      | 3/4/2022       | 442,760.75       | 2.11           | 3,140.28            | 437,773.25        | 414,159.10      |
| BANK OF NY MELLON (CALLABLE)<br>CORP NOTES<br>DTD 04/24/2020 1.600% 04/24/2025  | 06406RAN7 | 325,000.00   | A             | A1                | 3/4/2021      | 3/8/2021       | 334,317.75       | 0.89           | 967.78              | 330,128.86        | 301,979.60      |

| Security Type/Description Dated Date/Coupon/Maturity                            | CUSIP     | Par        | S&P<br>Rating | Moody's<br>Rating | Trade<br>Date | Settle<br>Date | Original<br>Cost | YTM<br>at Cost | Accrued<br>Interest | Amortized<br>Cost | Market<br>Value |
|---|-----------|------------|---------------|-------------------|---------------|----------------|------------------|----------------|---------------------|-------------------|-----------------|
| Corporate   |           |            |               |                   |               |                |                  |                |                     |                   |                 |
| CITIGROUP INC (CALLABLE)<br>CORPORATE NOTES<br>DTD 05/04/2021 0.981% 05/01/2025 | 172967MX6 | 325,000.00 | BBB+          | A3                | 4/28/2021     | 5/4/2021       | 325,851.50       | 0.91           | 531.38              | 325,378.62        | 303,987.78      |
| CATERPILLAR FINL SERVICE<br>CORPORATE NOTES<br>DTD 05/13/2022 3.400% 05/13/2025 | 14913R2V8 | 525,000.00 | A             | A2                | 5/10/2022     | 5/13/2022      | 524,333.25       | 3.44           | 2,380.00            | 524,475.00        | 510,555.15      |
| CATERPILLAR FINL SERVICE<br>CORPORATE NOTES<br>DTD 05/13/2022 3.400% 05/13/2025 | 14913R2V8 | 175,000.00 | A             | A2                | 5/10/2022     | 5/13/2022      | 174,982.50       | 3.40           | 793.33              | 174,986.22        | 170,185.05      |
| JPMORGAN CHASE & CO (CALLABLE)<br>CORP NOTE<br>DTD 06/01/2021 0.824% 06/01/2025 | 46647PCH7 | 615,000.00 | A-            | A1                | 5/24/2021     | 6/1/2021       | 615,000.00       | 0.82           | 422.30              | 615,000.00        | 573,542.24      |
| HERSHEY CO CORP NOTES<br>(CALLABLE)<br>DTD 06/01/2020 0.900% 06/01/2025         | 427866BF4 | 475,000.00 | A             | A1                | 3/4/2022      | 3/8/2022       | 458,598.25       | 2.01           | 356.25              | 462,750.77        | 433,817.98      |
| TRUIST FINANCIAL CORP NOTES<br>(CALLABLE)<br>DTD 06/05/2018 3.700% 06/05/2025   | 05531FBE2 | 650,000.00 | A-            | A3                | 2/7/2022      | 2/9/2022       | 683,481.50       | 2.09           | 1,736.94            | 674,239.36        | 631,086.30      |
| TOYOTA MOTOR CREDIT CORP<br>CORPORATE NOTES<br>DTD 06/30/2022 3.950% 06/30/2025 | 89236TKC8 | 475,000.00 | A+            | A1                | 6/27/2022     | 6/30/2022      | 474,548.75       | 3.98           | 52.12               | 474,624.92        | 466,099.45      |
| COMCAST CORP CORPORATE NOTES<br>DTD 11/07/2022 5.250% 11/07/2025                | 20030NDZ1 | 170,000.00 | A-            | A3                | 10/31/2022    | 11/7/2022      | 169,954.10       | 5.26           | 1,338.75            | 169,956.40        | 172,161.38      |
| BRISTOL-MYERS SQUIBB CO<br>CORPORATE NOTES<br>DTD 11/13/2020 0.750% 11/13/2025  | 110122DN5 | 500,000.00 | A+            | A2                | 2/22/2022     | 2/24/2022      | 473,760.00       | 2.23           | 500.00              | 479,769.31        | 448,879.00      |
| CITIGROUP INC CORP NOTES<br>(CALLABLE)<br>DTD 01/25/2022 2.014% 01/25/2026      | 17327CAN3 | 455,000.00 | BBB+          | A3                | 1/18/2022     | 1/25/2022      | 455,000.00       | 2.01           | 3,970.94            | 455,000.00        | 421,997.49      |
| STATE STREET CORP (CALLABLE)<br>CORPORATE N<br>DTD 02/07/2022 1.746% 02/06/2026 | 857477BR3 | 415,000.00 | A             | A1                | 2/2/2022      | 2/7/2022       | 415,000.00       | 1.75           | 2,918.49            | 415,000.00        | 387,736.58      |
| GOLDMAN SACHS GROUP INC CORP<br>NOTES (CALL<br>DTD 02/12/2021 0.855% 02/12/2026 | 38141GXS8 | 450,000.00 | BBB+          | A2                | 11/29/2021    | 12/1/2021      | 440,653.50       | 1.37           | 1,485.56            | 443,066.29        | 407,081.70      |

| Security Type/Description<br>Dated Date/Coupon/Maturity                         | CUSIP     | Par          | S&P<br>Rating | Moody's<br>Rating | Trade<br>Date | Settle<br>Date | Original<br>Cost | YTM<br>at Cost | Accrued<br>Interest | Amortized<br>Cost | Market<br>Value |
|---|-----------|--------------|---------------|-------------------|---------------|----------------|------------------|----------------|---------------------|-------------------|-----------------|
| Corporate   |           |              |               |                   |               |                |                  |                |                     |                   |                 |
| MORGAN STANLEY CORP NOTES<br>(CALLABLE)<br>DTD 02/18/2022 2.630% 02/18/2026     | 61747YEM3 | 1,090,000.00 | A-            | A1                | 2/16/2022     | 2/18/2022      | 1,090,000.00     | 2.63           | 10,590.86           | 1,090,000.00      | 1,024,117.13    |
| STATE STREET CORP NOTES<br>(CALLABLE)<br>DTD 10/29/2020 2.901% 03/30/2026       | 857477BM4 | 275,000.00   | A             | A1                | 2/17/2022     | 2/22/2022      | 280,535.75       | 2.38           | 2,016.60            | 279,005.11        | 261,262.10      |
| STATE STREET CORP NOTES<br>(CALLABLE)<br>DTD 10/29/2020 2.901% 03/30/2026       | 857477BM4 | 275,000.00   | A             | A1                | 2/2/2022      | 2/4/2022       | 283,681.75       | 2.10           | 2,016.60            | 281,182.92        | 261,262.10      |
| UNITEDHEALTH GROUP INC<br>(CALLABLE) CORPOR<br>DTD 05/19/2021 1.150% 05/15/2026 | 91324PEC2 | 475,000.00   | A+            | A3                | 2/22/2022     | 2/24/2022      | 453,102.50       | 2.30           | 697.99              | 457,521.79        | 425,268.45      |
| ASTRAZENECA FINANCE LLC<br>(CALLABLE) CORP<br>DTD 05/28/2021 1.200% 05/28/2026  | 04636NAA1 | 450,000.00   | A             | A3                | 11/29/2021    | 12/1/2021      | 443,538.00       | 1.53           | 495.00              | 445,099.29        | 400,982.40      |
| BANK OF AMERICA CORP NOTES<br>(CALLABLE)<br>DTD 06/16/2020 1.319% 06/19/2026    | 06051GJD2 | 450,000.00   | A-            | A2                | 11/29/2021    | 12/1/2021      | 445,837.50       | 1.53           | 197.85              | 446,829.88        | 404,964.00      |
| MORGAN STANLEY CORP NOTES<br>DTD 07/25/2016 3.125% 07/27/2026                   | 61761J3R8 | 400,000.00   | A-            | A1                | 11/29/2021    | 12/1/2021      | 423,432.00       | 1.81           | 5,347.22            | 417,970.51        | 373,802.40      |
| UNILEVER CAPITAL CORP<br>CORPORATE NOTES<br>DTD 07/28/2016 2.000% 07/28/2026    | 904764AU1 | 475,000.00   | A+            | A1                | 2/23/2022     | 2/25/2022      | 468,715.75       | 2.32           | 4,037.50            | 469,922.76        | 433,058.45      |
| BMW US CAPITAL LLC (CALLABLE)<br>CORPORATE<br>DTD 08/12/2021 1.250% 08/12/2026  | 05565EBW4 | 475,000.00   | A             | A2                | 2/22/2022     | 2/24/2022      | 453,045.50       | 2.35           | 2,292.53            | 457,234.36        | 416,540.80      |
| AMERICAN HONDA FINANCE<br>CORPORATE NOTES<br>DTD 09/09/2021 1.300% 09/09/2026   | 02665WDZ1 | 450,000.00   | A-            | A3                | 11/29/2021    | 12/1/2021      | 443,268.00       | 1.63           | 1,820.00            | 444,797.47        | 398,132.10      |
| JOHN DEERE CAPITAL CORP<br>CORPORATE NOTES<br>DTD 10/13/2021 1.300% 10/13/2026  | 24422EVW6 | 450,000.00   | A             | A2                | 11/29/2021    | 12/1/2021      | 445,203.00       | 1.53           | 1,267.50            | 446,272.00        | 398,542.50      |
| BANK OF NY MELLON CORP CORP<br>NOTES (CALLA<br>DTD 07/27/2021 1.050% 10/15/2026 | 06406RAV9 | 450,000.00   | A             | A1                | 11/29/2021    | 12/1/2021      | 439,830.00       | 1.53           | 997.50              | 442,093.81        | 391,077.45      |

| Security Type/Description<br>Dated Date/Coupon/Maturity                         | CUSIP     | Par        | S&P<br>Rating | Moody's<br>Rating | Trade<br>Date | Settle<br>Date | Original<br>Cost | YTM<br>at Cost | Accrued<br>Interest | Amortized<br>Cost | Market<br>Value |
|---|-----------|------------|---------------|-------------------|---------------|----------------|------------------|----------------|---------------------|-------------------|-----------------|
| Corporate   |           |            |               |                   |               |                |                  |                |                     |                   |                 |
| CITIGROUP INC (CALLABLE) CORP<br>NOTES<br>DTD 10/21/2016 3.200% 10/21/2026      | 172967KY6 | 400,000.00 | BBB+          | A3                | 11/29/2021    | 12/1/2021      | 423,756.00       | 1.92           | 2,488.89            | 418,199.37        | 370,922.80      |
| AMERICAN EXPRESS CO (CALLABLE)<br>CORPORATE<br>DTD 11/04/2021 1.650% 11/04/2026 | 025816CM9 | 450,000.00 | BBB+          | A2                | 11/19/2021    | 11/23/2021     | 449,127.00       | 1.69           | 1,175.63            | 449,322.18        | 398,036.25      |
| ILLINOIS TOOL WORKS INC CORP<br>NOTES (CALL<br>DTD 11/07/2016 2.650% 11/15/2026 | 452308AX7 | 475,000.00 | A+            | A2                | 10/12/2022    | 10/14/2022     | 437,337.25       | 4.81           | 1,608.40            | 439,330.12        | 441,338.65      |
| ABBOTT LABORATORIES CORP<br>NOTES (CALLABLE<br>DTD 11/22/2016 3.750% 11/30/2026 | 002824BF6 | 600,000.00 | AA-           | A1                | 3/10/2022     | 3/14/2022      | 631,290.00       | 2.57           | 1,937.50            | 625,665.48        | 587,583.00      |
| TOYOTA MOTOR CREDIT CORP<br>CORPORATE NOTES<br>DTD 01/13/2022 1.900% 01/13/2027 | 89236TJV8 | 500,000.00 | A+            | A1                | 1/13/2022     | 1/18/2022      | 500,355.00       | 1.89           | 4,433.33            | 500,287.16        | 446,434.50      |
| TARGET CORP CORP NOTES<br>(CALLABLE)<br>DTD 01/24/2022 1.950% 01/15/2027        | 87612EBM7 | 180,000.00 | A             | A2                | 1/19/2022     | 1/24/2022      | 179,694.00       | 1.99           | 1,618.50            | 179,751.60        | 163,269.54      |
| TARGET CORP CORP NOTES<br>(CALLABLE)<br>DTD 01/24/2022 1.950% 01/15/2027        | 87612EBM7 | 275,000.00 | A             | A2                | 1/24/2022     | 1/26/2022      | 275,998.25       | 1.87           | 2,472.71            | 275,808.00        | 249,439.58      |
| COMCAST CORP CORP NOTES<br>(CALLABLE)<br>DTD 07/19/2016 2.350% 01/15/2027       | 20030NBW0 | 500,000.00 | A-            | A3                | 10/12/2022    | 10/14/2022     | 447,030.00       | 5.16           | 5,418.06            | 449,722.81        | 454,780.00      |
| BANK OF NY MELLON CORP<br>(CALLABLE) CORPOR<br>DTD 01/26/2022 2.050% 01/26/2027 | 06406RBA4 | 475,000.00 | A             | A1                | 3/10/2022     | 3/16/2022      | 461,989.75       | 2.65           | 4,192.53            | 464,120.30        | 426,439.33      |
| PROCTER & GAMBLE CO/THE<br>CORPORATE NOTES<br>DTD 02/01/2022 1.900% 02/01/2027  | 742718FV6 | 650,000.00 | AA-           | Aa3               | 2/1/2022      | 2/3/2022       | 650,214.50       | 1.89           | 5,145.83            | 650,175.46        | 589,017.00      |
| JPMORGAN CHASE & CO CORP<br>NOTES (CALLABLE<br>DTD 02/04/2021 1.040% 02/04/2027 | 46647PBW5 | 500,000.00 | A-            | A1                | 3/11/2022     | 3/15/2022      | 460,775.00       | 2.77           | 2,123.33            | 467,184.46        | 436,102.50      |
| IBM CORP CORP NOTES (CALLABLE)<br>DTD 02/09/2022 2.200% 02/09/2027              | 459200KM2 | 475,000.00 | A-            | A3                | 2/22/2022     | 2/24/2022      | 470,164.50       | 2.42           | 4,121.94            | 470,994.89        | 427,252.05      |

| Security Type/Description<br>Dated Date/Coupon/Maturity                         | CUSIP     | Par        | S&P<br>Rating | Moody's<br>Rating | Trade<br>Date | Settle<br>Date | Original<br>Cost | YTM<br>at Cost | Accrued<br>Interest | Amortized<br>Cost | Market<br>Value |
|---|-----------|------------|---------------|-------------------|---------------|----------------|------------------|----------------|---------------------|-------------------|-----------------|
| Corporate   |           |            |               |                   |               |                |                  |                |                     |                   |                 |
| TRUIST FINANCIAL CORP NOTES<br>(CALLABLE)<br>DTD 03/02/2021 1.267% 03/02/2027   | 89788MAD4 | 475,000.00 | A-            | A3                | 3/11/2022     | 3/15/2022      | 444,908.75       | 2.64           | 1,989.37            | 449,755.22        | 421,914.48      |
| CHARLES SCHWAB CORP NOTES<br>(CALLABLE)<br>DTD 03/03/2022 2.450% 03/03/2027     | 808513BY0 | 475,000.00 | A             | A2                | 3/3/2022      | 3/7/2022       | 473,318.50       | 2.53           | 3,814.51            | 473,595.37        | 433,605.65      |
| JOHNSON & JOHNSON CORP NOTES<br>(CALLABLE)<br>DTD 03/03/2017 2.950% 03/03/2027  | 478160CE2 | 450,000.00 | AAA           | Aaa               | 3/10/2022     | 3/14/2022      | 461,313.00       | 2.41           | 4,351.25            | 459,391.43        | 424,565.10      |
| AMERICAN EXPRESS CO CORP<br>NOTES (CALLABLE<br>DTD 03/04/2022 2.550% 03/04/2027 | 025816CS6 | 450,000.00 | BBB+          | A2                | 3/4/2022      | 3/8/2022       | 449,581.50       | 2.57           | 3,729.38            | 449,650.18        | 408,787.65      |
| JOHN DEERE CAPITAL CORP<br>CORPORATE NOTES<br>DTD 03/07/2022 2.350% 03/08/2027  | 24422EWD7 | 450,000.00 | A             | A2                | 3/9/2022      | 3/11/2022      | 447,835.50       | 2.45           | 3,319.38            | 448,186.95        | 409,931.10      |
| ROCHE HOLDINGS INC CORP NOTES<br>(CALLABLE)<br>DTD 03/10/2022 2.314% 03/10/2027 | 771196BV3 | 475,000.00 | AA            | Aa2               | 3/10/2022     | 3/14/2022      | 468,834.50       | 2.59           | 3,389.05            | 469,825.99        | 432,664.68      |
| BANK OF AMERICA CORP CORP<br>NOTES (CALLABL<br>DTD 03/11/2021 1.658% 03/11/2027 | 06051GJQ3 | 475,000.00 | A-            | A2                | 3/10/2022     | 3/14/2022      | 446,343.25       | 2.97           | 2,406.40            | 450,949.08        | 419,466.80      |
| BERKSHIRE HATHAWAY CORP NOTES<br>(CALLABLE)<br>DTD 03/15/2022 2.300% 03/15/2027 | 084664CZ2 | 475,000.00 | AA            | Aa2               | 3/15/2022     | 3/17/2022      | 466,307.50       | 2.69           | 3,216.81            | 467,689.53        | 437,687.33      |
| BMW US CAPITAL LLC (CALLABLE)<br>CORP NOTES<br>DTD 04/01/2022 3.450% 04/01/2027 | 05565ECA1 | 350,000.00 | A             | A2                | 4/1/2022      | 4/5/2022       | 350,899.50       | 3.39           | 3,018.75            | 350,763.39        | 330,659.35      |
| AMAZON.COM INC CORP NOTE<br>(CALLABLE)<br>DTD 04/13/2022 3.300% 04/13/2027      | 023135CF1 | 425,000.00 | AA            | A1                | 4/14/2022     | 4/19/2022      | 426,632.00       | 3.22           | 3,038.75            | 426,397.55        | 403,602.10      |
| HOME DEPOT INC (CALLABLE)<br>CORPORATE NOTE<br>DTD 03/28/2022 2.875% 04/15/2027 | 437076CN0 | 450,000.00 | A             | A2                | 4/18/2022     | 4/20/2022      | 440,491.50       | 3.34           | 2,731.25            | 441,828.22        | 420,143.40      |
| NORTHERN TRUST CORP NOTE<br>(CALLABLE)<br>DTD 05/10/2022 4.000% 05/10/2027      | 665859AW4 | 900,000.00 | A+            | A2                | 5/10/2022     | 5/12/2022      | 908,694.00       | 3.79           | 5,100.00            | 907,560.00        | 879,318.00      |

| Security Type/Description<br>Dated Date/Coupon/Maturity                         | CUSIP     | Par           | S&P<br>Rating | Moody's<br>Rating | Trade<br>Date | Settle<br>Date | Original<br>Cost | YTM<br>at Cost | Accrued<br>Interest | Amortized<br>Cost | Market<br>Value |
|---|-----------|---------------|---------------|-------------------|---------------|----------------|------------------|----------------|---------------------|-------------------|-----------------|
| Corporate   |           |               |               |                   |               |                |                  |                |                     |                   |                 |
| UNITEDHEALTH GROUP INC CORP<br>NOTES (CALLA<br>DTD 05/20/2022 3.700% 05/15/2027 | 91324PEG3 | 110,000.00    | A+            | A3                | 5/17/2022     | 5/20/2022      | 109,940.60       | 3.71           | 520.06              | 109,947.97        | 106,373.08      |
| UNITEDHEALTH GROUP INC CORP<br>NOTES (CALLA<br>DTD 05/20/2022 3.700% 05/15/2027 | 91324PEG3 | 165,000.00    | A+            | A3                | 5/18/2022     | 5/20/2022      | 164,643.60       | 3.75           | 780.08              | 164,687.83        | 159,559.62      |
| NATIONAL AUSTRALIA BK/NY<br>CORPORATE NOTES<br>DTD 06/09/2022 3.905% 06/09/2027 | 63254ABE7 | 900,000.00    | AA-           | Aa3               | 6/9/2022      | 6/13/2022      | 892,152.00       | 4.10           | 2,147.75            | 893,022.09        | 862,262.10      |
| IBM CORP NOTES (CALLABLE)<br>DTD 07/27/2022 4.150% 07/27/2027                   | 459200KT7 | 350,000.00    | A-            | A3                | 8/2/2022      | 8/4/2022       | 356,671.00       | 3.73           | 6,213.47            | 356,111.35        | 341,075.00      |
| INTEL CORP NOTES (CALLABLE)<br>DTD 08/05/2022 3.750% 08/05/2027                 | 458140BY5 | 550,000.00    | A+            | A1                | 8/5/2022      | 8/9/2022       | 548,212.50       | 3.82           | 8,364.58            | 548,354.75        | 528,972.40      |
| CHEVRON USA INC CORP NOTE<br>(CALLABLE)<br>DTD 08/12/2020 1.018% 08/12/2027     | 166756AL0 | 525,000.00    | AA-           | Aa2               | 10/12/2022    | 10/14/2022     | 439,015.50       | 4.87           | 2,063.57            | 442,868.46        | 450,483.60      |
| PNC BANK CORP NOTES (CALLABLE)<br>DTD 10/23/2017 3.100% 10/25/2027              | 69353RFG8 | 900,000.00    | A             | A2                | 11/3/2022     | 11/7/2022      | 811,512.00       | 5.38           | 5,115.00            | 814,196.41        | 843,439.50      |
| Security Type Sub-Total   |           | 39,184,000.00 |               |                   |               |                | 38,968,384.71    | 2.30           | 228,563.14          | 38,894,175.77     | 36,573,440.52   |
| Agency CMBS   |           |               |               |                   |               |                |                  |                |                     |                   |                 |
| FHMS KJ30 A1<br>DTD 07/01/2020 0.526% 01/01/2025                                | 3137FUZN7 | 38,862.46     | AA+           | Aaa               | 7/23/2020     | 7/30/2020      | 38,861.72        | 0.53           | 17.03               | 38,862.13         | 38,862.46       |
| FHMS K053 A2<br>DTD 03/29/2016 2.995% 12/01/2025                                | 3137BN6G4 | 850,000.00    | AA+           | Aaa               | 8/4/2022      | 8/9/2022       | 840,205.08       | 3.36           | 2,121.46            | 840,205.08        | 812,646.77      |
| FNA 2016-M3 A2<br>DTD 03/31/2016 2.702% 02/01/2026                              | 3136ARTE8 | 749,433.06    | AA+           | Aaa               | 8/31/2022     | 9/6/2022       | 724,051.86       | 3.76           | 1,687.47            | 724,051.86        | 709,678.53      |
| Security Type Sub-Total   |           | 1,638,295.52  |               |                   |               |                | 1,603,118.66     | 3.47           | 3,825.96            | 1,603,119.07      | 1,561,187.76    |

| Security Type/Description<br>Dated Date/Coupon/Maturity | CUSIP     | Par        | S&P<br>Rating | Moody's<br>Rating | Trade<br>Date | Settle<br>Date | Original<br>Cost | YTM<br>at Cost | Accrued<br>Interest | Amortized<br>Cost | Market<br>Value |
|---|-----------|------------|---------------|-------------------|---------------|----------------|------------------|----------------|---------------------|-------------------|-----------------|
| ABS   |           |            |               |                   |               |                |                  |                |                     |                   |                 |
| MBALT 2020-B A3<br>DTD 09/23/2020 0.400% 11/15/2023     | 58769EAC2 | 30,490.07  | AAA           | NR                | 9/15/2020     | 9/23/2020      | 30,488.53        | 0.40           | 5.42                | 30,489.64         | 30,433.26       |
| BMWLT 2021-1 A3<br>DTD 03/10/2021 0.290% 01/25/2024     | 05591RAC8 | 92,337.05  | AAA           | Aaa               | 3/2/2021      | 3/10/2021      | 92,334.12        | 0.29           | 4.46                | 92,335.97         | 91,623.84       |
| TLOT 2021-A A3<br>DTD 04/21/2021 0.390% 04/22/2024      | 89238EAC0 | 269,505.66 | AAA           | Aaa               | 4/13/2021     | 4/21/2021      | 269,474.21       | 0.39           | 32.12               | 269,491.98        | 265,828.69      |
| GMALT 2021-2 A3<br>DTD 05/26/2021 0.340% 05/20/2024     | 380144AC9 | 348,430.48 | AAA           | NR                | 5/18/2021     | 5/26/2021      | 348,375.77       | 0.35           | 36.20               | 348,405.13        | 344,192.59      |
| VZOT 2020-A A1A<br>DTD 01/29/2020 1.850% 07/22/2024     | 92348TAA2 | 23,619.66  | AAA           | Aaa               | 1/21/2020     | 1/29/2020      | 23,616.90        | 1.85           | 13.35               | 23,618.70         | 23,509.56       |
| HDMOT 2020-A A3<br>DTD 01/29/2020 1.870% 10/15/2024     | 41284UAD6 | 10,194.74  | AAA           | Aaa               | 1/21/2020     | 1/29/2020      | 10,192.52        | 1.87           | 8.47                | 10,193.90         | 10,178.06       |
| CARMX 2020-1 A3<br>DTD 01/22/2020 1.890% 12/16/2024     | 14315XAC2 | 112,558.15 | AAA           | NR                | 1/14/2020     | 1/22/2020      | 112,536.07       | 1.89           | 94.55               | 112,549.33        | 111,211.89      |
| VZOT 2020-B A<br>DTD 08/12/2020 0.470% 02/20/2025       | 92290BAA9 | 379,158.48 | NR            | Aaa               | 8/4/2020      | 8/12/2020      | 379,078.86       | 0.47           | 54.45               | 379,120.86        | 373,308.48      |
| GMCAR 2020-3 A3<br>DTD 08/19/2020 0.450% 04/16/2025     | 362590AC5 | 206,326.07 | NR            | Aaa               | 8/11/2020     | 8/19/2020      | 206,278.87       | 0.46           | 38.69               | 206,302.87        | 201,560.06      |
| KCOT 2021-1A A3<br>DTD 04/14/2021 0.620% 08/15/2025     | 50117TAC5 | 290,000.00 | NR            | Aaa               | 4/6/2021      | 4/14/2021      | 289,940.67       | 0.62           | 79.91               | 289,964.15        | 276,232.05      |
| HART 2021-A A3<br>DTD 04/28/2021 0.380% 09/15/2025      | 44933LAC7 | 126,143.84 | AAA           | NR                | 4/20/2021     | 4/28/2021      | 126,130.57       | 0.38           | 21.30               | 126,135.65        | 122,002.07      |
| KCOT 2021-2A A3<br>DTD 07/28/2021 0.560% 11/17/2025     | 50117XAE2 | 480,000.00 | NR            | Aaa               | 7/20/2021     | 7/28/2021      | 479,981.90       | 0.56           | 119.47              | 479,987.91        | 449,437.21      |
| CARMX 2021-2 A3<br>DTD 04/21/2021 0.520% 02/17/2026     | 14314QAC8 | 298,603.69 | AAA           | NR                | 4/13/2021     | 4/21/2021      | 298,539.35       | 0.52           | 69.01               | 298,561.98        | 287,412.35      |
| CARMX 2021-3 A3<br>DTD 07/28/2021 0.550% 06/15/2026     | 14317DAC4 | 595,000.00 | AAA           | Aaa               | 7/21/2021     | 7/28/2021      | 594,902.12       | 0.55           | 145.44              | 594,930.78        | 565,880.70      |
| COPAR 2021-1 A3<br>DTD 10/27/2021 0.770% 09/15/2026     | 14044CAC6 | 370,000.00 | AAA           | Aaa               | 10/19/2021    | 10/27/2021     | 369,993.01       | 0.77           | 126.62              | 369,994.70        | 348,062.70      |
| COMET 2021-A3 A3<br>DTD 11/30/2021 1.040% 11/15/2026    | 14041NFY2 | 715,000.00 | AAA           | NR                | 11/18/2021    | 11/30/2021     | 714,901.47       | 1.04           | 330.49              | 714,923.07        | 667,603.37      |
| KCOT 2022-2A A3<br>DTD 07/21/2022 4.090% 12/15/2026     | 50117JAC7 | 590,000.00 | NR            | Aaa               | 7/14/2022     | 7/21/2022      | 589,891.85       | 4.09           | 1,072.49            | 589,902.88        | 575,326.35      |

| Security Type/Description<br>Dated Date/Coupon/Maturity | CUSIP     | Par              | S&P<br>Rating | Moody's<br>Rating | Trade<br>Date | Settle<br>Date | Original<br>Cost | YTM<br>at Cost | Accrued<br>Interest | Amortized<br>Cost | Market<br>Value  |
|---|-----------|------------------|---------------|-------------------|---------------|----------------|------------------|----------------|---------------------|-------------------|------------------|
| ABS   |           |                  |               |                   |               |                |                  |                |                     |                   |                  |
| COMET 2022-A2 A<br>DTD 06/14/2022 3.490% 05/15/2027     | 14041NGA3 | 635,000.00       | AAA           | NR                | 6/6/2022      | 6/14/2022      | 634,898.53       | 3.49           | 984.96              | 634,909.89        | 617,567.66       |
| Security Type Sub-Total                                 |           | 5,572,367.89     |               |                   |               |                | 5,571,555.32     | 1.35           | 3,237.40            | 5,571,819.39      | 5,361,370.89     |
| Managed Account Sub Total                               |           | 189,684,663.41   |               |                   |               |                | 187,573,630.85   | 1.50           | 524,104.59          | 187,836,340.50    | 176,663,058.19   |
| Securities Sub Total                                    |           | \$189,684,663.41 |               |                   |               |                | \$187,573,630.85 | 1.50%          | \$524,104.59        | \$187,836,340.50  | \$176,663,058.19 |
| Accrued Interest  |           |                  |               |                   |               |                |                  |                |                     |                   | \$524,104.59     |
| Total Investments                                       |           |                  |               |                   |               |                |                  |                |                     |                   | \$177,187,162.78 |

| Trade<br>Date | Settle<br>Date | Par (\$)      | CUSIP     | Security Description                     | Coupon | Maturity<br>Date | Transact<br>Amount (\$) | Yield<br>at Market | Realized<br>G/L (BV) |
|---------------|----------------|---------------|-----------|--|--------|------------------|-------------------------|--------------------|----------------------|
| BUY           |                |               |           |  |        |                  |                         |                    |                      |
| 10/6/2022     | 10/11/2022     | 1,350,000.00  | 912828U24 | US TREASURY NOTES                        | 2.00%  | 11/15/2026       | 1,252,035.59            | 4.16%              |                      |
| 10/12/2022    | 10/14/2022     | 475,000.00    | 452308AX7 | ILLINOIS TOOL WORKS INC CORP NOTES (CALL | 2.65%  | 11/15/2026       | 442,547.08              | 4.81%              |                      |
| 10/12/2022    | 10/14/2022     | 500,000.00    | 20030NBW0 | COMCAST CORP CORP NOTES (CALLABLE)       | 2.35%  | 1/15/2027        | 449,934.86              | 5.15%              |                      |
| 10/12/2022    | 10/14/2022     | 525,000.00    | 166756AL0 | CHEVRON USA INC CORP NOTE (CALLABLE)     | 1.01%  | 8/12/2027        | 439,935.94              | 4.87%              |                      |
| 10/31/2022    | 11/7/2022      | 170,000.00    | 20030NDZ1 | COMCAST CORP CORPORATE NOTES             | 5.25%  | 11/7/2025        | 169,954.10              | 5.26%              |                      |
| 11/2/2022     | 11/3/2022      | 900,000.00    | 65558UYF3 | NORDEA BANK ABP NEW YORK CERT DEPOS      | 5.53%  | 11/3/2025        | 900,000.00              | 5.53%              |                      |
| 11/2/2022     | 11/3/2022      | 1,100,000.00  | 91282CFU0 | US TREASURY N/B NOTES                    | 4.12%  | 10/31/2027       | 1,094,231.51            | 4.25%              |                      |
| 11/3/2022     | 11/7/2022      | 900,000.00    | 69353RFG8 | PNC BANK CORP NOTES (CALLABLE)           | 3.10%  | 10/25/2027       | 812,442.00              | 5.38%              |                      |
| 11/8/2022     | 11/10/2022     | 1,000,000.00  | 341271AE4 | FLORIDA ST BRD OF ADM MUNICIPAL BONDS    | 1.70%  | 7/1/2027         | 848,499.58              | 5.61%              |                      |
| 12/6/2022     | 12/8/2022      | 1,050,000.00  | 91282CFZ9 | US TREASURY N/B NOTES                    | 3.87%  | 11/30/2027       | 1,055,405.95            | 3.78%              |                      |
| 12/19/2022    | 12/19/2022     | 1,025,000.00  | 91282CFZ9 | US TREASURY N/B NOTES                    | 3.87%  | 11/30/2027       | 1,034,360.34            | 3.72%              |                      |
| 12/20/2022    | 12/21/2022     | 3,300,000.00  | 91282CFU0 | US TREASURY N/B NOTES                    | 4.12%  | 10/31/2027       | 3,361,459.08            | 3.83%              |                      |
| Total BUY     |                | 12,295,000.00 |           |  |        |                  | 11,860,806.03           |                    | 0.00                 |
| INTEREST      |                |               |           |  |        |                  |                         |                    |                      |
| 10/1/2022     | 10/1/2022      | 350,000.00    | 05565ECA1 | BMW US CAPITAL LLC (CALLABLE) CORP NOTES | 3.45%  | 4/1/2027         | 6,037.50                |                    |                      |
| 10/1/2022     | 10/1/2022      | 315,000.00    | 05565EBZ7 | BMW US CAPITAL LLC CORP NOTES            | 3.25%  | 4/1/2025         | 5,118.75                |                    |                      |
| 10/1/2022     | 10/25/2022     | 5,194.07      | 3137FQ3V3 | FHMS KJ27 A1                             | 2.09%  | 7/1/2024         | 9.05                    |                    |                      |

| Trade<br>Date | Settle<br>Date | Par (\$)   | CUSIP     | Security Description                     | Coupon | Maturity<br>Date | Transact<br>Amount (\$) | Yield<br>at Market | Realized<br>G/L (BV) |
|---------------|----------------|------------|-----------|--|--------|------------------|-------------------------|--------------------|----------------------|
| INTEREST      |                |            |           |  |        |                  |                         |                    |                      |
| 10/1/2022     | 10/25/2022     | 831,115.49 | 3136ARTE8 | FNA 2016-M3 A2                           | 2.70%  | 2/1/2026         | 1,871.40                |                    |                      |
| 10/1/2022     | 10/25/2022     | 974,590.62 | 3137B1BS0 | FHLMC MULTIFAMILY STRUCTURED P           | 2.51%  | 11/1/2022        | 2,038.52                |                    |                      |
| 10/1/2022     | 10/25/2022     | 171,875.47 | 3136AEGQ4 | FNA 2013-M7 A2                           | 2.28%  | 12/1/2022        | 326.56                  |                    |                      |
| 10/1/2022     | 10/25/2022     | 116,066.41 | 3136ACGJ4 | FANNIEMAE-ACES                           | 2.47%  | 11/1/2022        | 239.59                  |                    |                      |
| 10/1/2022     | 10/25/2022     | 73,235.96  | 3137FUZN7 | FHMS KJ30 A1                             | 0.52%  | 1/1/2025         | 32.10                   |                    |                      |
| 10/1/2022     | 10/25/2022     | 16,475.55  | 3137FKK39 | FHMS KP05 A                              | 3.20%  | 7/1/2023         | 43.98                   |                    |                      |
| 10/1/2022     | 10/25/2022     | 850,000.00 | 3137BN6G4 | FHMS K053 A2                             | 2.99%  | 12/1/2025        | 2,121.46                |                    |                      |
| 10/7/2022     | 10/7/2022      | 925,000.00 | 69371RR73 | PACCAR FINANCIAL CORP CORPORATE NOTES    | 2.85%  | 4/7/2025         | 13,181.25               |                    |                      |
| 10/13/2022    | 10/13/2022     | 425,000.00 | 023135CF1 | AMAZON.COM INC CORP NOTE (CALLABLE)      | 3.30%  | 4/13/2027        | 7,012.50                |                    |                      |
| 10/13/2022    | 10/13/2022     | 450,000.00 | 24422EVW6 | JOHN DEERE CAPITAL CORP CORPORATE NOTES  | 1.30%  | 10/13/2026       | 2,925.00                |                    |                      |
| 10/15/2022    | 10/15/2022     | 450,000.00 | 437076CN0 | HOME DEPOT INC (CALLABLE) CORPORATE NOTE | 2.87%  | 4/15/2027        | 7,079.69                |                    |                      |
| 10/15/2022    | 10/15/2022     | 480,000.00 | 50117XAE2 | KCOT 2021-2A A3                          | 0.56%  | 11/17/2025       | 224.00                  |                    |                      |
| 10/15/2022    | 10/15/2022     | 153,659.99 | 14315XAC2 | CARMX 2020-1 A3                          | 1.89%  | 12/16/2024       | 242.01                  |                    |                      |
| 10/15/2022    | 10/15/2022     | 145,000.00 | 437076CM2 | HOME DEPOT INC (CALLABLE) CORPORATE NOTE | 2.70%  | 4/15/2025        | 2,142.38                |                    |                      |
| 10/15/2022    | 10/15/2022     | 86,027.41  | 58769EAC2 | MBALT 2020-B A3                          | 0.40%  | 11/15/2023       | 28.68                   |                    |                      |
| 10/15/2022    | 10/15/2022     | 590,000.00 | 50117JAC7 | KCOT 2022-2A A3                          | 4.09%  | 12/15/2026       | 2,010.92                |                    |                      |
| 10/15/2022    | 10/15/2022     | 150,000.00 | 20030NCR0 | COMCAST CORP (CALLABLE) CORPORATE NOTES  | 3.70%  | 4/15/2024        | 2,775.00                |                    |                      |

| Trade<br>Date | Settle<br>Date | Par (\$)   | CUSIP     | Security Description                     | Coupon | Maturity<br>Date | Transact<br>Amount (\$) | Yield<br>at Market | Realized<br>G/L (BV) |
|---------------|----------------|------------|-----------|--|--------|------------------|-------------------------|--------------------|----------------------|
| INTEREST      |                |            |           |  |        |                  |                         |                    |                      |
| 10/15/2022    | 10/15/2022     | 715,000.00 | 14041NFY2 | COMET 2021-A3 A3                         | 1.04%  | 11/15/2026       | 619.67                  |                    |                      |
| 10/15/2022    | 10/15/2022     | 450,000.00 | 06406RAV9 | BANK OF NY MELLON CORP CORP NOTES (CALLA | 1.05%  | 10/15/2026       | 2,362.50                |                    |                      |
| 10/15/2022    | 10/15/2022     | 595,000.00 | 14317DAC4 | CARMX 2021-3 A3                          | 0.55%  | 6/15/2026        | 272.71                  |                    |                      |
| 10/15/2022    | 10/15/2022     | 635,000.00 | 14041NGA3 | COMET 2022-A2 A                          | 3.49%  | 5/15/2027        | 1,846.79                |                    |                      |
| 10/15/2022    | 10/15/2022     | 370,000.00 | 14044CAC6 | COPAR 2021-1 A3                          | 0.77%  | 9/15/2026        | 237.42                  |                    |                      |
| 10/15/2022    | 10/15/2022     | 23,826.61  | 41284UAD6 | HDMOT 2020-A A3                          | 1.87%  | 10/15/2024       | 37.13                   |                    |                      |
| 10/15/2022    | 10/15/2022     | 290,000.00 | 50117TAC5 | KCOT 2021-1A A3                          | 0.62%  | 8/15/2025        | 149.83                  |                    |                      |
| 10/15/2022    | 10/15/2022     | 135,000.00 | 44933LAC7 | HART 2021-A A3                           | 0.38%  | 9/15/2025        | 42.75                   |                    |                      |
| 10/15/2022    | 10/15/2022     | 425,000.00 | 115637AS9 | BROWN-FORMAN CORP NOTES (CALLABLE)       | 3.50%  | 4/15/2025        | 7,437.50                |                    |                      |
| 10/15/2022    | 10/15/2022     | 310,000.00 | 14314QAC8 | CARMX 2021-2 A3                          | 0.52%  | 2/17/2026        | 134.33                  |                    |                      |
| 10/16/2022    | 10/16/2022     | 264,355.63 | 362590AC5 | GMCAR 2020-3 A3                          | 0.45%  | 4/16/2025        | 99.13                   |                    |                      |
| 10/20/2022    | 10/20/2022     | 484,996.18 | 380144AC9 | GMALT 2021-2 A3                          | 0.34%  | 5/20/2024        | 137.42                  |                    |                      |
| 10/20/2022    | 10/20/2022     | 593,957.85 | 92290BAA9 | VZOT 2020-B A                            | 0.47%  | 2/20/2025        | 232.63                  |                    |                      |
| 10/20/2022    | 10/20/2022     | 50,560.30  | 92348TAA2 | VZOT 2020-A A1A                          | 1.85%  | 7/22/2024        | 77.95                   |                    |                      |
| 10/20/2022    | 10/20/2022     | 43,328.51  | 362569AC9 | GMALT 2020-3 A3                          | 0.45%  | 8/21/2023        | 16.25                   |                    |                      |
| 10/20/2022    | 10/20/2022     | 340,000.00 | 89238EAC0 | TLOT 2021-A A3                           | 0.39%  | 4/22/2024        | 110.50                  |                    |                      |
| 10/21/2022    | 10/21/2022     | 325,000.00 | 38141GYL2 | GOLDMAN SACHS GROUP INC CORP NOTES (CALL | 0.92%  | 10/21/2024       | 1,503.13                |                    |                      |

| Trade<br>Date | Settle<br>Date | Par (\$)      | CUSIP     | Security Description                     | Coupon | Maturity<br>Date | Transact<br>Amount (\$) | Yield<br>at Market | Realized<br>G/L (BV) |
|---------------|----------------|---------------|-----------|--|--------|------------------|-------------------------|--------------------|----------------------|
| INTEREST      |                |               |           |  |        |                  |                         |                    |                      |
| 10/21/2022    | 10/21/2022     | 400,000.00    | 172967KY6 | CITIGROUP INC (CALLABLE) CORP NOTES      | 3.20%  | 10/21/2026       | 6,400.00                |                    |                      |
| 10/24/2022    | 10/24/2022     | 625,000.00    | 06051GJH3 | BANK OF AMERICA CORP (CALLABLE) CORPORAT | 0.81%  | 10/24/2024       | 2,531.25                |                    |                      |
| 10/24/2022    | 10/24/2022     | 325,000.00    | 06406RAN7 | BANK OF NY MELLON (CALLABLE) CORP NOTES  | 1.60%  | 4/24/2025        | 2,600.00                |                    |                      |
| 10/25/2022    | 10/25/2022     | 158,984.59    | 05591RAC8 | BMWLT 2021-1 A3                          | 0.29%  | 1/25/2024        | 38.42                   |                    |                      |
| 10/31/2022    | 10/31/2022     | 5,000,000.00  | 91282CDG3 | US TREASURY N/B NOTES                    | 1.12%  | 10/31/2026       | 28,125.00               |                    |                      |
| 10/31/2022    | 10/31/2022     | 3,000,000.00  | 91282CDD0 | US TREASURY N/B NOTES                    | 0.37%  | 10/31/2023       | 5,625.00                |                    |                      |
| 10/31/2022    | 10/31/2022     | 10,000,000.00 | 91282CAT8 | US TREASURY NOTES                        | 0.25%  | 10/31/2025       | 12,500.00               |                    |                      |
| 10/31/2022    | 10/31/2022     | 2,700,000.00  | 912828X70 | US TREASURY NOTES                        | 2.00%  | 4/30/2024        | 27,000.00               |                    |                      |
| 10/31/2022    | 10/31/2022     | 2,000,000.00  | 912828YM6 | US TREASURY NOTES                        | 1.50%  | 10/31/2024       | 15,000.00               |                    |                      |
| 10/31/2022    | 10/31/2022     | 950,000.00    | 91282CEN7 | US TREASURY N/B NOTES                    | 2.75%  | 4/30/2027        | 13,062.50               |                    |                      |
| 11/1/2022     | 11/25/2022     | 830,192.11    | 3136ARTE8 | FNA 2016-M3 A2                           | 2.70%  | 2/1/2026         | 1,869.32                |                    |                      |
| 11/1/2022     | 11/25/2022     | 4,790.32      | 3137FQ3V3 | FHMS KJ27 A1                             | 2.09%  | 7/1/2024         | 8.35                    |                    |                      |
| 11/1/2022     | 11/25/2022     | 59,517.13     | 3137FUZN7 | FHMS KJ30 A1                             | 0.52%  | 1/1/2025         | 26.09                   |                    |                      |
| 11/1/2022     | 11/25/2022     | 850,000.00    | 3137BN6G4 | FHMS K053 A2                             | 2.99%  | 12/1/2025        | 2,121.46                |                    |                      |
| 11/1/2022     | 11/25/2022     | 16,427.67     | 3137FKK39 | FHMS KP05 A                              | 3.20%  | 7/1/2023         | 43.85                   |                    |                      |
| 11/1/2022     | 11/25/2022     | 103,288.59    | 3136AEGQ4 | FNA 2013-M7 A2                           | 2.28%  | 12/1/2022        | 196.25                  |                    |                      |
| 11/1/2022     | 11/1/2022      | 325,000.00    | 172967MX6 | CITIGROUP INC (CALLABLE) CORPORATE NOTES | 0.98%  | 5/1/2025         | 1,594.13                |                    |                      |

| Trade<br>Date | Settle<br>Date | Par (\$)     | CUSIP     | Security Description                     | Coupon | Maturity<br>Date | Transact<br>Amount (\$) | Yield<br>at Market | Realized<br>G/L (BV) |
|---------------|----------------|--------------|-----------|--|--------|------------------|-------------------------|--------------------|----------------------|
| INTEREST      |                |              |           |  |        |                  |                         |                    |                      |
| 11/1/2022     | 11/1/2022      | 475,000.00   | 605581MY0 | MS ST TXBL GO BONDS                      | 0.42%  | 11/1/2023        | 1,002.25                |                    |                      |
| 11/1/2022     | 11/1/2022      | 325,000.00   | 13077DMJ8 | CA ST UNIV TXBL REV BONDS                | 0.47%  | 11/1/2023        | 771.88                  |                    |                      |
| 11/4/2022     | 11/4/2022      | 450,000.00   | 025816CM9 | AMERICAN EXPRESS CO (CALLABLE) CORPORATE | 1.65%  | 11/4/2026        | 3,712.50                |                    |                      |
| 11/10/2022    | 11/10/2022     | 900,000.00   | 665859AW4 | NORTHERN TRUST CORP NOTE (CALLABLE)      | 4.00%  | 5/10/2027        | 18,000.00               |                    |                      |
| 11/13/2022    | 11/13/2022     | 500,000.00   | 110122DN5 | BRISTOL-MYERS SQUIBB CO CORPORATE NOTES  | 0.75%  | 11/13/2025       | 1,875.00                |                    |                      |
| 11/13/2022    | 11/13/2022     | 700,000.00   | 14913R2V8 | CATERPILLAR FINL SERVICE CORPORATE NOTES | 3.40%  | 5/13/2025        | 11,900.00               |                    |                      |
| 11/15/2022    | 11/15/2022     | 138,917.34   | 14315XAC2 | CARMX 2020-1 A3                          | 1.89%  | 12/16/2024       | 218.79                  |                    |                      |
| 11/15/2022    | 11/15/2022     | 1,350,000.00 | 912828U24 | US TREASURY NOTES                        | 2.00%  | 11/15/2026       | 13,500.00               |                    |                      |
| 11/15/2022    | 11/15/2022     | 635,000.00   | 14041NGA3 | COMET 2022-A2 A                          | 3.49%  | 5/15/2027        | 1,846.79                |                    |                      |
| 11/15/2022    | 11/15/2022     | 475,000.00   | 452308AX7 | ILLINOIS TOOL WORKS INC CORP NOTES (CALL | 2.65%  | 11/15/2026       | 6,293.75                |                    |                      |
| 11/15/2022    | 11/15/2022     | 590,000.00   | 50117JAC7 | KCOT 2022-2A A3                          | 4.09%  | 12/15/2026       | 2,010.92                |                    |                      |
| 11/15/2022    | 11/15/2022     | 310,000.00   | 14314QAC8 | CARMX 2021-2 A3                          | 0.52%  | 2/17/2026        | 134.33                  |                    |                      |
| 11/15/2022    | 11/15/2022     | 275,000.00   | 91324PEG3 | UNITEDHEALTH GROUP INC CORP NOTES (CALLA | 3.70%  | 5/15/2027        | 4,946.18                |                    |                      |
| 11/15/2022    | 11/15/2022     | 9,550,000.00 | 91282CDH1 | US TREASURY N/B NOTES                    | 0.75%  | 11/15/2024       | 35,812.50               |                    |                      |
| 11/15/2022    | 11/15/2022     | 480,000.00   | 50117XAE2 | KCOT 2021-2A A3                          | 0.56%  | 11/17/2025       | 224.00                  |                    |                      |
| 11/15/2022    | 11/15/2022     | 135,000.00   | 44933LAC7 | HART 2021-A A3                           | 0.38%  | 9/15/2025        | 42.75                   |                    |                      |
| 11/15/2022    | 11/15/2022     | 370,000.00   | 14044CAC6 | COPAR 2021-1 A3                          | 0.77%  | 9/15/2026        | 237.42                  |                    |                      |

| Trade<br>Date | Settle<br>Date | Par (\$)     | CUSIP     | Security Description                     | Coupon | Maturity<br>Date | Transact<br>Amount (\$) | Yield<br>at Market | Realized<br>G/L (BV) |
|---------------|----------------|--------------|-----------|--|--------|------------------|-------------------------|--------------------|----------------------|
| INTEREST      |                |              |           |  |        |                  |                         |                    |                      |
| 11/15/2022    | 11/15/2022     | 715,000.00   | 14041NFY2 | COMET 2021-A3 A3                         | 1.04%  | 11/15/2026       | 619.67                  |                    |                      |
| 11/15/2022    | 11/15/2022     | 290,000.00   | 50117TAC5 | KCOT 2021-1A A3                          | 0.62%  | 8/15/2025        | 149.83                  |                    |                      |
| 11/15/2022    | 11/15/2022     | 68,311.88    | 58769EAC2 | MBALT 2020-B A3                          | 0.40%  | 11/15/2023       | 22.77                   |                    |                      |
| 11/15/2022    | 11/15/2022     | 475,000.00   | 91324PEC2 | UNITEDHEALTH GROUP INC (CALLABLE) CORPOR | 1.15%  | 5/15/2026        | 2,731.25                |                    |                      |
| 11/15/2022    | 11/15/2022     | 500,000.00   | 91412HFK4 | UNIV OF CAL TXBL REV BONDS               | 0.62%  | 5/15/2023        | 1,570.00                |                    |                      |
| 11/15/2022    | 11/15/2022     | 18,663.76    | 41284UAD6 | HDMOT 2020-A A3                          | 1.87%  | 10/15/2024       | 29.08                   |                    |                      |
| 11/15/2022    | 11/15/2022     | 595,000.00   | 14317DAC4 | CARMX 2021-3 A3                          | 0.55%  | 6/15/2026        | 272.71                  |                    |                      |
| 11/15/2022    | 11/15/2022     | 3,450,000.00 | 91282CAW1 | US TREASURY NOTES                        | 0.25%  | 11/15/2023       | 4,312.50                |                    |                      |
| 11/16/2022    | 11/16/2022     | 243,301.49   | 362590AC5 | GMCAR 2020-3 A3                          | 0.45%  | 4/16/2025        | 91.24                   |                    |                      |
| 11/20/2022    | 11/20/2022     | 340,000.00   | 89238EAC0 | TLOT 2021-A A3                           | 0.39%  | 4/22/2024        | 110.50                  |                    |                      |
| 11/20/2022    | 11/20/2022     | 12,044.45    | 362569AC9 | GMALT 2020-3 A3                          | 0.45%  | 8/21/2023        | 4.52                    |                    |                      |
| 11/20/2022    | 11/20/2022     | 437,894.49   | 380144AC9 | GMALT 2021-2 A3                          | 0.34%  | 5/20/2024        | 124.07                  |                    |                      |
| 11/20/2022    | 11/20/2022     | 40,947.58    | 92348TAA2 | VZOT 2020-A A1A                          | 1.85%  | 7/22/2024        | 63.13                   |                    |                      |
| 11/20/2022    | 11/20/2022     | 514,117.34   | 92290BAA9 | VZOT 2020-B A                            | 0.47%  | 2/20/2025        | 201.36                  |                    |                      |
| 11/24/2022    | 11/24/2022     | 1,375,000.00 | 459058JM6 | INTL BK RECON & DEVELOP NOTES            | 0.25%  | 11/24/2023       | 1,718.75                |                    |                      |
| 11/25/2022    | 11/25/2022     | 135,161.34   | 05591RAC8 | BMWLT 2021-1 A3                          | 0.29%  | 1/25/2024        | 32.66                   |                    |                      |
| 11/28/2022    | 11/28/2022     | 450,000.00   | 04636NAA1 | ASTRAZENECA FINANCE LLC (CALLABLE) CORP  | 1.20%  | 5/28/2026        | 2,700.00                |                    |                      |

| Trade<br>Date | Settle<br>Date | Par (\$)      | CUSIP     | Security Description                     | Coupon | Maturity<br>Date | Transact<br>Amount (\$) | Yield<br>at Market | Realized<br>G/L (BV) |
|---------------|----------------|---------------|-----------|--|--------|------------------|-------------------------|--------------------|----------------------|
| INTEREST      |                |               |           |  |        |                  |                         |                    |                      |
| 11/28/2022    | 11/28/2022     | 665,000.00    | 04636NAC7 | ASTRAZENECA FINANCE LLC (CALLABLE) CORP  | 0.70%  | 5/28/2024        | 2,327.50                |                    |                      |
| 11/30/2022    | 11/30/2022     | 10,000,000.00 | 912828ZT0 | US TREASURY NOTES                        | 0.25%  | 5/31/2025        | 12,500.00               |                    |                      |
| 11/30/2022    | 11/30/2022     | 600,000.00    | 002824BF6 | ABBOTT LABORATORIES CORP NOTES (CALLABLE | 3.75%  | 11/30/2026       | 11,250.00               |                    |                      |
| 11/30/2022    | 11/30/2022     | 4,425,000.00  | 912828YV6 | US TREASURY NOTES                        | 1.50%  | 11/30/2024       | 33,187.50               |                    |                      |
| 12/1/2022     | 12/1/2022      | 475,000.00    | 427866BF4 | HERSHEY CO CORP NOTES (CALLABLE)         | 0.90%  | 6/1/2025         | 2,137.50                |                    |                      |
| 12/1/2022     | 12/1/2022      | 615,000.00    | 46647PCH7 | JPMORGAN CHASE & CO (CALLABLE) CORP NOTE | 0.82%  | 6/1/2025         | 2,533.80                |                    |                      |
| 12/1/2022     | 12/1/2022      | 770,000.00    | 157432KD6 | CHAFFEY CMTY CLG DIST, CA TXBL GO BONDS  | 1.61%  | 6/1/2023         | 6,225.45                |                    |                      |
| 12/1/2022     | 12/25/2022     | 850,000.00    | 3137BN6G4 | FHMS K053 A2                             | 2.99%  | 12/1/2025        | 2,121.46                |                    |                      |
| 12/1/2022     | 12/25/2022     | 779,183.82    | 3136ARTE8 | FNA 2016-M3 A2                           | 2.70%  | 2/1/2026         | 1,754.46                |                    |                      |
| 12/1/2022     | 12/25/2022     | 58,644.01     | 3137FUZN7 | FHMS KJ30 A1                             | 0.52%  | 1/1/2025         | 25.71                   |                    |                      |
| 12/1/2022     | 12/25/2022     | 16,382.37     | 3137FKK39 | FHMS KP05 A                              | 3.20%  | 7/1/2023         | 43.73                   |                    |                      |
| 12/4/2022     | 12/4/2022      | 2,130,000.00  | 3137EAFA2 | FREDDIE MAC NOTES                        | 0.25%  | 12/4/2023        | 2,662.50                |                    |                      |
| 12/5/2022     | 12/5/2022      | 650,000.00    | 05531FBE2 | TRUIST FINANCIAL CORP NOTES (CALLABLE)   | 3.70%  | 6/5/2025         | 12,025.00               |                    |                      |
| 12/7/2022     | 12/7/2022      | 170,000.00    | 24422EVQ9 | JOHN DEERE CAPITAL CORP CORPORATE NOTES  | 0.45%  | 6/7/2024         | 382.50                  |                    |                      |
| 12/9/2022     | 12/9/2022      | 900,000.00    | 63254ABE7 | NATIONAL AUSTRALIA BK/NY CORPORATE NOTES | 3.90%  | 6/9/2027         | 17,572.50               |                    |                      |
| 12/15/2022    | 12/15/2022     | 3,400,000.00  | 91282CCG4 | US TREASURY N/B NOTES                    | 0.25%  | 6/15/2024        | 4,250.00                |                    |                      |
| 12/15/2022    | 12/15/2022     | 595,000.00    | 14317DAC4 | CARMX 2021-3 A3                          | 0.55%  | 6/15/2026        | 272.71                  |                    |                      |

| Trade<br>Date | Settle<br>Date | Par (\$)     | CUSIP     | Security Description                  | Coupon | Maturity<br>Date | Transact<br>Amount (\$) | Yield<br>at Market | Realized<br>G/L (BV) |
|---------------|----------------|--------------|-----------|---------------------------------------|--------|------------------|-------------------------|--------------------|----------------------|
| INTEREST      |                |              |           |                                       |        |                  |                         |                    |                      |
| 12/15/2022    | 12/15/2022     | 134,053.57   | 44933LAC7 | HART 2021-A A3                        | 0.38%  | 9/15/2025        | 42.45                   |                    |                      |
| 12/15/2022    | 12/15/2022     | 635,000.00   | 14041NGA3 | COMET 2022-A2 A                       | 3.49%  | 5/15/2027        | 1,846.79                |                    |                      |
| 12/15/2022    | 12/15/2022     | 310,000.00   | 14314QAC8 | CARMX 2021-2 A3                       | 0.52%  | 2/17/2026        | 134.33                  |                    |                      |
| 12/15/2022    | 12/15/2022     | 590,000.00   | 50117JAC7 | KCOT 2022-2A A3                       | 4.09%  | 12/15/2026       | 2,010.92                |                    |                      |
| 12/15/2022    | 12/15/2022     | 715,000.00   | 14041NFY2 | COMET 2021-A3 A3                      | 1.04%  | 11/15/2026       | 619.67                  |                    |                      |
| 12/15/2022    | 12/15/2022     | 14,162.87    | 41284UAD6 | HDMOT 2020-A A3                       | 1.87%  | 10/15/2024       | 22.07                   |                    |                      |
| 12/15/2022    | 12/15/2022     | 5,510,000.00 | 91282CBA8 | US TREASURY NOTES                     | 0.12%  | 12/15/2023       | 3,443.75                |                    |                      |
| 12/15/2022    | 12/15/2022     | 480,000.00   | 50117XAE2 | KCOT 2021-2A A3                       | 0.56%  | 11/17/2025       | 224.00                  |                    |                      |
| 12/15/2022    | 12/15/2022     | 290,000.00   | 50117TAC5 | KCOT 2021-1A A3                       | 0.62%  | 8/15/2025        | 149.83                  |                    |                      |
| 12/15/2022    | 12/15/2022     | 125,304.89   | 14315XAC2 | CARMX 2020-1 A3                       | 1.89%  | 12/16/2024       | 197.36                  |                    |                      |
| 12/15/2022    | 12/15/2022     | 50,338.73    | 58769EAC2 | MBALT 2020-B A3                       | 0.40%  | 11/15/2023       | 16.78                   |                    |                      |
| 12/15/2022    | 12/15/2022     | 370,000.00   | 14044CAC6 | COPAR 2021-1 A3                       | 0.77%  | 9/15/2026        | 237.42                  |                    |                      |
| 12/16/2022    | 12/16/2022     | 224,924.20   | 362590AC5 | GMCAR 2020-3 A3                       | 0.45%  | 4/16/2025        | 84.35                   |                    |                      |
| 12/19/2022    | 12/19/2022     | 450,000.00   | 06051GJD2 | BANK OF AMERICA CORP NOTES (CALLABLE) | 1.31%  | 6/19/2026        | 2,967.75                |                    |                      |
| 12/20/2022    | 12/20/2022     | 439,619.83   | 92290BAA9 | VZOT 2020-B A                         | 0.47%  | 2/20/2025        | 172.18                  |                    |                      |
| 12/20/2022    | 12/20/2022     | 391,198.48   | 380144AC9 | GMALT 2021-2 A3                       | 0.34%  | 5/20/2024        | 110.84                  |                    |                      |
| 12/20/2022    | 12/20/2022     | 306,053.17   | 89238EAC0 | TLOT 2021-A A3                        | 0.39%  | 4/22/2024        | 99.47                   |                    |                      |

| Trade<br>Date | Settle<br>Date | Par (\$)       | CUSIP     | Security Description                     | Coupon | Maturity<br>Date | Transact<br>Amount (\$) | Yield<br>at Market | Realized<br>G/L (BV) |
|---------------|----------------|----------------|-----------|--|--------|------------------|-------------------------|--------------------|----------------------|
| INTEREST      |                |                |           |  |        |                  |                         |                    |                      |
| 12/20/2022    | 12/20/2022     | 31,702.68      | 92348TAA2 | VZOT 2020-A A1A                          | 1.85%  | 7/22/2024        | 48.87                   |                    |                      |
| 12/25/2022    | 12/25/2022     | 113,293.26     | 05591RAC8 | BMWLT 2021-1 A3                          | 0.29%  | 1/25/2024        | 27.38                   |                    |                      |
| 12/30/2022    | 12/30/2022     | 475,000.00     | 89236TKC8 | TOYOTA MOTOR CREDIT CORP CORPORATE NOTES | 3.95%  | 6/30/2025        | 9,381.25                |                    |                      |
| 12/31/2022    | 12/31/2022     | 10,000,000.00  | 91282CCJ8 | US TREASURY N/B NOTES                    | 0.87%  | 6/30/2026        | 43,750.00               |                    |                      |
| 12/31/2022    | 12/31/2022     | 1,300,000.00   | 91282CDQ1 | US TREASURY N/B NOTES                    | 1.25%  | 12/31/2026       | 8,125.00                |                    |                      |
| 12/31/2022    | 12/31/2022     | 1,250,000.00   | 91282CEX5 | US TREASURY N/B NOTES                    | 3.00%  | 6/30/2024        | 18,750.00               |                    |                      |
| Total INTER   | EST            | 119,581,688.01 |           |  |        |                  | 510,537.48              |                    | 0.00                 |
| MATURITY      |                |                |           |  |        |                  |                         |                    |                      |
| 11/1/2022     | 11/1/2022      | 60,649.98      | 3137B1BS0 | FHLMC MULTIFAMILY STRUCTURED P           | 2.51%  | 11/1/2022        | 60,776.84               |                    |                      |
| 11/1/2022     | 11/1/2022      | 16,059.64      | 3136ACGJ4 | FANNIEMAE-ACES                           | 2.47%  | 11/1/2022        | 16,093.10               |                    |                      |
| 11/1/2022     | 11/1/2022      | 129,184.45     | 3137B1BS0 | FHLMC MULTIFAMILY STRUCTURED P           | 2.51%  | 11/1/2022        | 129,454.66              |                    |                      |
| 12/1/2022     | 12/1/2022      | 23,937.65      | 3136AEGQ4 | FNA 2013-M7 A2                           | 2.28%  | 12/1/2022        | 23,983.13               |                    |                      |
| 12/1/2022     | 12/1/2022      | 31,712.26      | 3136AEGQ4 | FNA 2013-M7 A2                           | 2.28%  | 12/1/2022        | 31,772.51               |                    |                      |
| Total MATU    | RITY           | 261,543.98     |           |  |        |                  | 262,080.24              |                    | 0.00                 |
| PAYDOWNS      | 5              |                |           |  |        |                  |                         |                    |                      |
| 10/1/2022     | 10/25/2022     | 39,084.44      | 3136AEGQ4 | FNA 2013-M7 A2                           | 2.28%  | 12/1/2022        | 39,084.44               |                    |                      |
| 10/1/2022     | 10/25/2022     | 403.75         | 3137FQ3V3 | FHMS KJ27 A1                             | 2.09%  | 7/1/2024         | 403.75                  |                    |                      |
|               |                |                |           |  |        |                  |                         |                    |                      |

| Trade<br>Date | Settle<br>Date | Par (\$)   | CUSIP     | Security Description           | Coupon | Maturity<br>Date | Transact<br>Amount (\$) | Yield<br>at Market | Realized<br>G/L (BV) |
|---------------|----------------|------------|-----------|--------------------------------|--------|------------------|-------------------------|--------------------|----------------------|
| PAYDOWNS      | 5              |            |           |                                |        |                  |                         |                    |                      |
| 10/1/2022     | 10/25/2022     | 13,718.83  | 3137FUZN7 | FHMS KJ30 A1                   | 0.52%  | 1/1/2025         | 13,718.83               |                    |                      |
| 10/1/2022     | 10/25/2022     | 534,035.36 | 3137B1BS0 | FHLMC MULTIFAMILY STRUCTURED P | 2.51%  | 11/1/2022        | 534,035.36              |                    |                      |
| 10/1/2022     | 10/25/2022     | 100,006.77 | 3136ACGJ4 | FANNIEMAE-ACES                 | 2.47%  | 11/1/2022        | 100,006.77              |                    |                      |
| 10/1/2022     | 10/25/2022     | 923.38     | 3136ARTE8 | FNA 2016-M3 A2                 | 2.70%  | 2/1/2026         | 923.38                  |                    | 31.27                |
| 10/1/2022     | 10/25/2022     | 250,720.83 | 3137B1BS0 | FHLMC MULTIFAMILY STRUCTURED P | 2.51%  | 11/1/2022        | 250,720.83              |                    |                      |
| 10/1/2022     | 10/25/2022     | 47.88      | 3137FKK39 | FHMS KP05 A                    | 3.20%  | 7/1/2023         | 47.88                   |                    |                      |
| 10/1/2022     | 10/25/2022     | 29,502.44  | 3136AEGQ4 | FNA 2013-M7 A2                 | 2.28%  | 12/1/2022        | 29,502.44               |                    |                      |
| 10/15/2022    | 10/15/2022     | 5,162.85   | 41284UAD6 | HDMOT 2020-A A3                | 1.87%  | 10/15/2024       | 5,162.85                |                    |                      |
| 10/15/2022    | 10/15/2022     | 17,715.53  | 58769EAC2 | MBALT 2020-B A3                | 0.40%  | 11/15/2023       | 17,715.53               |                    |                      |
| 10/15/2022    | 10/15/2022     | 14,742.65  | 14315XAC2 | CARMX 2020-1 A3                | 1.89%  | 12/16/2024       | 14,742.65               |                    |                      |
| 10/16/2022    | 10/16/2022     | 21,054.14  | 362590AC5 | GMCAR 2020-3 A3                | 0.45%  | 4/16/2025        | 21,054.14               |                    |                      |
| 10/20/2022    | 10/20/2022     | 31,284.06  | 362569AC9 | GMALT 2020-3 A3                | 0.45%  | 8/21/2023        | 31,284.06               |                    |                      |
| 10/20/2022    | 10/20/2022     | 47,101.69  | 380144AC9 | GMALT 2021-2 A3                | 0.34%  | 5/20/2024        | 47,101.69               |                    |                      |
| 10/20/2022    | 10/20/2022     | 79,840.51  | 92290BAA9 | VZOT 2020-B A                  | 0.47%  | 2/20/2025        | 79,840.51               |                    |                      |
| 10/20/2022    | 10/20/2022     | 9,612.72   | 92348TAA2 | VZOT 2020-A A1A                | 1.85%  | 7/22/2024        | 9,612.72                |                    |                      |
| 10/25/2022    | 10/25/2022     | 23,823.25  | 05591RAC8 | BMWLT 2021-1 A3                | 0.29%  | 1/25/2024        | 23,823.25               |                    |                      |
| 11/1/2022     | 11/25/2022     | 45.30      | 3137FKK39 | FHMS KP05 A                    | 3.20%  | 7/1/2023         | 45.30                   |                    |                      |

| Trade<br>Date | Settle<br>Date | Par (\$)  | CUSIP     | Security Description | Coupon | Maturity<br>Date | Transact<br>Amount (\$) | Yield<br>at Market | Realized<br>G/L (BV) |
|---------------|----------------|-----------|-----------|----------------------|--------|------------------|-------------------------|--------------------|----------------------|
| PAYDOWNS      | i              |           |           |                      |        |                  |                         |                    |                      |
| 11/1/2022     | 11/25/2022     | 51,008.29 | 3136ARTE8 | FNA 2016-M3 A2       | 2.70%  | 2/1/2026         | 51,008.29               |                    | 1,727.51             |
| 11/1/2022     | 11/25/2022     | 27,147.04 | 3136AEGQ4 | FNA 2013-M7 A2       | 2.28%  | 12/1/2022        | 27,147.04               |                    |                      |
| 11/1/2022     | 11/25/2022     | 4,790.32  | 3137FQ3V3 | FHMS KJ27 A1         | 2.09%  | 7/1/2024         | 4,790.32                |                    |                      |
| 11/1/2022     | 11/25/2022     | 873.12    | 3137FUZN7 | FHMS KJ30 A1         | 0.52%  | 1/1/2025         | 873.12                  |                    |                      |
| 11/1/2022     | 11/25/2022     | 20,491.64 | 3136AEGQ4 | FNA 2013-M7 A2       | 2.28%  | 12/1/2022        | 20,491.64               |                    |                      |
| 11/15/2022    | 11/15/2022     | 946.43    | 44933LAC7 | HART 2021-A A3       | 0.38%  | 9/15/2025        | 946.43                  |                    |                      |
| 11/15/2022    | 11/15/2022     | 17,973.15 | 58769EAC2 | MBALT 2020-B A3      | 0.40%  | 11/15/2023       | 17,973.15               |                    |                      |
| 11/15/2022    | 11/15/2022     | 4,500.89  | 41284UAD6 | HDMOT 2020-A A3      | 1.87%  | 10/15/2024       | 4,500.89                |                    |                      |
| 11/15/2022    | 11/15/2022     | 13,612.45 | 14315XAC2 | CARMX 2020-1 A3      | 1.89%  | 12/16/2024       | 13,612.45               |                    |                      |
| 11/16/2022    | 11/16/2022     | 18,377.29 | 362590AC5 | GMCAR 2020-3 A3      | 0.45%  | 4/16/2025        | 18,377.29               |                    |                      |
| 11/20/2022    | 11/20/2022     | 9,244.90  | 92348TAA2 | VZOT 2020-A A1A      | 1.85%  | 7/22/2024        | 9,244.90                |                    |                      |
| 11/20/2022    | 11/20/2022     | 74,497.51 | 92290BAA9 | VZOT 2020-B A        | 0.47%  | 2/20/2025        | 74,497.51               |                    |                      |
| 11/20/2022    | 11/20/2022     | 33,946.83 | 89238EAC0 | TLOT 2021-A A3       | 0.39%  | 4/22/2024        | 33,946.83               |                    |                      |
| 11/20/2022    | 11/20/2022     | 46,696.01 | 380144AC9 | GMALT 2021-2 A3      | 0.34%  | 5/20/2024        | 46,696.01               |                    |                      |
| 11/20/2022    | 11/20/2022     | 12,044.45 | 362569AC9 | GMALT 2020-3 A3      | 0.45%  | 8/21/2023        | 12,044.45               |                    |                      |
| 11/25/2022    | 11/25/2022     | 21,868.08 | 05591RAC8 | BMWLT 2021-1 A3      | 0.29%  | 1/25/2024        | 21,868.08               |                    |                      |
| 12/1/2022     | 12/25/2022     | 16,382.37 | 3137FKK39 | FHMS KP05 A          | 3.20%  | 7/1/2023         | 16,382.37               |                    |                      |

| Trade<br>Date | Settle<br>Date | Par (\$)     | CUSIP     | Security Description         | Coupon | Maturity<br>Date | Transact<br>Amount (\$) | Yield<br>at Market | Realized<br>G/L (BV) |
|---------------|----------------|--------------|-----------|------------------------------|--------|------------------|-------------------------|--------------------|----------------------|
| PAYDOWNS      | 5              |              |           |                              |        |                  |                         |                    |                      |
| 12/1/2022     | 12/25/2022     | 29,750.76    | 3136ARTE8 | FNA 2016-M3 A2               | 2.70%  | 2/1/2026         | 29,750.76               |                    | 1,007.57             |
| 12/1/2022     | 12/25/2022     | 19,781.55    | 3137FUZN7 | FHMS KJ30 A1                 | 0.52%  | 1/1/2025         | 19,781.55               |                    |                      |
| 12/15/2022    | 12/15/2022     | 11,396.31    | 14314QAC8 | CARMX 2021-2 A3              | 0.52%  | 2/17/2026        | 11,396.31               |                    |                      |
| 12/15/2022    | 12/15/2022     | 12,746.74    | 14315XAC2 | CARMX 2020-1 A3              | 1.89%  | 12/16/2024       | 12,746.74               |                    |                      |
| 12/15/2022    | 12/15/2022     | 7,909.73     | 44933LAC7 | HART 2021-A A3               | 0.38%  | 9/15/2025        | 7,909.73                |                    |                      |
| 12/15/2022    | 12/15/2022     | 3,968.13     | 41284UAD6 | HDMOT 2020-A A3              | 1.87%  | 10/15/2024       | 3,968.13                |                    |                      |
| 12/15/2022    | 12/15/2022     | 19,848.66    | 58769EAC2 | MBALT 2020-B A3              | 0.40%  | 11/15/2023       | 19,848.66               |                    |                      |
| 12/16/2022    | 12/16/2022     | 18,598.13    | 362590AC5 | GMCAR 2020-3 A3              | 0.45%  | 4/16/2025        | 18,598.13               |                    |                      |
| 12/20/2022    | 12/20/2022     | 36,547.51    | 89238EAC0 | TLOT 2021-A A3               | 0.39%  | 4/22/2024        | 36,547.51               |                    |                      |
| 12/20/2022    | 12/20/2022     | 8,083.02     | 92348TAA2 | VZOT 2020-A A1A              | 1.85%  | 7/22/2024        | 8,083.02                |                    |                      |
| 12/20/2022    | 12/20/2022     | 42,768.00    | 380144AC9 | GMALT 2021-2 A3              | 0.34%  | 5/20/2024        | 42,768.00               |                    |                      |
| 12/20/2022    | 12/20/2022     | 60,461.35    | 92290BAA9 | VZOT 2020-B A                | 0.47%  | 2/20/2025        | 60,461.35               |                    |                      |
| 12/25/2022    | 12/25/2022     | 20,956.21    | 05591RAC8 | BMWLT 2021-1 A3              | 0.29%  | 1/25/2024        | 20,956.21               |                    |                      |
| Total PAYD    | OWNS           | 1,886,043.25 |           |                              |        |                  | 1,886,043.25            |                    | 2,766.35             |
| SELL          |                |              |           |                              |        |                  |                         |                    |                      |
| 10/6/2022     | 10/11/2022     | 625,000.00   | 23341VZT1 | DNB BANK ASA/NY LT CD        | 2.04%  | 12/2/2022        | 628,241.61              |                    | -1,397.97            |
| 10/12/2022    | 10/14/2022     | 1,235,000.00 | 040654XT7 | AZ TRAN BOARD TXBL REV BONDS | 1.79%  | 7/1/2023         | 1,218,779.13            |                    | -22,563.45           |
|               |                |              |           |                              |        |                  |                         |                    |                      |

| Trade<br>Date | Settle<br>Date | Par (\$)     | CUSIP     | Security Description                    | Coupon | Maturity<br>Date | Transact<br>Amount (\$) | Yield<br>at Market | Realized<br>G/L (BV) |
|---------------|----------------|--------------|-----------|---|--------|------------------|-------------------------|--------------------|----------------------|
| SELL          |                |              |           |   |        |                  |                         |                    |                      |
| 11/2/2022     | 11/3/2022      | 1,000,000.00 | 3135G05G4 | FANNIE MAE NOTES                        | 0.25%  | 7/10/2023        | 970,314.72              |                    | -30,380.81           |
| 11/3/2022     | 11/7/2022      | 775,000.00   | 91282CDA6 | US TREASURY NOTES                       | 0.25%  | 9/30/2023        | 744,505.00              |                    | -30,505.84           |
| 11/8/2022     | 11/10/2022     | 850,000.00   | 91282CDD0 | US TREASURY N/B NOTES                   | 0.37%  | 10/31/2023       | 814,494.30              |                    | -34,393.96           |
| 12/6/2022     | 12/8/2022      | 475,000.00   | 605581MY0 | MS ST TXBL GO BONDS                     | 0.42%  | 11/1/2023        | 457,236.77              |                    | -17,969.25           |
| 12/13/2022    | 12/15/2022     | 770,000.00   | 157432KD6 | CHAFFEY CMTY CLG DIST, CA TXBL GO BONDS | 1.61%  | 6/1/2023         | 759,342.30              |                    | -15,051.03           |
| 12/20/2022    | 12/21/2022     | 3,450,000.00 | 91282CAW1 | US TREASURY NOTES                       | 0.25%  | 11/15/2023       | 3,319,461.25            |                    | -132,384.51          |
| Total SELL    |                | 9,180,000.00 |           |   |        |                  | 8,912,375.08            |                    | -284,646.82          |

#### **Important Disclosures**

This material is for general information purposes only and is not intended to provide specific advice or a specific recommendation, as it was prepared without regard to any specific objectives or financial circumstances.

Investment advisory services are provided by PFM Asset Management LLC ("PFMAM"), an investment adviser registered with the U.S. Securities and Exchange Commission and a subsidiary of U.S. Bancorp Asset Management, Inc. ("USBAM"). USBAM is a subsidiary of U.S. Bank National Association ("U.S. Bank"). U.S. Bank is a separate entity and subsidiary of U.S. Bancorp. U.S. Bank is not responsible for and does not guarantee the products, services or performance of PFMAM. The information contained is not an offer to purchase or sell any securities. Additional applicable regulatory information is available upon request.

PFMAM professionals have exercised reasonable professional care in the preparation of this performance report. Information in this report is obtained from sources external to PFMAM and is generally believed to be reliable and available to the public; however, we cannot guarantee its accuracy, completeness or suitability. We rely on the client's custodian for security holdings and market values. Transaction dates reported by the custodian may differ from money manager statements. While efforts are made to ensure the data contained herein is accurate and complete, we disclaim all responsibility for any errors that may occur. References to particular issuers are for illustrative purposes only and are not intended to be recommendations or advice regarding such issuers. Fixed income manager and index characteristics are gathered from external sources. When average credit quality is not available, it is estimated by taking the market value weights of individual credit tiers on the portion of the strategy rated by a NRSRO.

It is not possible to invest directly in an index. The index returns shown throughout this material do not represent the results of actual trading of investor assets. Third-party providers maintain the indices shown and calculate the index levels and performance shown or discussed. Index returns do not reflect payment of any sales charges or fees an investor would pay to purchase the securities they represent. The imposition of these fees and charges would cause investment performance to be lower than the performance shown.

The views expressed within this material constitute the perspective and judgment of PFMAM at the time of distribution and are subject to change. Any forecast, projection, or prediction of the market, the economy, economic trends, and equity or fixed-income markets are based upon certain assumptions and current opinion as of the date of issue and are also subject to change. Some, but not all assumptions are noted in the report. Assumptions may or may not be proven correct as actual events occur, and results may depend on events outside of your or our control. Changes in assumptions may have a material effect on results. Opinions and data presented are not necessarily indicative of future events or expected performance.

For more information regarding PFMAM's services or entities, please visit www.pfmam.com.

© 2022 PFM Asset Management LLC. Further distribution is not permitted without prior written consent.

#### **Important Disclosures**

- Market values that include accrued interest are derived from closing bid prices as of the last business day of the month as supplied by Refinitiv, Bloomberg, or Telerate. Where prices are not available from generally recognized sources, the securities are priced using a yield-based matrix system to arrive at an estimated market value.
- In accordance with generally accepted accounting principles, information is presented on a trade date basis; forward settling purchases are included in the monthly balances, and forward settling sales are excluded.
- Performance is presented in accordance with the CFA Institute's Global Investment Performance Standards (GIPS). Unless otherwise noted, performance is shown gross of fees. Quarterly returns are presented on an unannualized basis. Returns for periods greater than one year are presented on an annualized basis. Past performance is not indicative of future returns.
- Bank of America/Merrill Lynch Indices provided by Bloomberg Financial Markets.
- Money market fund/cash balances are included in performance and duration computations.
- Standard & Poor's is the source of the credit ratings. Distribution of credit rating is exclusive of money market fund/LGIP holdings.
- Callable securities in the portfolio are included in the maturity distribution analysis to their stated maturity date, although, they may be called prior to maturity.
- MBS maturities are represented by expected average life.

#### Glossary

- Accrued Interest: Interest that is due on a bond or other fixed income security since the last interest payment was made.
- Agencies: Federal agency securities and/or Government-sponsored enterprises.
- Amortized Cost: The original cost of the principal of the security is adjusted for the amount of the periodic reduction of any discount or premium from the purchase date until the date of the report. Discount or premium with respect to short-term securities (those with less than one year to maturity at time of issuance) is amortized on a straight line basis. Such discount or premium with respect to longer-term securities is amortized using the constant yield basis.
- Asset-Backed Security: A financial instrument collateralized by an underlying pool of assets usually ones that generate a cash flow from debt, such as loans, leases, credit card balances, and receivables.
- Bankers' Acceptance: A draft or bill or exchange accepted by a bank or trust company. The accepting institution guarantees payment of the bill as well as the insurer.
- Commercial Paper: An unsecured obligation issued by a corporation or bank to finance its short-term credit needs, such as accounts receivable and inventory.
- Contribution to Total Return: The weight of each individual security multiplied by its return, then summed for each sector to determine how much each sector added or subtracted from the overall portfolio performance.
- Effective Duration: A measure of the sensitivity of a security's price to a change in interest rates, stated in years.
- Effective Yield: The total yield an investor receives in relation to the nominal yield or coupon of a bond. Effective yield takes into account the power of compounding on investment returns, while nominal yield does not.
- FDIC: Federal Deposit Insurance Corporation. A federal agency that insures bank deposits to a specified amount.
- Interest Rate: Interest per year divided by principal amount and expressed as a percentage.
- Market Value: The value that would be received or paid for an investment in an orderly transaction between market participants at the measurement date.
- Maturity: The date upon which the principal or stated value of an investment becomes due and payable.
- Negotiable Certificates of Deposit: A CD with a very large denomination, usually \$1 million or more, that can be traded in secondary markets.
- Par Value: The nominal dollar face amount of a security.
- Pass-through Security: A security representing pooled debt obligations that passes income from debtors to its shareholders. The most common type is the mortgage-backed security.

#### Glossary

- Repurchase Agreements: A holder of securities sells these securities to an investor with an agreement to repurchase them at a fixed price on a fixed date.
- Settle Date: The date on which the transaction is settled and monies/securities are exchanged. If the settle date of the transaction (i.e., coupon payments and maturity proceeds) occurs on a non-business day, the funds are exchanged on the next business day.
- Supranational: A multinational union or association in which member countries cede authority and sovereignty on at least some internal matters to the group, whose decisions are binding on its members.
- Trade Date: The date on which the transaction occurred; however, the final consummation of the security transaction and payment has not yet taken place.
- Unsettled Trade: A trade which has been executed; however, the final consummation of the security transaction and payment has not yet taken place.
- U.S. Treasury: The department of the U.S. government that issues Treasury securities.
- Yield: The rate of return based on the current market value, the annual interest receipts, maturity value, and the time period remaining until maturity, stated as a percentage on an annualized basis.
- YTM at Cost: The yield to maturity at cost is the expected rate of return based on the original cost, the annual interest receipts, maturity value, and the time period from purchase date to maturity, stated as a percentage on an annualized basis.
- YTM at Market: The yield to maturity at market is the rate of return based on the current market value, the annual interest receipts, maturity value, and the time period remaining until maturity, stated as a percentage on an annualized basis.



### PMIA/LAIF Performance Report as of 01/18/23



#### PMIA Average Monthly Effective Yields<sup>(1)</sup>

December

November

October

#### Quarterly Performance Quarter Ended 12/31/22



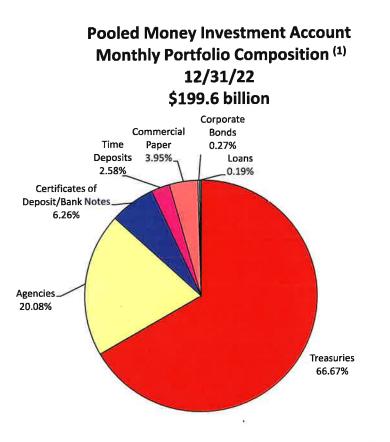


Chart does not include \$3,466,000.00 in mortgages, which equates to 0.002%. Percentages may not total 100% due to rounding.

#### Daily rates are now available here. View PMIA Daily Rates

Notes: The apportionment rate includes interest earned on the CalPERS Supplemental Pension Payment pursuant to Government Code 20825 (c)(1) and interest earned on the Wildfire Fund loan pursuant to Public Utility Code 3288 (a).