

Customer Service PO Box 11813 Harrisburg, PA 17108-1813

CITY OF HAYWARD

ACCOUNT STATEMENT

For the Month Ending **February 29, 2016**

Client Management Team

Monique Spyke Director

50 California Street, Suite 2300 San Francisco, CA 94111 415-982-5544 spykem@pfm.com

Robert Cheddar, CFA

Managing Director/Senior Portfolio Manager One Keystone Plaza, Suite 300 Harrisburg, PA 17101 717-231-6202 cheddarr@pfm.com

Contents

Cover/Disclosures Summary Statement Individual Accounts

Accounts included in Statement

35310000

CITY OF HAYWARD TRACY VESELY 777 B ST HAYWARD, CA 94541

CITY OF HAYWARD

Online Access http

http://www.pfm.com

Customer Service 1-717-232-2723

.pfm.com



Important Disclosures

Important Disclosures

This statement is for general information purposes only and is not intended to provide specific advice or recommendations. PFM Asset Management LLC ("PFM") is an investment advisor registered with the Securities and Exchange Commission, and is required to maintain a written disclosure statement of our background and business experience. If you would like to receive a copy of our current disclosure statement, please contact Service Operations at the address below.

Proxy Voting PFM does not normally receive proxies to vote on behalf of its clients. However, it does on occasion receive consent requests. In the event a consent request is received the portfolio manager contacts the client and then proceeds according to their instructions. PFM's Proxy Voting Policy is available upon request by contacting Service Operations at the address below.

Questions About an Account PFM's monthly statement is intended to detail our investment advisory activity as well as the activity of any accounts held by clients in pools that are managed by PFM. The custodian bank maintains the control of assets and executes (i.e., settles) all investment transactions. The custodian statement is the official record of security and cash holdings and transactions. PFM recognizes that clients may use these reports to facilitate record keeping and that the custodian bank statement and the PFM statement should be reconciled and differences resolved. Many custodians use a settlement date basis which may result in the need to reconcile due to a timing difference. Account Control PFM does not have the authority to withdraw funds from or deposit funds to the custodian. Our clients retain responsibility for their internal accounting policies; implementing and enforcing internal controls and generating ledger entries or otherwise recording transactions. Market Value Generally, PFM's market prices are derived from closing bid prices as of the last business day of the month as supplied by Interactive Data, Bloomberg or Telerate. Where prices are not available from generally recognized sources the securities are priced using a vield-based matrix system to arrive at an estimated market value. Prices that fall between data points are interpolated. Non-negotiable FDIC-insured bank certificates of deposit are priced at par. Although PFM believes the prices to be reliable, the values of the securities do not always represent the prices at which the securities could have been bought or sold. Explanation of the valuation methods for money market and TERM funds is contained in the appropriate fund information statement.

Amortized Cost The original cost of the principal of the security is adjusted for the amount of the periodic reduction of any discount or premium from the purchase date until the date of the report. Discount or premium with respect to short term securities (those with less than one year to maturity at time of issuance) is amortized on a straightline basis. Such discount or premium with respect to longer term securities is amortized using the constant yield basis. Tax Reporting Cost data and realized gains / losses are provided for informational purposes only. Please review for accuracy and consult your tax advisor to determine the tax consequences of your security transactions. PFM does not report such information to the IRS or other taxing authorities and is not responsible for the accuracy of such information that may be required to be reported to federal, state or other taxing authorities. Financial Situation In order to better serve you, PFM should be promptly notified of any material change in your investment objective or financial situation.

Callable Securities Securities subject to redemption prior to maturity may be redeemed in whole or in part before maturity, which could affect the yield represented.

Portfolio The securities in this portfolio, including shares of mutual funds, are not guaranteed or otherwise protected by PFM, the FDIC (except for certain non-negotiable certificates of deposit) or any government agency. Investment in securities involves risks, including the possible loss of the amount invested.

Rating Information provided for ratings is based upon a good faith inquiry of selected sources, but its accuracy and completeness cannot be guaranteed. Shares of some money market and TERM funds are marketed through representatives of PFM's wholly owned subsidiary, PFM Fund Distributors, Inc. PFM Fund Distributors, Inc. PFM Fund Distributors, Inc. is registered with the SEC as a broker/dealer and is a member of the Financial Industry Regulatory Authority ("FINRA") and the Municipal Securities Rulemaking Board ("MSRB"). You may reach the FINRA by calling the FINRA Regulator Public Disclosure Hotline at 1-888-289-9999 or at the FINRA Regulation Internet website address www.nasd.com. A brochure describing the FINRA Regulation public Disclosure Program is also available from the FINRA upon request.

Key Terms and Definitions

Dividends on money market funds consist of interest earned, plus any discount ratably amortized to the date of maturity, plus all realized gains and losses on the sale of securities prior to maturity, less ratable amortization of any premium and all accrued expenses to the fund. Dividends are accrued daily and may be paid either monthly or quarterly. The monthly earnings on this statement represent the estimated dividend accrued for the month for any program that distributes earnings on a quarterly basis. There is no guarantee that the estimated amount will be paid on the actual distribution date.

Current Yield is the net change, exclusive of capital changes and income other than investment income, in the value of a hypothetical fund account with a balance of one share over the seven-day base period including the statement date, expressed as a percentage of the value of one share (normally \$1.00 per share) at the beginning of the seven-day period. This resulting net change in account value is then annualized by multiplying it by 365 and dividing the result by 7. The yields quoted should not be considered a representation of the yield of the fund in the future, since the yield is not fixed.

Average maturity represents the average maturity of all securities and investments of a portfolio, determined by multiplying the par or principal value of each security or investment by its maturity (days or years), summing the products, and dividing the sum by the total principal value of the portfolio. The stated maturity date of mortgage backed or callable securities are used in this statement. However the actual maturity of these securities could vary depending on the level or prepayments on the underlying mortgages or whether a callable security has or is still able to be called.

Monthly distribution yield represents the net change in the value of one share (normally \$1.00 per share) resulting from all dividends declared during the month by a fund expressed as a percentage of the value of one share at the beginning of the month. This resulting net change is then annualized by multiplying it by 365 and dividing it by the number of calendar days in the month.

YTM at Cost The yield to maturity at cost is the expected rate of return, based on the original cost, the annual interest receipts, maturity value and the time period from purchase date to maturity, stated as a percentage, on an annualized basis.

YTM at Market The yield to maturity at market is the rate of return, based on the current market value, the annual interest receipts, maturity value and the time period remaining until maturity, stated as a percentage, on an annualized basis.

Managed Account A portfolio of investments managed discretely by PFM according to the client's specific investment policy and requirements. The investments are directly owned by the client and held by the client's custodian.

Unsettled Trade A trade which has been executed however the final consummation of the security transaction and payment has not yet taken place.

Please review the detail pages of this statement carefully. If you think your statement is wrong, missing account information, or if you need more information about a transaction, please contact PFM within 60 days of receipt. If you have other concerns or questions regarding your account you should contact a member of your client management team or PFM Service Operations at the address below.

PFM Asset Management LLC Attn: Service Operations One Keystone Plaza, Suite 300 N. Front & Market Sts Harrisburg, PA 17101



Managed Account Summary Statement

For the Month Ending February 29, 2016

CITY OF HAYWARD - 35310000

Transaction Summary - Managed Account		Cash Transactions Summary - Manage	ed Account
Opening Market Value	\$121,389,773.14	Maturities/Calls	0.00
Maturities/Calls	(67,527.02)	Sale Proceeds	14,025,332.95
Principal Dispositions	(13,977,490.62)	Coupon/Interest/Dividend Income	37,645.10
Principal Acquisitions	14,084,936.19	Principal Payments	67,527.02
		Security Purchases	(14,096,604.05)
Unsettled Trades	0.00	Net Cash Contribution	(33,901.02)
Change in Current Value	43,223.67	Reconciling Transactions	0.00
Closing Market Value	\$121,472,915.36	-	

Earnings Reconciliation (Cash Basis) - Managed Account		Cash Balance	
Interest/Dividends/Coupons Received	85,487.43	Closing Cash Balance	\$0.00
Less Purchased Interest Related to Interest/Coupons	(11,667.86)		
Plus Net Realized Gains/Losses	68,944.96		
Total Cash Basis Earnings	\$142,764.53		
Earnings Reconciliation (Accrual Basis)	Total		
Ending Amortized Value of Securities	121,257,166.83		
Ending Accrued Interest	278,416.12		
Plus Proceeds from Sales	14,025,332.95		
Plus Proceeds of Maturities/Calls/Principal Payments	67,527.02		
Plus Coupons/Dividends Received	37,645.10		
Less Cost of New Purchases	(14,096,604.05)		
Less Beginning Amortized Value of Securities	(121,159,955.75)		
Less Beginning Accrued Interest	(245,649.26)		
Total Accrual Basis Earnings	\$163,878.96		





Portfolio Summary and Statistics

For the Month Ending February 29, 2016

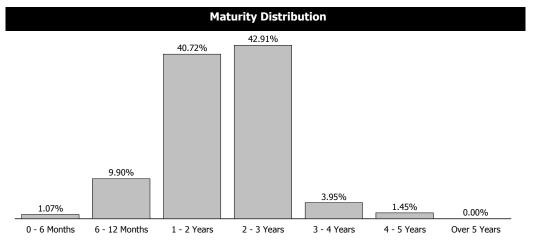
CITY OF HAYWARD - 35310000

Acc	ount Summary		
Description	Par Value	Market Value	Percent
U.S. Treasury Bond / Note	60,305,000.00	60,472,605.07	49.79
Supra-National Agency Bond / Note	1,010,000.00	1,008,673.87	0.83
Municipal Bond / Note	1,905,000.00	1,910,800.80	1.57
Federal Agency Collateralized Mortgage	7,813,517.02	7,835,595.13	6.45
Obligation			
Federal Agency Bond / Note	44,055,000.00	44,294,557.10	36.46
Corporate Note	5,200,000.00	5,199,611.80	4.28
Asset-Backed Security / Collateralized	748,909.32	751,071.59	0.62
Mortgage Obligation			
Managed Account Sub-Total	121,037,426.34	121,472,915.36	100.00%
Accrued Interest		278,416.12	
Total Portfolio	121,037,426.34	121,751,331.48	

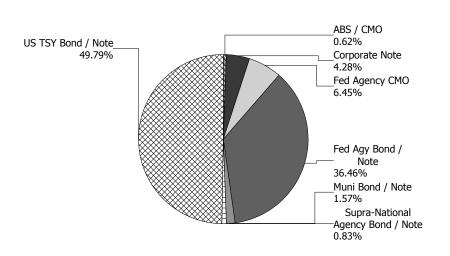
Unsettled Trades



0.00



Sector Allocation



Characteristics	
Yield to Maturity at Cost	0.92%
Yield to Maturity at Market	0.87%
Duration to Worst	1.84
Weighted Average Days to Maturity	691





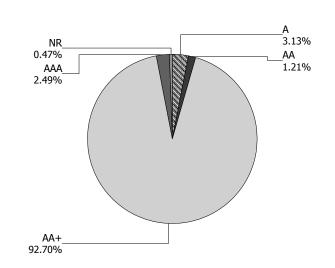
Managed Account Issuer Summary

For the Month Ending February 29, 2016

CITY OF HAYWARD - 35310000

Issuer Sum	nmary	
	Market Value	
Issuer	of Holdings	Percent
BANK OF NEW YORK CO INC	1,053,074.40	0.87
CA EARTHQUAKE AUTH TXBL REV BOND	441,464.90	0.36
EXXON MOBIL CORP	1,397,677.40	1.15
FANNIE MAE	24,387,589.81	20.08
FEDERAL HOME LOAN BANKS	21,077,520.88	17.35
FORD CREDIT AUTO OWNER TRUST	751,071.59	0.62
FREDDIE MAC	5,022,336.04	4.13
INTL BANK OF RECONSTRUCTION AND DEV	1,008,673.87	0.83
ORANGE COUNTY, CA	1,035,517.50	0.85
STATE OF CONNECTICUT	433,818.40	0.36
TENNESSEE VALLEY AUTHORITY NOTES	1,642,705.50	1.35
THE WALT DISNEY CORPORATION	1,501,005.00	1.24
UNITED STATES TREASURY	60,472,605.07	49.78
WELLS FARGO & COMPANY	1,247,855.00	1.03
Total	\$121,472,915.36	100.00%

Credit Quality (S&P Ratings)







For the Month Ending February 29, 2016

CITY OF HAYWARD - 35310000

Security Type/Description Dated Date/Coupon/Maturity	CUSIP	Par	S&P Rating	Moody's Rating	Trade Date	Settle Date	Original Cost	YTM at Cost	Accrued Interest	Amortized Cost	Market Value
U.S. Treasury Bond / Note											
US TREASURY NOTES DTD 01/03/2012 0.875% 12/31/2016	912828RX0	1,000,000.00	AA+	Aaa	12/05/14	12/09/14	1,003,750.00	0.69	1,466.35	1,001,521.88	1,001,719.00
US TREASURY NOTES DTD 03/31/2012 1.000% 03/31/2017	912828SM3	2,705,000.00	AA+	Aaa	10/02/14	10/06/14	2,718,208.01	0.80	11,307.79	2,710,786.10	2,713,031.15
US TREASURY NOTES DTD 03/31/2012 1.000% 03/31/2017	912828SM3	3,450,000.00	AA+	Aaa	03/19/14	03/21/14	3,457,951.17	0.92	14,422.13	3,452,867.43	3,460,243.05
US TREASURY NOTES DTD 04/30/2012 0.875% 04/30/2017	912828550	7,500,000.00	AA+	Aaa	05/04/15	05/04/15	7,538,671.88	0.61	21,995.19	7,522,700.78	7,512,892.50
US TREASURY NOTES DTD 05/31/2012 0.625% 05/31/2017	912828SY7	4,450,000.00	AA+	Aaa	06/02/14	06/03/14	4,425,316.41	0.81	6,991.12	4,439,627.63	4,443,396.20
US TREASURY NOTES DTD 07/02/2012 0.750% 06/30/2017	912828TB6	2,800,000.00	AA+	Aaa	10/30/14	11/03/14	2,797,156.25	0.79	3,519.23	2,798,569.31	2,800,218.40
US TREASURY NOTES DTD 07/31/2012 0.500% 07/31/2017	912828TG5	820,000.00	AA+	Aaa	07/01/14	07/07/14	808,628.91	0.96	337.91	814,702.38	816,956.98
US TREASURY NOTES DTD 07/31/2012 0.500% 07/31/2017	912828TG5	1,115,000.00	AA+	Aaa	02/06/15	02/10/15	1,105,679.30	0.84	459.48	1,109,632.85	1,110,862.24
US TREASURY NOTES DTD 07/31/2012 0.500% 07/31/2017	912828TG5	2,750,000.00	AA+	Aaa	02/02/15	02/04/15	2,741,298.83	0.63	1,133.24	2,745,028.11	2,739,794.75
US TREASURY NOTES DTD 08/31/2012 0.625% 08/31/2017	912828TM2	7,500,000.00	AA+	Aaa	05/04/15	05/04/15	7,478,027.34	0.75	127.38	7,485,802.50	7,483,590.00
US TREASURY NOTES DTD 09/30/2010 1.875% 09/30/2017	912828PA2	1,190,000.00	AA+	Aaa	09/02/14	09/04/14	1,219,842.97	1.04	9,327.36	1,205,492.00	1,210,313.30
US TREASURY NOTES DTD 01/31/2013 0.875% 01/31/2018	912828UJ7	1,850,000.00	AA+	Aaa	12/29/14	12/31/14	1,831,210.94	1.21	1,334.13	1,838,239.40	1,852,817.55
US TREASURY NOTES DTD 04/01/2013 0.750% 03/31/2018	912828UU2	825,000.00	AA+	Aaa	03/26/15	03/27/15	819,038.09	0.99	2,586.58	820,859.09	824,097.45
US TREASURY NOTES DTD 04/01/2013 0.750% 03/31/2018	912828UU2	2,125,000.00	AA+	Aaa	03/26/15	03/27/15	2,109,560.55	1.00	6,662.40	2,114,276.32	2,122,675.25





For the Month Ending February 29, 2016

CITY OF HAYWARD - 35310000

Security Type/Description Dated Date/Coupon/Maturity	CUSIP	Par	S&P Rating	Moody's Rating	Trade Date	Settle Date	Original Cost	YTM at Cost	Accrued Interest	Amortized Cost	Market Value
U.S. Treasury Bond / Note											
US TREASURY NOTES DTD 04/30/2013 0.625% 04/30/2018	912828UZ1	1,100,000.00	AA+	Aaa	04/28/15	04/30/15	1,091,148.44	0.90	2,304.26	1,093,589.50	1,095,444.90
US TREASURY NOTES DTD 05/31/2013 1.000% 05/31/2018	912828VE7	5,000,000.00	AA+	Aaa	05/04/15	05/04/15	4,999,804.69	1.00	12,568.31	4,999,862.35	5,018,750.00
US TREASURY NOTES DTD 05/31/2013 1.000% 05/31/2018	912828VE7	6,000,000.00	AA+	Aaa	12/28/15	12/30/15	5,970,234.38	1.21	15,081.97	5,972,298.78	6,022,500.00
US TREASURY NOTES DTD 07/31/2013 1.375% 07/31/2018	912828VQ0	400,000.00	AA+	Aaa	07/01/15	07/06/15	403,218.75	1.11	453.30	402,545.11	405,281.20
US TREASURY NOTES DTD 09/30/2011 1.375% 09/30/2018	912828RH5	5,225,000.00	AA+	Aaa	10/08/15	10/09/15	5,291,945.31	0.94	30,033.04	5,283,198.92	5,296,028.65
US TREASURY NOTES DTD 12/31/2013 1.500% 12/31/2018	912828A75	2,500,000.00	AA+	Aaa	12/01/15	12/04/15	2,521,191.40	1.22	6,284.34	2,519,562.70	2,541,992.50
Security Type Sub-Total		60,305,000.00					60,331,883.62	0.89	148,395.51	60,331,163.14	60,472,605.07
Supra-National Agency Bond / Not	e										
INTL BANK OF RECON AND DEV GLOBAL NOTES DTD 04/30/2015 1.000% 06/15/2018	459058EJ8	1,010,000.00	AAA	Aaa	04/22/15	04/30/15	1,008,272.90	1.06	2,132.22	1,008,727.78	1,008,673.87
Security Type Sub-Total		1,010,000.00					1,008,272.90	1.06	2,132.22	1,008,727.78	1,008,673.87
Municipal Bond / Note											
ORANGE CNTY, CA TXBL REV PO BONDS DTD 01/13/2015 0.780% 05/02/2016	68428LDJ0	1,035,000.00	AA	NR	01/09/15	01/13/15	1,035,000.00	0.78	627.90	1,035,000.00	1,035,517.50
CA EARTHQUAKE AUTH TXBL REV BONDS DTD 11/06/2014 1.194% 07/01/2016	13017HAC0	250,000.00	NR	A3	10/29/14	11/06/14	250,000.00	1.19	497.50	250,000.00	250,332.50
CA EARTHQUAKE AUTH TXBL REV BONDS DTD 11/06/2014 1.824% 07/01/2017	13017HAD8	190,000.00	NR	A3	10/29/14	11/06/14	190,000.00	1.82	577.60	190,000.00	191,132.40
CT ST TXBL GO BONDS DTD 03/25/2015 1.422% 03/15/2018	20772JZJ4	430,000.00	AA	Aa3	03/13/15	03/25/15	430,000.00	1.42	2,819.51	430,000.00	433,818.40





For the Month Ending February 29, 2016

CITY OF HAYWARD - 35310000

Security Type/Description Dated Date/Coupon/Maturity	CUSIP	Par	S&P Rating	Moody's Rating	Trade Date	Settle Date	Original Cost	YTM at Cost	Accrued Interest	Amortized Cost	Market Value
Security Type Sub-Total		1,905,000.00)				1,905,000.00	1.08	4,522.51	1,905,000.00	1,910,800.80
Federal Agency Collateralized Mor	tgage Obligatio	n									
FNMA SERIES 2015-M1 ASQ2 DTD 01/15/2015 1.626% 02/01/2018	3136AMKW8	445,000.00) AA+	Aaa	01/15/15	01/30/15	449,446.66	1.26	602.98	447,578.75	447,996.05
FNMA SERIES 2015-M7 ASQ2 DTD 04/01/2015 1.550% 04/01/2018	3136ANJY4	385,000.00) AA+	Aaa	04/15/15	04/30/15	388,848.61	0.83	497.29	387,573.39	386,496.11
FNMA SERIES 2015-M3 FA DTD 02/01/2015 0.643% 06/01/2018	3136AMMC0	282,362.66	5 AA+	Aaa	02/12/15	02/27/15	282,288.88	0.39	151.26	282,362.66	281,561.37
FNMA SERIES M4 FA DTD 03/01/2015 0.633% 09/01/2018	3136AMTM1	255,828.33	3 AA+	Aaa	03/12/15	03/31/15	255,762.78	0.38	134.84	255,828.33	254,825.97
FNMA SERIES 2015-M15 ASQ2 DTD 11/01/2015 1.898% 01/01/2019	3136AQSW1	515,000.00) AA+	Aaa	11/06/15	11/30/15	520,149.95	1.20	814.59	519,656.06	521,310.76
FNMA SERIES 2015-M10 FA DTD 06/01/2015 0.674% 03/01/2019	3136ANA98	2,146,561.66	5 AA+	Aaa	06/12/15	06/30/15	2,145,940.44	0.43	1,205.35	2,146,561.66	2,137,397.34
FANNIE MAE SERIES 2015-M13 ASQ2 DTD 10/01/2015 1.646% 09/01/2019	3136AODO0	1,125,000.00) AA+	Aaa	10/07/15	10/30/15	1,136,265.64	1.08	1,543.13	1,135,149.86	1,133,227.13
FREDDIE MAC SERIES 4459 NB DTD 04/01/2015 4.500% 01/01/2020	3137BHU39	881,339.72	2 AA+	Aaa	06/08/15	06/11/15	924,029.61	0.77	3,305.02	915,606.46	911,196.34
FNMA SERIES 2015-M12 FA DTD 09/01/2015 0.767% 04/01/2020	3136AP3Z3	1,777,424.65	5 AA+	Aaa	09/10/15	09/30/15	1,776,784.77	0.54	1,135.82	1,777,424.65	1,761,584.06
Security Type Sub-Total		7,813,517.02	2				7,879,517.34	0.70	9,390.28	7,867,741.82	7,835,595.13
Federal Agency Bond / Note											
FHLB NOTES DTD 11/17/2014 0.625% 11/23/2016	3130A3J70	7,500,000.00) AA+	Aaa	05/04/15	05/04/15	7,507,500.00	0.56	12,760.42	7,503,523.95	7,501,260.00
FHLB NOTES DTD 11/09/2010 1.625% 12/09/2016	313371PV2	3,500,000.00) AA+	Aaa	05/05/15	05/05/15	3,557,505.00	0.59	12,954.86	3,527,914.64	3,524,605.00
FHLB GLOBAL NOTES (CALLABLE) DTD 03/24/2015 0.840% 03/24/2017	3130A4OV7	1,650,000.00) AA+	Aaa	03/17/15	03/24/15	1,650,000.00	0.84	6,044.50	1,650,000.00	1,648,846.65





For the Month Ending February 29, 2016

CITY OF HAYWARD - 35310000

Security Type/Description Dated Date/Coupon/Maturity	CUSIP	Par	S&P Rating	Moody's Rating	Trade Date	Settle Date	Original Cost	YTM at Cost	Accrued Interest	Amortized Cost	Market Value
Federal Agency Bond / Note											
FHLB GLOBAL NOTES DTD 05/15/2015 0.625% 05/30/2017	3130A5EP0	2,410,000.00	AA+	Aaa	05/14/15	05/15/15	2,407,999.70	0.67	3,807.47	2,408,774.44	2,406,151.23
FREDDIE MAC GLOBAL NOTES DTD 06/25/2012 1.000% 07/28/2017	3137EADJ5	1,400,000.00	AA+	Aaa	03/19/15	03/20/15	1,404,760.00	0.85	1,283.33	1,402,858.88	1,403,803.80
FREDDIE MAC GLOBAL NOTES DTD 06/25/2012 1.000% 07/28/2017	3137EADJ5	2,700,000.00	AA+	Aaa	08/12/14	08/14/14	2,699,819.10	1.00	2,475.00	2,699,914.46	2,707,335.90
TENNESSEE VALLEY AUTHORITY NOTES DTD 12/22/1997 6.250% 12/15/2017	880591CU4	1,500,000.00	AA+	Aaa	08/18/15	08/19/15	1,679,964.00	1.01	19,791.67	1,639,001.07	1,642,705.50
FHLB NOTES DTD 02/18/2016 0.875% 03/19/2018	3130A7CX1	6,000,000.00	AA+	Aaa	02/17/16	02/18/16	5,998,140.00	0.89	1,895.83	5,998,168.56	5,996,658.00
FNMA BENCHMARK NOTE DTD 09/01/2015 1.125% 10/19/2018	3135G0E58	6,100,000.00	AA+	Aaa	08/27/15	09/01/15	6,090,118.00	1.18	25,162.50	6,091,654.96	6,124,668.40
FNMA BENCHMARK NOTE DTD 01/08/2016 1.375% 01/28/2019	3135G0H63	5,195,000.00	AA+	Aaa	01/06/16	01/08/16	5,191,779.10	1.40	6,547.86	5,191,919.78	5,246,513.62
FNMA BENCHMARK NOTE DTD 02/23/2016 1.000% 02/26/2019	3135G0J53	6,100,000.00	AA+	Aaa	02/19/16	02/23/16	6,085,604.00	1.08	847.22	6,085,707.46	6,092,009.00
Security Type Sub-Total		44,055,000.00					44,273,188.90	0.93	93,570.66	44,199,438.20	44,294,557.10
Corporate Note											
WALT DISNEY CORP NOTES DTD 11/30/2012 1.100% 12/01/2017	25468PCV6	1,500,000.00	A	A2	11/04/14	11/07/14	1,490,565.00	1.31	4,125.00	1,494,572.72	1,501,005.00
WELLS FARGO & COMPANY GLOBAL NOTES DTD 12/26/2012 1.500% 01/16/2018	94974BFG0	1,250,000.00	A	A2	05/05/15	05/08/15	1,252,550.00	1.42	2,343.75	1,251,793.54	1,247,855.00
EXXON MOBIL CORP NOTES DTD 03/06/2015 1.305% 03/06/2018	30231GAL6	1,400,000.00	AAA	Aaa	03/04/15	03/06/15	1,400,000.00	1.31	8,881.25	1,400,000.00	1,397,677.40
BANK OF NEW YORK MELLON CORP (CALLABLE) DTD 05/29/2015 1.600% 05/22/2018	06406HDB2	1,050,000.00	A	A1	05/22/15	05/29/15	1,049,905.50	1.60	4,620.00	1,049,928.12	1,053,074.40





For the Month Ending February 29, 2016

CITY OF HAYWARD - 35310000

Security Type/Description Dated Date/Coupon/Maturity	CUSIP	Par	S&P Rating	Moody's Rating	Trade Date	Settle Date	Original Cost	YTM at Cost	Accrued Interest	Amortized Cost	Market Value
Security Type Sub-Total		5,200,000.00)				5,193,020.50	1.39	19,970.00	5,196,294.38	5,199,611.80
Asset-Backed Security / Collateral	ized Mortgage	Obligation									
FORD ABS 2015-A A2A DTD 03/24/2015 0.810% 01/15/2018	34530QAB6	128,909.32	2 NR	Aaa	03/17/15	03/24/15	128,908.47	0.81	46.41	128,908.79	128,824.96
FORD ABS 2015-C A3 DTD 09/22/2015 1.410% 02/15/2020	34530YAD5	620,000.00) AAA	Aaa	09/15/15	09/22/15	619,879.35	1.42	388.53	619,892.72	622,246.63
Security Type Sub-Total		748,909.32	2				748,787.82	1.31	434.94	748,801.51	751,071.59
Managed Account Sub-Total		121,037,426.34	Ļ				121,339,671.08	0.92	278,416.12	121,257,166.83	121,472,915.36
Securities Sub-Total	9	\$121,037,426.34	L			:	\$121,339,671.08	0.92%	\$278,416.12	\$121,257,166.83	\$121,472,915.36
Accrued Interest											\$278,416.12
Total Investments											\$121,751,331.48





For the Month Ending February 29, 2016

CITY OF HAYWARD - 35310000

Security Type/Description Dated Date/Coupon/Maturity	CUSIP	Par	Broker	Next Call Date	Market Price	Market Value	Unreal G/L On Cost	Unreal G/L Amort Cost	Effective Duration	Duration to Worst	
U.S. Treasury Bond / Note											
US TREASURY NOTES DTD 01/03/2012 0.875% 12/31/2016	912828RX0	1,000,000.00	MERRILL		100.17	1,001,719.00	(2,031.00)	197.12	0.83	0.83	0.67
US TREASURY NOTES DTD 03/31/2012 1.000% 03/31/2017	912828SM3	2,705,000.00	RBC CAP		100.30	2,713,031.15	(5,176.86)	2,245.05	1.07	1.07	0.72
US TREASURY NOTES DTD 03/31/2012 1.000% 03/31/2017	912828SM3	3,450,000.00	MORGANST		100.30	3,460,243.05	2,291.88	7,375.62	1.07	1.07	0.72
US TREASURY NOTES DTD 04/30/2012 0.875% 04/30/2017	912828SS0	7,500,000.00	CITIGRP		100.17	7,512,892.50	(25,779.38)	(9,808.28)	1.16	1.16	0.73
US TREASURY NOTES DTD 05/31/2012 0.625% 05/31/2017	912828SY7	4,450,000.00	CITIGRP		99.85	4,443,396.20	18,079.79	3,768.57	1.24	1.24	0.74
US TREASURY NOTES DTD 07/02/2012 0.750% 06/30/2017	912828TB6	2,800,000.00	MORGANST		100.01	2,800,218.40	3,062.15	1,649.09	1.32	1.32	0.74
US TREASURY NOTES DTD 07/31/2012 0.500% 07/31/2017	912828TG5	820,000.00			99.63	816,956.98	8,328.07	2,254.60	1.41	1.41	0.76
US TREASURY NOTES DTD 07/31/2012 0.500% 07/31/2017	912828TG5	1,115,000.00			99.63	1,110,862.24	5,182.94	1,229.39	1.41	1.41	0.76
US TREASURY NOTES DTD 07/31/2012 0.500% 07/31/2017	912828TG5	2,750,000.00			99.63	2,739,794.75	(1,504.08)	(5,233.36)	1.41	1.41	0.76
US TREASURY NOTES DTD 08/31/2012 0.625% 08/31/2017	912828TM2	7,500,000.00			99.78	7,483,590.00	5,562.66	(2,212.50)	1.49	1.49	0.77
US TREASURY NOTES DTD 09/30/2010 1.875% 09/30/2017	912828PA2	1,190,000.00			101.71	1,210,313.30	(9,529.67)	4,821.30	1.55	1.55	0.79
US TREASURY NOTES DTD 01/31/2013 0.875% 01/31/2018	912828UJ7	1,850,000.00			100.15	1,852,817.55	21,606.61	14,578.15	1.90	1.90	0.79
US TREASURY NOTES DTD 04/01/2013 0.750% 03/31/2018	912828UU2	825,000.00			99.89	824,097.45	5,059.36	3,238.36	2.06	2.06	0.80
US TREASURY NOTES DTD 04/01/2013 0.750% 03/31/2018	912828UU2	2,125,000.00	JPMCHASE		99.89	2,122,675.25	13,114.70	8,398.93	2.06	2.06	0.80
US TREASURY NOTES DTD 04/30/2013 0.625% 04/30/2018	912828UZ1	1,100,000.00	JPMCHASE		99.59	1,095,444.90	4,296.46	1,855.40	2.14	2.14	0.82
US TREASURY NOTES DTD 05/31/2013 1.000% 05/31/2018	912828VE7	5,000,000.00	BARCLAYS		100.38	5,018,750.00	18,945.31	18,887.65	2.22	2.22	0.83
US TREASURY NOTES DTD 05/31/2013 1.000% 05/31/2018	912828VE7	6,000,000.00	MORGANST		100.38	6,022,500.00	52,265.62	50,201.22	2.22	2.22	0.83





For the Month Ending February 29, 2016

CITY OF HAYWARD - 35310000

Security Type/Description Dated Date/Coupon/Maturity	CUSIP	Par	Broker	Next Call Date	Market Price	Market Value	Unreal G/L On Cost	Unreal G/L Amort Cost	Effective Duration	Duration to Worst	
U.S. Treasury Bond / Note											
US TREASURY NOTES DTD 07/31/2013 1.375% 07/31/2018	912828VO0	400,000.00	HSBC		101.32	405,281.20	2,062.45	2,736.09	2.38	2.38	0.82
US TREASURY NOTES DTD 09/30/2011 1.375% 09/30/2018	912828RH5	5,225,000.00	HSBC		101.36	5,296,028.65	4,083.34	12,829.73	2.52	2.52	0.84
US TREASURY NOTES DTD 12/31/2013 1.500% 12/31/2018	912828A75	2,500,000.00	NOMURA		101.68	2,541,992.50	20,801.10	22,429.80	2.77	2.77	0.90
Security Type Sub-Total		60,305,000.00			1	60,472,605.07	140,721.45	141,441.93	1.70	1.70	0.78
Supra-National Agency Bond / Not	te										
INTL BANK OF RECON AND DEV GLOBAL NOTES DTD 04/30/2015 1.000% 06/15/2018	459058EJ8	1,010,000.00	BARCLAYS		99.87	1,008,673.87	400.97	(53.91)	2.26	2.26	1.06
Security Type Sub-Total		1,010,000.00				1,008,673.87	400.97	(53.91)	2.26	2.26	1.06
Municipal Bond / Note											
ORANGE CNTY, CA TXBL REV PO BONDS DTD 01/13/2015 0.780% 05/02/2016	68428LDJ0	1,035,000.00	JPMCHASE		100.05	1,035,517.50	517.50	517.50	0.17	0.17	0.50
CA EARTHQUAKE AUTH TXBL REV BONDS DTD 11/06/2014 1.194% 07/01/2016	13017HAC0	250,000.00	GOLDMAN		100.13	250,332.50	332.50	332.50	0.34	0.34	0.81
CA EARTHQUAKE AUTH TXBL REV BONDS DTD 11/06/2014 1.824% 07/01/2017	13017HAD8	190,000.00	GOLDMAN		100.60	191,132.40	1,132.40	1,132.40	1.32	1.32	1.37
CT ST TXBL GO BONDS DTD 03/25/2015 1.422% 03/15/2018	20772JZJ4	430,000.00	CITIGRP		100.89	433,818.40	3,818.40	3,818.40	2.00	2.00	0.98
Security Type Sub-Total		1,905,000.00				1,910,800.80	5,800.80	5,800.80	0.72	0.72	0.74
Federal Agency Collateralized Mor	tgage Obligatio	1									
FNMA SERIES 2015-M1 ASQ2 DTD 01/15/2015 1.626% 02/01/2018	3136AMKW8	445,000.00	MERRILL		100.67	447,996.05	(1,450.61)	417.30	1.79	1.73	1.17
FNMA SERIES 2015-M7 ASQ2 DTD 04/01/2015 1.550% 04/01/2018	3136ANJY4	385,000.00	GOLDMAN		100.39	386,496.11	(2,352.50)	(1,077.28)	1.93	1.89	1.29





For the Month Ending February 29, 2016

CITY OF HAYWARD - 35310000

Security Type/Description Dated Date/Coupon/Maturity	CUSIP	Par	Broker	Next Call Date	Market Price	Market Value	Unreal G/L On Cost	Unreal G/L Amort Cost	Effective Duration	Duratior to Wors	
Federal Agency Collateralized Mor	tgage Obligation										
FNMA SERIES 2015-M3 FA DTD 02/01/2015 0.643% 06/01/2018	3136AMMC0	282,362.66	GOLDMAN		99.72	281,561.37	(727.51)	(801.29)	0.08	2.11	0.76
FNMA SERIES M4 FA DTD 03/01/2015 0.633% 09/01/2018	3136AMTM1	255,828.33	MORGANST		99.61	254,825.97	(936.81)	(1,002.36)	0.06	2.37	0.78
FNMA SERIES 2015-M15 ASQ2 DTD 11/01/2015 1.898% 01/01/2019	3136AQSW1	515,000.00	GOLDMAN		101.23	521,310.76	1,160.81	1,654.70	2.22	2.59	1.38
FNMA SERIES 2015-M10 FA DTD 06/01/2015 0.674% 03/01/2019	3136ANA98	2,146,561.66	CITIGRP		99.57	2,137,397.34	(8,543.10)	(9,164.32)	0.08	2.85	0.81
FANNIE MAE SERIES 2015-M13 ASQ2 DTD 10/01/2015 1.646% 09/01/2019	3136AQDO0	1,125,000.00	MORGANST		100.73	1,133,227.13	(3,038.51)	(1,922.73)	2.54	3.26	1.39
FREDDIE MAC SERIES 4459 NB DTD 04/01/2015 4.500% 01/01/2020	3137BHU39	881,339.72	CITIGRP		103.39	911,196.34	(12,833.27)	(4,410.12)	1.03	2.00	2.74
FNMA SERIES 2015-M12 FA DTD 09/01/2015 0.767% 04/01/2020	3136AP3Z3	1,777,424.65	MERRILL		99.11	1,761,584.06	(15,200.71)	(15,840.59)	0.08	3.90	0.98
Security Type Sub-Total		7,813,517.02				7,835,595.13	(43,922.21)	(32,146.69)	0.88	2.88	1.24
Federal Agency Bond / Note											
FHLB NOTES DTD 11/17/2014 0.625% 11/23/2016	3130A3J70	7,500,000.00	MORGANST		100.02	7,501,260.00	(6,240.00)	(2,263.95)	0.73	0.73	0.60
FHLB NOTES DTD 11/09/2010 1.625% 12/09/2016	313371PV2	3,500,000.00	MORGANST		100.70	3,524,605.00	(32,900.00)	(3,309.64)	0.77	0.77	0.72
FHLB GLOBAL NOTES (CALLABLE) DTD 03/24/2015 0.840% 03/24/2017	3130A4OV7	1,650,000.00	CITIGRP	03/24/16	99.93	1,648,846.65	(1,153.35)	(1,153.35)	1.04	1.06	0.91
FHLB GLOBAL NOTES DTD 05/15/2015 0.625% 05/30/2017	3130A5EP0	2,410,000.00	CITIGRP		99.84	2,406,151.23	(1,848.47)	(2,623.21)	1.24	1.24	0.75
FREDDIE MAC GLOBAL NOTES DTD 06/25/2012 1.000% 07/28/2017	3137EADJ5	1,400,000.00	BARCLAYS		100.27	1,403,803.80	(956.20)	944.92	1.40	1.40	0.81
FREDDIE MAC GLOBAL NOTES DTD 06/25/2012 1.000% 07/28/2017	3137EADJ5	2,700,000.00	BARCLAYS		100.27	2,707,335.90	7,516.80	7,421.44	1.40	1.40	0.81
TENNESSEE VALLEY AUTHORITY NOTES DTD 12/22/1997 6.250% 12/15/2017	880591CU4	1,500,000.00	WELLSFAR		109.51	1,642,705.50	(37,258.50)	3,704.43	1.70	1.70	0.89
FHLB NOTES DTD 02/18/2016 0.875% 03/19/2018	3130A7CX1	6,000,000.00	BARCLAYS		99.94	5,996,658.00	(1,482.00)	(1,510.56)	2.03	2.03	0.90





For the Month Ending February 29, 2016

CITY OF HAYWARD - 35310000

Security Type/Description Dated Date/Coupon/Maturity	CUSIP	Par	Broker	Next Call Date	Market Price	Market Value	Unreal G/L On Cost	Unreal G/L Amort Cost	Effective Duration	Duration to Worst	
Federal Agency Bond / Note											
FNMA BENCHMARK NOTE DTD 09/01/2015 1.125% 10/19/2018	3135G0E58	6,100,000.00	BARCLAYS		100.40	6,124,668.40	34,550.40	33,013.44	2.58	2.58	0.97
FNMA BENCHMARK NOTE DTD 01/08/2016 1.375% 01/28/2019	3135G0H63	5,195,000.00	JPMCHASE		100.99	5,246,513.62	54,734.52	54,593.84	2.85	2.85	1.03
FNMA BENCHMARK NOTE DTD 02/23/2016 1.000% 02/26/2019	3135G0J53	6,100,000.00	JPMCHASE		99.87	6,092,009.00	6,405.00	6,301.54	2.94	2.94	1.04
Security Type Sub-Total		44,055,000.00			4	14,294,557.10	21,368.20	95,118.90	1.86	1.86	0.86
Corporate Note											
WALT DISNEY CORP NOTES DTD 11/30/2012 1.100% 12/01/2017	25468PCV6	1,500,000.00	TD SEC U		100.07	1,501,005.00	10,440.00	6,432.28	1.73	1.73	1.06
WELLS FARGO & COMPANY GLOBAL NOTES DTD 12/26/2012 1.500% 01/16/2018	94974BFG0	1,250,000.00	MKTX		99.83	1,247,855.00	(4,695.00)	(3,938.54)	1.84	1.84	1.59
EXXON MOBIL CORP NOTES DTD 03/06/2015 1.305% 03/06/2018	30231GAL6	1,400,000.00	JPMCHASE		99.83	1,397,677.40	(2,322.60)	(2,322.60)	1.97	1.97	1.39
BANK OF NEW YORK MELLON CORP (CALLABLE) DTD 05/29/2015 1.600% 05/22/2018	06406HDB2	1,050,000.00	GOLDMAN	04/22/18	100.29	1,053,074.40	3,168.90	3,146.28	2.17	2.10	1.47
Security Type Sub-Total		5,200,000.00				5,199,611.80	6,591.30	3,317.42	1.91	1.90	1.36
Asset-Backed Security / Collaterali	zed Mortgage (Obligation									
FORD ABS 2015-A A2A DTD 03/24/2015 0.810% 01/15/2018	34530QAB6	128,909.32	JPMCHASE		99.93	128,824.96	(83.51)	(83.83)	0.31	1.52	0.85
FORD ABS 2015-C A3 DTD 09/22/2015 1.410% 02/15/2020	34530YAD5	620,000.00	MERRILL		100.36	622,246.63	2,367.28	2,353.91	1.89	3.37	1.30
Security Type Sub-Total		748,909.32				751,071.59	2,283.77	2,270.08	1.62	3.06	1.23
Managed Account Sub-Total		121,037,426.34			12	21,472,915.36	133,244.28	215,748.53	1.70	1.84	0.87





For the Month Ending February 29, 2016

CITY OF HAYWARD - 3531000	0						
Securities Sub-Total	\$121,037,426.34	\$121,472,915.36	\$133,244.28	\$215,748.53	1.70	1.84	0.87%
Accrued Interest		\$278,416.12					
Total Investments		\$121,751,331.48					





Managed Account Security Transactions & Interest

For the Month Ending February 29, 2016

CITY OF HAYWARD - 35310000

Transact Trade	ion Type Settle	Security Description	CUSIP	Par	Principal Proceeds	Accrued Interest	Total	Realized G/L Cost	Realized G/L Amort Cost	Sale Method
BUY										
02/01/16	02/03/16	US TREASURY NOTES DTD 02/29/2012 1.375% 02/28/2019	912828SH4	1,980,000.00	(2,001,192.19)	(11,667.86)	(2,012,860.05)			
02/17/16	02/18/16	FHLB NOTES DTD 02/18/2016 0.875% 03/19/2018	3130A7CX1	6,000,000.00	(5,998,140.00)	0.00	(5,998,140.00)			
02/19/16	02/23/16	FNMA BENCHMARK NOTE DTD 02/23/2016 1.000% 02/26/2019	3135G0J53	6,100,000.00	(6,085,604.00)	0.00	(6,085,604.00)			
Transactio	on Type Sul	b-Total		14,080,000.00	(14,084,936.19)	(11,667.86)	(14,096,604.05)			
INTER	EST									
02/01/16	02/15/16	FREDDIE MAC SERIES 4459 NB DTD 04/01/2015 4.500% 01/01/2020	3137BHU39	926,872.53	0.00	3,475.77	3,475.77			
02/01/16	02/25/16	FNMA SERIES M4 FA DTD 03/01/2015 0.633% 09/01/2018	3136AMTM1	256,065.00	0.00	93.23	93.23			
02/01/16	02/25/16	FNMA SERIES 2015-M7 ASQ2 DTD 04/01/2015 1.550% 04/01/2018	3136ANJY4	385,000.00	0.00	497.29	497.29			
02/01/16	02/25/16	FNMA SERIES 2015-M15 ASQ2 DTD 11/01/2015 1.898% 01/01/2019	3136AOSW1	515,000.00	0.00	814.59	814.59			
02/01/16	02/25/16	FNMA SERIES 2015-M12 FA DTD 09/01/2015 0.767% 04/01/2020	3136AP3Z3	1,779,432.01	0.00	847.04	847.04			
02/01/16	02/25/16	FNMA SERIES 2015-M1 ASQ2 DTD 01/15/2015 1.626% 02/01/2018	3136AMKW8	445,000.00	0.00	602.98	602.98			
02/01/16	02/25/16	FANNIE MAE SERIES 2015-M13 ASQ2 DTD 10/01/2015 1.646% 09/01/2019	3136AQDQ0	1,125,000.00	0.00	1,543.13	1,543.13			
02/01/16	02/25/16	FNMA SERIES 2015-M3 FA DTD 02/01/2015 0.643% 06/01/2018	3136AMMC0	282,678.43	0.00	105.35	105.35			
02/01/16	02/25/16	FNMA SERIES 2015-M10 FA DTD 06/01/2015 0.674% 03/01/2019	3136ANA98	2,149,027.86	0.00	856.42	856.42			
02/03/16	02/03/16	ORANGE CNTY, CA TXBL REV PO BONDS DTD 01/13/2015 0.780% 05/02/2016	68428LDJ0	1,035,000.00	0.00	4,036.50	4,036.50			
02/15/16	02/15/16	FORD ABS 2015-C A3 DTD 09/22/2015 1.410% 02/15/2020	34530YAD5	620,000.00	0.00	728.50	728.50			
02/15/16	02/15/16	FORD ABS 2015-A A2A DTD 03/24/2015 0.810% 01/15/2018	34530QAB6	145,877.53	0.00	98.47	98.47			





Managed Account Security Transactions & Interest

For the Month Ending February 29, 2016

CITY OF HAYWARD - 35310000

Transact	tion Type				Principal	Accrued		Realized G/L	Realized G/L	Sale
Trade	Settle	Security Description	CUSIP	Par	Proceeds	Interest	Total	Cost	Amort Cost	Method
INTER	EST									
02/26/16	02/26/16	FNMA BENCHMARK NOTE DTD 02/23/2016 1.000% 02/26/2019	3135G0J53	6,100,000.00	0.00	508.33	508.33			
02/29/16	02/29/16	US TREASURY NOTES DTD 08/31/2012 0.625% 08/31/2017	912828TM2	7,500,000.00	0.00	23,437.50	23,437.50			
Transacti	on Type Sul	b-Total		23,264,953.36	0.00	37,645.10	37,645.10			
PAYDO	WNS									
02/01/16	02/15/16	FREDDIE MAC SERIES 4459 NB DTD 04/01/2015 4.500% 01/01/2020	3137BHU39	45,532.81	45,532.81	0.00	45,532.81	(2,205.50)	0.00	
02/01/16	02/25/16	FNMA SERIES M4 FA DTD 03/01/2015 0.633% 09/01/2018	3136AMTM1	236.67	236.67	0.00	236.67	0.06	0.00	
02/01/16	02/25/16	FNMA SERIES 2015-M10 FA DTD 06/01/2015 0.674% 03/01/2019	3136ANA98	2,466.20	2,466.20	0.00	2,466.20	0.71	0.00	
02/01/16	02/25/16	FNMA SERIES 2015-M3 FA DTD 02/01/2015 0.643% 06/01/2018	3136AMMC0	315.77	315.77	0.00	315.77	0.08	0.00	
02/01/16	02/25/16	FNMA SERIES 2015-M12 FA DTD 09/01/2015 0.767% 04/01/2020	3136AP3Z3	2,007.36	2,007.36	0.00	2,007.36	0.72	0.00	
02/15/16	02/15/16	FORD ABS 2015-A A2A DTD 03/24/2015 0.810% 01/15/2018	34530QAB6	16,968.21	16,968.21	0.00	16,968.21	0.11	0.00	
Transacti	on Type Sul	b-Total		67,527.02	67,527.02	0.00	67,527.02	(2,203.82)	0.00)
SELL										
02/01/16	02/03/16	FNMA NOTES DTD 08/19/2011 1.250% 09/28/2016	3135G0CM3	2,000,000.00	2,008,600.00	8,680.56	2,017,280.56	(12,160.00)	(1,097.20)) SPEC LOT
02/17/16	02/18/16	US TREASURY NOTES DTD 04/01/2013 0.750% 03/31/2018	912828UU2	3,500,000.00	3,498,769.53	10,112.70	3,508,882.23	29,667.97	20,031.33	SPEC LOT
02/17/16	02/18/16	US TREASURY NOTES DTD 04/01/2013 0.750% 03/31/2018	912828UU2	2,475,000.00	2,474,129.88	7,151.13	2,481,281.01	17,112.30	11,814.18	SPEC LOT
02/18/16	02/23/16	US TREASURY NOTES DTD 02/29/2012 1.375% 02/28/2019	912828SH4	1,980,000.00	2,005,523.44	13,163.74	2,018,687.18	4,331.25	4,701.40	SPEC LOT
02/18/16	02/23/16	US TREASURY NOTES DTD 12/31/2013 1.500% 12/31/2018	912828A75	3,925,000.00	3,990,467.77	8,734.20	3,999,201.97	32,197.26	34,549.13	SPEC LOT





Managed Account Security Transactions & Interest

For the Month Ending February 29, 2016

CITY OF HAYWARD - 35310000

Transaction Type				Principal	Accrued		Realized G/L	Realized G/L	Sale	
Trade	Settle	Security Description	CUSIP	Par	Proceeds	Interest	Total	Cost	Amort Cost	Method
Transact	ion Type Sul	p-Total		13,880,000.00	13,977,490.62	47,842.33	14,025,332.95	71,148.78	69,998.84	
Managed	l Account Su	b-Total			(39,918.55)	73,819.57	33,901.02	68,944.96	69,998.84	
Total Sec	curity Transa	actions			(\$39,918.55)	\$73,819.57	\$33,901.02	\$68,944.96	\$69,998.84	