

Customer Service PO Box 11813 Harrisburg, PA 17108-1813

CITY OF HAYWARD

ACCOUNT STATEMENT

For the Month Ending July 31, 2016

Client Management Team

Monique Spyke Director

50 California Street, Suite 2300 San Francisco, CA 94111 415-982-5544 spykem@pfm.com

Robert Cheddar, CFA

Managing Director/Senior Portfolio Manager One Keystone Plaza, Suite 300 Harrisburg, PA 17101 717-231-6202 cheddarr@pfm.com

Contents

Cover/Disclosures Summary Statement Individual Accounts

Accounts included in Statement

35310000

CITY OF HAYWARD DIRECTOR OF FINANCE 777 B ST.

HAYWARD, CA 94541

CITY OF HAYWARD

Online Access

www.pfm.com



Important Disclosures

Account Statement For the Month Ending July 31, 2016

Important Disclosures

This statement is for general information purposes only and is not intended to provide specific advice or recommendations. PFM Asset Management LLC ("PFM") is an investment advisor registered with the Securities and Exchange Commission, and is required to maintain a written disclosure statement of our background and business experience. If you would like to receive a copy of our current disclosure statement, please contact Service Operations at the address below.

Proxy Voting PFM does not normally receive proxies to vote on behalf of its clients. However, it does on occasion receive consent requests. In the event a consent request is received the portfolio manager contacts the client and then proceeds according to their instructions. PFM's Proxy Voting Policy is available upon request by contacting Service Operations at the address below.

Questions About an Account PFM's monthly statement is intended to detail our investment advisory activity as well as the activity of any accounts held by clients in pools that are managed by PFM. The custodian bank maintains the control of assets and executes (i.e., settles) all investment transactions. The custodian statement is the official record of security and cash holdings and transactions. PFM recognizes that clients may use these reports to facilitate record keeping and that the custodian bank statement and the PFM statement should be reconciled and differences resolved. Many custodians use a settlement date basis which may result in the need to reconcile due to a timing difference. Account Control PFM does not have the authority to withdraw funds from or deposit funds to the custodian. Our clients retain responsibility for their internal accounting policies; implementing and enforcing internal controls and generating ledger entries or otherwise recording transactions. Market Value Generally, PFM's market prices are derived from closing bid prices as of the last business day of the month as supplied by Interactive Data, Bloomberg or Telerate. Where prices are not available from generally recognized sources the securities are priced using a vield-based matrix system to arrive at an estimated market value. Prices that fall between data points are interpolated. Non-negotiable FDIC-insured bank certificates of deposit are priced at par. Although PFM believes the prices to be reliable, the values of the securities do not always represent the prices at which the securities could have been bought or sold. Explanation of the valuation methods for money market and TERM funds is contained in the appropriate fund information statement.

Amortized Cost The original cost of the principal of the security is adjusted for the amount of the periodic reduction of any discount or premium from the purchase date until the date of the report. Discount or premium with respect to short term securities (those with less than one year to maturity at time of issuance) is amortized on a straightline basis. Such discount or premium with respect to longer term securities is amortized using the constant yield basis. Tax Reporting Cost data and realized gains / losses are provided for informational purposes only. Please review for accuracy and consult your tax advisor to determine the tax consequences of your security transactions. PFM does not report such information to the IRS or other taxing authorities and is not responsible for the accuracy of such information that may be required to be reported to federal, state or other taxing authorities. Financial Situation In order to better serve you, PFM should be promptly notified of any material change in your investment objective or financial situation.

Callable Securities Securities subject to redemption prior to maturity may be redeemed in whole or in part before maturity, which could affect the yield represented.

Portfolio The securities in this portfolio, including shares of mutual funds, are not guaranteed or otherwise protected by PFM, the FDIC (except for certain non-negotiable certificates of deposit) or any government agency. Investment in securities involves risks, including the possible loss of the amount invested.

Rating Information provided for ratings is based upon a good faith inquiry of selected sources, but its accuracy and completeness cannot be guaranteed. Shares of some money market and TERM funds are marketed through representatives of PFM's wholly owned subsidiary, PFM Fund Distributors, Inc. PFM Fund Distributors, Inc. PFM Fund Distributors, Inc. is registered with the SEC as a broker/dealer and is a member of the Financial Industry Regulatory Authority ("FINRA") and the Municipal Securities Rulemaking Board ("MSRB"). You may reach the FINRA by calling the FINRA Regulator Public Disclosure Hotline at 1-888-289-9999 or at the FINRA Regulation Internet website address www.nasd.com. A brochure describing the FINRA Regulation public Disclosure Program is also available from the FINRA upon request.

Key Terms and Definitions

Dividends on money market funds consist of interest earned, plus any discount ratably amortized to the date of maturity, plus all realized gains and losses on the sale of securities prior to maturity, less ratable amortization of any premium and all accrued expenses to the fund. Dividends are accrued daily and may be paid either monthly or quarterly. The monthly earnings on this statement represent the estimated dividend accrued for the month for any program that distributes earnings on a quarterly basis. There is no guarantee that the estimated amount will be paid on the actual distribution date.

Current Yield is the net change, exclusive of capital changes and income other than investment income, in the value of a hypothetical fund account with a balance of one share over the seven-day base period including the statement date, expressed as a percentage of the value of one share (normally \$1.00 per share) at the beginning of the seven-day period. This resulting net change in account value is then annualized by multiplying it by 365 and dividing the result by 7. The yields quoted should not be considered a representation of the yield of the fund in the future, since the yield is not fixed.

Average maturity represents the average maturity of all securities and investments of a portfolio, determined by multiplying the par or principal value of each security or investment by its maturity (days or years), summing the products, and dividing the sum by the total principal value of the portfolio. The stated maturity date of mortgage backed or callable securities are used in this statement. However the actual maturity of these securities could vary depending on the level or prepayments on the underlying mortgages or whether a callable security has or is still able to be called.

Monthly distribution yield represents the net change in the value of one share (normally \$1.00 per share) resulting from all dividends declared during the month by a fund expressed as a percentage of the value of one share at the beginning of the month. This resulting net change is then annualized by multiplying it by 365 and dividing it by the number of calendar days in the month.

YTM at Cost The yield to maturity at cost is the expected rate of return, based on the original cost, the annual interest receipts, maturity value and the time period from purchase date to maturity, stated as a percentage, on an annualized basis.

YTM at Market The yield to maturity at market is the rate of return, based on the current market value, the annual interest receipts, maturity value and the time period remaining until maturity, stated as a percentage, on an annualized basis.

Managed Account A portfolio of investments managed discretely by PFM according to the client's specific investment policy and requirements. The investments are directly owned by the client and held by the client's custodian.

Unsettled Trade A trade which has been executed however the final consummation of the security transaction and payment has not yet taken place.

Please review the detail pages of this statement carefully. If you think your statement is wrong, missing account information, or if you need more information about a transaction, please contact PFM within 60 days of receipt. If you have other concerns or questions regarding your account you should contact a member of your client management team or PFM Service Operations at the address below.

PFM Asset Management LLC Attn: Service Operations One Keystone Plaza, Suite 300 N. Front & Market Sts Harrisburg, PA 17101



Managed Account Summary Statement

For the Month Ending July 31, 2016

CITY OF HAYWARD - 35310000

Transaction Summary - Managed Account		Cash Transactions Summary - Manage	ed Account
Opening Market Value	\$121,841,598.47	Maturities/Calls	250,000.00
Maturities/Calls	(322,658.66)	Sale Proceeds	10,377,148.44
Principal Dispositions	(10,368,400.39)	Coupon/Interest/Dividend Income	113,150.22
		Principal Payments	72,658.66
Principal Acquisitions	10,620,241.01	Security Purchases	(10,620,955.80)
Unsettled Trades	19,141.63	Net Cash Contribution	(192,001.52)
Change in Current Value	(168,784.10)	Reconciling Transactions	0.00
Closing Market Value	\$121,621,137.96	2	

Earnings Reconciliation (Cash Basis) - Managed Account		Cash Balance	
Interest/Dividends/Coupons Received	121,898.27	Closing Cash Balance	\$0.00
Less Purchased Interest Related to Interest/Coupons	(714.79)		
Plus Net Realized Gains/Losses	8,951.48		
Total Cash Basis Earnings	\$130,134.96		
Earnings Reconciliation (Accrual Basis)	Total		
Ending Amortized Value of Securities	121,124,225.26		
ding Amortized Value of Securities ding Accrued Interest	258,140.04		
Plus Proceeds from Sales	13,405,612.84		
Plus Proceeds of Maturities/Calls/Principal Payments	322,658.66		
Plus Coupons/Dividends Received	113,150.22		
Less Cost of New Purchases	(13,665,831.80)		
Less Beginning Amortized Value of Securities	(121,167,571.10)		
Less Beginning Accrued Interest	(268,730.32)		
Total Accrual Basis Earnings	\$121,653.80		





Portfolio Summary and Statistics

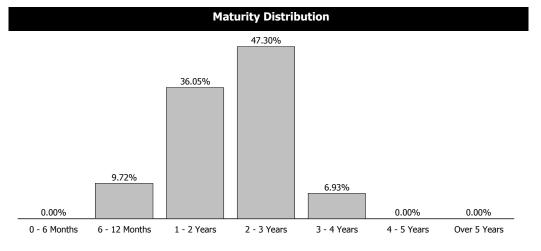
For the Month Ending July 31, 2016

CITY OF HAYWARD - 35310000

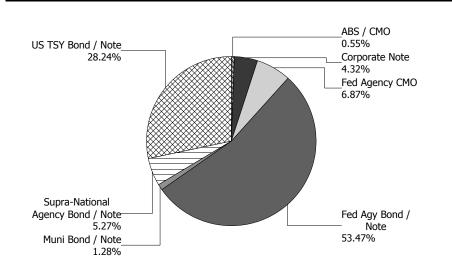
Acc	ount Summary		
Description	Par Value	Market Value	Percent
U.S. Treasury Bond / Note	34,065,000.00	34,351,691.61	28.24
Supra-National Agency Bond / Note	6,400,000.00	6,407,716.98	5.27
Municipal Bond / Note	1,540,000.00	1,552,625.10	1.28
Federal Agency Collateralized Mortgage	8,309,763.29	8,354,791.65	6.87
Obligation			
Federal Agency Bond / Note	64,675,000.00	65,029,167.07	53.47
Corporate Note	5,215,000.00	5,257,023.36	4.32
Asset-Backed Security / Collateralized	665,271.51	668,122.19	0.55
Mortgage Obligation			
Managed Account Sub-Total	120,870,034.80	121,621,137.96	100.00%
Accrued Interest		258,140.04	
Total Portfolio	120,870,034.80	121,879,278.00	

Unsettled Trades

3,050,000.00 3,044,876.00



Sector Allocation



Characteristics	
Yield to Maturity at Cost	0.99%
Yield to Maturity at Market	0.81%
Duration to Worst	2.01
Weighted Average Days to Maturity	753





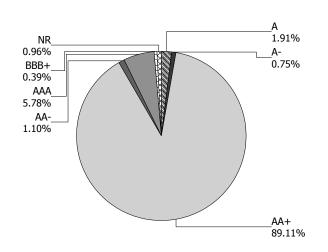
Managed Account Issuer Summary

For the Month Ending July 31, 2016

CITY OF HAYWARD - 35310000

Issuer Sur	nmary	
	Market Value	
Issuer	of Holdings	Percent
BANK OF NEW YORK CO INC	1,061,000.85	0.87
CA EARTHQUAKE AUTH TXBL REV BOND	1,117,714.50	0.92
CITIGROUP INC	469,893.66	0.39
EXXON MOBIL CORP	653,776.50	0.54
FANNIE MAE	32,570,911.63	26.78
FEDERAL HOME LOAN BANKS	29,321,238.86	24.11
FORD CREDIT AUTO OWNER TRUST	668,122.19	0.55
FREDDIE MAC	9,880,028.23	8.12
INTER-AMERICAN DEVELOPMENT BANK	1,718,541.48	1.41
INTL BANK OF RECONSTRUCTION AND DEV	4,689,175.50	3.86
JP MORGAN CHASE & CO	910,014.30	0.75
STATE OF CONNECTICUT	434,910.60	0.36
TENNESSEE VALLEY AUTHORITY NOTES	1,611,780.00	1.33
TOYOTA MOTOR CORP	906,009.30	0.74
UNITED STATES TREASURY	34,351,691.61	28.24
WELLS FARGO & COMPANY	1,256,328.75	1.03
Total	\$121,621,137.96	100.00%

Credit Quality (S&P Ratings)







For the Month Ending July 31, 2016

CITY OF HAYWARD - 35310000

Security Type/Description Dated Date/Coupon/Maturity	CUSIP	Par	S&P Rating	Moody's Rating	Trade Date	Settle Date	Original Cost	YTM at Cost	Accrued Interest	Amortized Cost	Market Value
U.S. Treasury Bond / Note											
US TREASURY NOTES DTD 07/31/2012 0.500% 07/31/2017	912828TG5	320,000.00	AA+	Ааа	07/01/14	07/07/14	315,562.50	0.96	4.35	318,542.51	319,674.88
US TREASURY NOTES DTD 07/31/2012 0.500% 07/31/2017	912828TG5	1,115,000.00	AA+	Aaa	02/06/15	02/10/15	1,105,679.30	0.84	15.15	1,111,217.13	1,113,867.16
US TREASURY NOTES DTD 07/31/2012 0.500% 07/31/2017	912828TG5	2,750,000.00	AA+	Ааа	02/02/15	02/04/15	2,741,298.83	0.63	37.36	2,746,497.38	2,747,206.00
US TREASURY NOTES DTD 08/31/2012 0.625% 08/31/2017	912828TM2	7,500,000.00	AA+	Ааа	05/04/15	05/04/15	7,478,027.34	0.75	19,616.17	7,489,730.03	7,500,292.50
US TREASURY NOTES DTD 09/30/2010 1.875% 09/30/2017	912828PA2	1,190,000.00	AA+	Ааа	09/02/14	09/04/14	1,219,842.97	1.04	7,498.46	1,201,421.49	1,207,431.12
US TREASURY NOTES DTD 12/31/2012 0.750% 12/31/2017	912828UE8	1,250,000.00	AA+	Ааа	05/03/16	05/06/16	1,250,830.08	0.71	815.22	1,250,712.44	1,251,806.25
US TREASURY NOTES DTD 01/31/2013 0.875% 01/31/2018	912828UJ7	1,850,000.00	AA+	Aaa	12/29/14	12/31/14	1,831,210.94	1.21	43.99	1,840,792.92	1,856,214.15
US TREASURY NOTES DTD 05/31/2013 1.000% 05/31/2018	912828VE7	5,170,000.00	AA+	Ааа	12/28/15	12/30/15	5,144,351.96	1.21	8,757.92	5,150,525.95	5,200,492.66
US TREASURY NOTES DTD 09/30/2011 1.375% 09/30/2018	912828RH5	5,225,000.00	AA+	Aaa	10/08/15	10/09/15	5,291,945.31	0.94	24,144.21	5,273,868.95	5,301,744.80
US TREASURY NOTES DTD 12/02/2013 1.250% 11/30/2018	912828A34	1,025,000.00	AA+	Ааа	05/02/16	05/02/16	1,034,529.30	0.88	2,170.42	1,033,620.92	1,037,932.43
US TREASURY NOTES DTD 12/31/2013 1.500% 12/31/2018	912828A75	2,500,000.00	AA+	Ааа	12/01/15	12/04/15	2,521,191.40	1.22	3,260.87	2,516,708.95	2,547,460.00
US TREASURY NOTES DTD 03/31/2014 1.625% 03/31/2019	912828C65	4,170,000.00	AA+	Aaa	03/02/16	03/04/16	4,242,323.44	1.05	22,772.64	4,232,817.30	4,267,569.66
Security Type Sub-Total		34,065,000.00					34,176,793.37	0.95	89,136.76	34,166,455.97	34,351,691.61
Supra-National Agency Bond / Not	e										





For the Month Ending July 31, 2016

CITY OF HAYWARD - 35310000

Security Type/Description Dated Date/Coupon/Maturity	CUSIP	Par	S&P Rating	Moody's Rating	Trade Date	Settle Date	Original Cost	YTM at Cost	Accrued Interest	Amortized Cost	Market Value
Supra-National Agency Bond / Not	e		5	5							
INTL BANK OF RECON AND DEV GLOBAL NOTES DTD 04/30/2015 1.000% 06/15/2018	459058EJ8	1,010,000.00	AAA	Aaa	04/22/15	04/30/15	1,008,272.90	1.06	1,290.56	1,008,957.09	1,013,570.35
INTL BANK OF RECON AND DEV SN NOTES DTD 04/19/2016 0.875% 07/19/2018	459058FE8	2,450,000.00	AAA	Aaa	04/12/16	04/19/16	2,445,663.50	0.95	714.58	2,446,199.14	2,454,057.20
INTER-AMERICAN DEVELOPMENT BANK DTD 04/12/2016 1.000% 05/13/2019	458182DX7	1,715,000.00	AAA	Aaa	04/05/16	04/12/16	1,709,855.00	1.10	5,192.64	1,710,354.87	1,718,541.48
INTL BANK OF RECON AND DEV SN NOTE DTD 07/13/2016 0.875% 08/15/2019	459058FK4	1,225,000.00	AAA	Aaa	07/06/16	07/13/16	1,224,742.75	0.88	535.94	1,224,745.92	1,221,547.95
Security Type Sub-Total		6,400,000.00)				6,388,534.15	1.00	7,733.72	6,390,257.02	6,407,716.98
Municipal Bond / Note											
CA EARTHQUAKE AUTH TXBL REV BONDS DTD 11/06/2014 1.824% 07/01/2017	13017HAD8	190,000.00	NR	A3	10/29/14	11/06/14	190,000.00	1.82	288.80	190,000.00	191,320.50
CA EARTHQUAKE AUTH TXBL REV BONDS DTD 11/06/2014 1.824% 07/01/2017	13017HAD8	920,000.00	NR	A3	04/19/16	04/20/16	927,893.60	1.10	1,398.40	926,056.07	926,394.00
CT ST TXBL GO BONDS DTD 03/25/2015 1.422% 03/15/2018	20772JZJ4	430,000.00	AA-	Aa3	03/13/15	03/25/15	430,000.00	1.42	2,309.96	430,000.00	434,910.60
Security Type Sub-Total		1,540,000.00)				1,547,893.60	1.28	3,997.16	1,546,056.07	1,552,625.10
Federal Agency Collateralized Mort	tgage Obligatio	n									
FNMA SERIES 2015-M1 ASQ2 DTD 01/15/2015 1.626% 02/01/2018	3136AMKW8	416,081.57	' AA+	Aaa	01/15/15	01/30/15	420,239.26	1.26	563.79	417,823.92	418,360.12
FNMA SERIES 2015-M7 ASQ2 DTD 04/01/2015 1.550% 04/01/2018	3136ANJY4	385,000.00	AA+	Aaa	04/15/15	04/30/15	388,848.61	0.83	497.29	386,936.53	387,171.71
FNMA SERIES 2015-M3 FA DTD 02/01/2015 0.652% 06/01/2018	3136AMMC0	265,391.78	AA+	Aaa	02/12/15	02/27/15	265,322.44	0.39	144.22	265,391.78	264,882.94
FNMA SERIES M4 FA DTD 03/01/2015 0.642% 09/01/2018	3136AMTM1	246,599.04	AA+	Aaa	03/12/15	03/31/15	246,535.86	0.38	131.95	246,599.04	245,723.14





For the Month Ending July 31, 2016

CITY OF HAYWARD - 35310000

Security Type/Description Dated Date/Coupon/Maturity	CUSIP	Par	S&P Rating	Moody's Rating	Trade Date	Settle Date	Original Cost	YTM at Cost	Accrued Interest	Amortized Cost	Market Value
Federal Agency Collateralized Mort	tgage Obligation	1									
FNMA SERIES 2015-M15 ASQ2 DTD 11/01/2015 1.898% 01/01/2019	3136AQSW1	515,000.00	AA+	Aaa	11/06/15	11/30/15	520,149.95	1.20	814.59	518,837.53	520,755.33
FNMA SERIES 2015-M10 FA DTD 06/01/2015 0.682% 03/01/2019	3136ANA98	2,045,810.38	AA+	Aaa	06/12/15	06/30/15	2,045,218.31	0.43	1,162.87	2,045,810.38	2,046,047.90
FNMA SERIES 2016-M9 ASQ2 DTD 06/01/2016 1.785% 06/01/2019	3136ASPX8	920,000.00	AA+	Aaa	06/09/16	06/30/16	929,199.54	1.05	1,368.50	928,886.08	929,084.82
FANNIE MAE SERIES 2015-M13 ASQ2 DTD 10/01/2015 1.646% 09/01/2019	3136AQDQ0	1,125,000.00	AA+	Aaa	10/07/15	10/30/15	1,136,265.64	1.08	1,543.13	1,133,757.18	1,133,510.40
FREDDIE MAC SERIES 4459 NB DTD 04/01/2015 4.500% 01/01/2020	3137BHU39	660,418.07	AA+	Aaa	06/08/15	06/11/15	692,407.07	0.77	2,476.57	682,818.64	679,723.48
FNMA SERIES 2015-M12 FA DTD 09/01/2015 0.772% 04/01/2020	3136AP3Z3	1,730,462.45	AA+	Aaa	09/10/15	09/30/15	1,729,839.47	0.54	1,113.41	1,730,462.45	1,729,531.81
Security Type Sub-Total		8,309,763.29					8,374,026.15	0.74	9,816.32	8,357,323.53	8,354,791.65
Federal Agency Bond / Note											
FHLB GLOBAL NOTES DTD 05/15/2015 0.625% 05/30/2017	3130A5EP0	2,410,000.00	AA+	Ааа	05/14/15	05/15/15	2,407,999.70	0.67	2,552.26	2,409,182.79	2,410,561.53
FREDDIE MAC GLOBAL NOTES DTD 06/25/2012 1.000% 07/28/2017	3137EADJ5	1,400,000.00	AA+	Aaa	03/19/15	03/20/15	1,404,760.00	0.85	116.67	1,402,016.83	1,405,035.80
FREDDIE MAC GLOBAL NOTES DTD 06/25/2012 1.000% 07/28/2017	3137EADJ5	2,700,000.00	AA+	Aaa	08/12/14	08/14/14	2,699,819.10	1.00	225.00	2,699,939.63	2,709,711.90
TENNESSEE VALLEY AUTHORITY NOTES DTD 12/22/1997 6.250% 12/15/2017	880591CU4	1,500,000.00	AA+	Aaa	08/18/15	08/19/15	1,679,964.00	1.01	11,979.17	1,606,847.91	1,611,780.00
FEDERAL HOME LOAN BANKS NOTES DTD 07/19/2016 0.750% 01/19/2018	3130A8SE4	3,050,000.00	AA+	Aaa	07/20/16	07/21/16	3,047,096.86	0.81	762.50	3,047,150.60	3,050,433.10
FHLB NOTES DTD 02/18/2016 0.875% 03/19/2018	3130A7CX1	6,000,000.00	AA+	Aaa	02/17/16	02/18/16	5,998,140.00	0.89	19,250.00	5,998,534.44	6,012,300.00
FNMA NOTE DTD 03/04/2016 0.875% 03/28/2018	3135G0J61	260,000.00	AA+	Aaa	07/01/16	07/01/16	261,089.40	0.63	777.29	261,037.65	260,517.92





For the Month Ending July 31, 2016

CITY OF HAYWARD - 35310000

Security Type/Description Dated Date/Coupon/Maturity	CUSIP	Par	S&P Rating	Moody's Rating	Trade Date	Settle Date	Original Cost	YTM at Cost	Accrued Interest	Amortized Cost	Market Value
Federal Agency Bond / Note											
FNMA NOTE DTD 03/04/2016 0.875% 03/28/2018	3135G0J61	4,050,000.00	AA+	Aaa	03/02/16	03/04/16	4,041,900.00	0.97	12,107.81	4,043,484.56	4,058,067.60
FEDERAL HOME LOAN BANKS AGCY DTD 05/27/2016 0.875% 06/29/2018	3130A8BD4	3,835,000.00	AA+	Aaa	05/26/16	05/27/16	3,825,757.65	0.99	2,982.78	3,826,532.05	3,840,284.63
FHLB NOTES DTD 07/08/2016 0.625% 08/07/2018	3130A8PK3	6,100,000.00	AA+	Aaa	07/07/16	07/08/16	6,087,312.00	0.73	2,435.76	6,087,695.26	6,077,314.10
FNMA BENCHMARK NOTE DTD 09/01/2015 1.125% 10/19/2018	3135G0E58	6,100,000.00	AA+	Aaa	08/27/15	09/01/15	6,090,118.00	1.18	19,443.75	6,092,958.65	6,143,059.90
FNMA BENCHMARK NOTE DTD 01/08/2016 1.375% 01/28/2019	3135G0H63	5,195,000.00	AA+	Aaa	01/06/16	01/08/16	5,191,779.10	1.40	595.26	5,192,353.25	5,266,550.74
FNMA BENCHMARK NOTE DTD 02/23/2016 1.000% 02/26/2019	3135G0J53	6,100,000.00	AA+	Aaa	02/19/16	02/23/16	6,085,604.00	1.08	26,263.89	6,087,674.89	6,122,771.30
FREDDIE MAC NOTES DTD 03/21/2016 1.125% 04/15/2019	3137EADZ9	1,500,000.00	AA+	Aaa	05/26/16	05/31/16	1,501,155.00	1.10	6,093.75	1,501,091.82	1,510,561.50
FREDDIE MAC NOTES DTD 03/21/2016 1.125% 04/15/2019	3137EADZ9	3,550,000.00	AA+	Aaa	03/30/16	03/31/16	3,558,449.00	1.05	14,421.88	3,557,536.79	3,574,995.55
FHLB GLOBAL NOTE DTD 06/03/2016 1.125% 06/21/2019	3130A8DB6	2,550,000.00	AA+	Aaa	06/02/16	06/03/16	2,548,929.00	1.14	3,187.50	2,548,981.28	2,567,921.40
FHLB GLOBAL NOTE DTD 06/03/2016 1.125% 06/21/2019	3130A8DB6	5,325,000.00	AA+	Aaa	06/27/16	06/29/16	5,373,263.03	0.82	6,656.25	5,371,837.37	5,362,424.10
FNMA BENCHMARK NOTE DTD 08/02/2016 0.875% 08/02/2019	3135G0N33	3,050,000.00	AA +	Aaa	07/29/16	08/02/16	3,044,876.00	0.93	0.00	3,044,876.00	3,044,876.00
Security Type Sub-Total		64,675,000.00					64,848,011.84	0.98	129,851.52	64,779,731.77	65,029,167.07
Corporate Note											
WELLS FARGO & COMPANY GLOBAL NOTES DTD 12/26/2012 1.500% 01/16/2018	94974BFG0	1,250,000.00	A	A2	05/05/15	05/08/15	1,252,550.00	1.42	781.25	1,251,399.20	1,256,328.75





For the Month Ending July 31, 2016

CITY OF HAYWARD - 35310000

Security Type/Description Dated Date/Coupon/Maturity	CUSIP	Par	S&P Rating	Moody's Rating	Trade Date	Settle Date	Original Cost	YTM at Cost	Accrued Interest	Amortized Cost	Market Value
Corporate Note			-	_							
EXXON MOBIL CORP NOTES DTD 03/06/2015 1.305% 03/06/2018	30231GAL6	650,000.00) AA+	Aaa	03/04/15	03/06/15	650,000.00	1.31	3,416.56	650,000.00	653,776.50
BANK OF NEW YORK MELLON CORP (CALLABLE) DTD 05/29/2015 1.600% 05/22/2018	06406HDB2	1,050,000.00) А	A1	05/22/15	05/29/15	1,049,905.50	1.60	3,220.00	1,049,941.39	1,061,000.85
JP MORGAN CHASE & CORP NOTES (CALLABLE) DTD 03/23/2016 1.850% 03/22/2019	46625HOU7	900,000.00) A-	A3	05/17/16	05/20/16	903,951.00	1.69	5,920.00	903,678.03	910,014.30
TOYOTA MOTOR CREDIT CORP NOTES DTD 05/20/2016 1.400% 05/20/2019	89236TDE2	900,000.00) AA-	Aa3	05/17/16	05/20/16	899,397.00	1.42	2,485.00	899,435.94	906,009.30
CITIGROUP INC CORP NOTES DTD 06/09/2016 2.050% 06/07/2019	172967KS9	465,000.00) BBB+	Baa1	06/02/16	06/09/16	464,758.20	2.07	1,376.92	464,769.50	469,893.66
Security Type Sub-Total		5,215,000.00)				5,220,561.70	1.55	17,199.73	5,219,224.06	5,257,023.36
Asset-Backed Security / Collateral	ized Mortgage (Obligation									
FORD ABS 2015-A A2A DTD 03/24/2015 0.810% 01/15/2018	34530OAB6	45,271.51	l NR	Aaa	03/17/15	03/24/15	45,271.21	0.81	16.30	45,271.37	45,262.19
FORD ABS 2015-C A3 DTD 09/22/2015 1.410% 02/15/2020	34530YAD5	620,000.00) AAA	Aaa	09/15/15	09/22/15	619,879.35	1.42	388.53	619,905.47	622,860.00
Security Type Sub-Total		665,271.51	L				665,150.56	1.38	404.83	665,176.84	668,122.19
Managed Account Sub-Total		120,870,034.80)				121,220,971.37	0.99	258,140.04	121,124,225.26	121,621,137.96
Securities Sub-Total	\$	120,870,034.80)			s	5121,220,971.37	0.99%	\$258,140.04	\$121,124,225.26	\$121,621,137.96
Accrued Interest											\$258,140.04
Total Investments											\$121,879,278.00

Bolded items are forward settling trades.





For the Month Ending July 31, 2016

CITY OF HAYWARD - 35310000

Security Type/Description Dated Date/Coupon/Maturity	CUSIP	Par	Broker	Next Call Date	Market Price	Market Value	Unreal G/L On Cost	Unreal G/L Amort Cost		Duratior to Worst	
U.S. Treasury Bond / Note											
US TREASURY NOTES DTD 07/31/2012 0.500% 07/31/2017	912828TG5	320,000.00	MERRILL		99.90	319,674.88	4,112.38	1,132.37	1.00	1.00	0.60
US TREASURY NOTES DTD 07/31/2012 0.500% 07/31/2017	912828TG5	1,115,000.00	BARCLAYS		99.90	1,113,867.16	8,187.86	2,650.03	1.00	1.00	0.60
US TREASURY NOTES DTD 07/31/2012 0.500% 07/31/2017	912828TG5	2,750,000.00	WELLSFAR		99.90	2,747,206.00	5,907.17	708.62	1.00	1.00	0.60
US TREASURY NOTES DTD 08/31/2012 0.625% 08/31/2017	912828TM2	7,500,000.00	RBC CAP		100.00	7,500,292.50	22,265.16	10,562.47	1.08	1.08	0.62
US TREASURY NOTES DTD 09/30/2010 1.875% 09/30/2017	912828PA2	1,190,000.00	MORGANST		101.46	1,207,431.12	(12,411.85)	6,009.63	1.15	1.15	0.61
US TREASURY NOTES DTD 12/31/2012 0.750% 12/31/2017	912828UE8	1,250,000.00			100.14	1,251,806.25	976.17	1,093.81	1.41	1.41	0.65
US TREASURY NOTES DTD 01/31/2013 0.875% 01/31/2018	912828UJ7	1,850,000.00			100.34	1,856,214.15	25,003.21	15,421.23	1.49	1.49	0.65
US TREASURY NOTES DTD 05/31/2013 1.000% 05/31/2018	912828VE7	5,170,000.00			100.59	5,200,492.66	56,140.70	49,966.71	1.81	1.81	0.68
US TREASURY NOTES DTD 09/30/2011 1.375% 09/30/2018	912828RH5	5,225,000.00			101.47	5,301,744.80	9,799.49	27,875.85	2.13	2.13	0.69
US TREASURY NOTES DTD 12/02/2013 1.250% 11/30/2018	912828A34	1,025,000.00			101.26	1,037,932.43	3,403.13	4,311.51	2.29	2.29	0.70
US TREASURY NOTES DTD 12/31/2013 1.500% 12/31/2018	912828A75	2,500,000.00			101.90	2,547,460.00	26,268.60	30,751.05	2.37	2.37	0.71
US TREASURY NOTES DTD 03/31/2014 1.625% 03/31/2019	912828C65	4,170,000.00	CITIGRP		102.34	4,267,569.66	25,246.22	34,752.36	2.60	2.60	0.74
Security Type Sub-Total		34,065,000.00			3	34,351,691.61	174,898.24	185,235.64	1.70	1.70	0.66
Supra-National Agency Bond / Not	е										
INTL BANK OF RECON AND DEV GLOBAL NOTES DTD 04/30/2015 1.000% 06/15/2018	459058EJ8	1,010,000.00	BARCLAYS		100.35	1,013,570.35	5,297.45	4,613.26	1.85	1.85	0.81
INTL BANK OF RECON AND DEV SN NOTES DTD 04/19/2016 0.875% 07/19/2018	459058FE8	2,450,000.00	BNP PARI		100.17	2,454,057.20	8,393.70	7,858.06	1.95	1.95	0.79





For the Month Ending July 31, 2016

CITY OF HAYWARD - 35310000

Security Type/Description Dated Date/Coupon/Maturity	CUSIP	Par	Broker	Next Call Date	Market Price	Market Value	Unreal G/L On Cost	Unreal G/L Amort Cost	Effective Duration	Duratior to Wors	
Supra-National Agency Bond / Not	te										
INTER-AMERICAN DEVELOPMENT BANK DTD 04/12/2016 1.000% 05/13/2019	458182DX7	1,715,000.00	HSBC		100.21	1,718,541.48	8,686.48	8,186.61	2.73	2.73	0.92
INTL BANK OF RECON AND DEV SN NOTE DTD 07/13/2016 0.875% 08/15/2019	459058FK4	1,225,000.00	BNP PARI		99.72	1,221,547.95	(3,194.80)	(3,197.97)	2.99	2.99	0.97
Security Type Sub-Total		6,400,000.00				6,407,716.98	19,182.83	17,459.96	2.34	2.34	0.86
Municipal Bond / Note											
CA EARTHQUAKE AUTH TXBL REV BONDS DTD 11/06/2014 1.824% 07/01/2017	13017HAD8	190,000.00	GOLDMAN		100.70	191,320.50	1,320.50	1,320.50	0.91	0.91	1.06
CA EARTHQUAKE AUTH TXBL REV BONDS DTD 11/06/2014 1.824% 07/01/2017	13017HAD8	920,000.00	CITIGRP		100.70	926,394.00	(1,499.60)	337.93	0.91	0.91	1.06
CT ST TXBL GO BONDS DTD 03/25/2015 1.422% 03/15/2018	20772JZJ4	430,000.00	CITIGRP		101.14	434,910.60	4,910.60	4,910.60	1.60	1.60	0.71
Security Type Sub-Total		1,540,000.00				1,552,625.10	4,731.50	6,569.03	1.10	1.10	0.96
Federal Agency Collateralized Mor	tgage Obligatior										
FNMA SERIES 2015-M1 ASQ2 DTD 01/15/2015 1.626% 02/01/2018	3136AMKW8	416,081.57	MERRILL		100.55	418,360.12	(1,879.14)	536.20	1.29	1.32	1.13
FNMA SERIES 2015-M7 ASQ2 DTD 04/01/2015 1.550% 04/01/2018	3136ANJY4	385,000.00	GOLDMAN		100.56	387,171.71	(1,676.90)	235.18	1.53	1.48	1.10
FNMA SERIES 2015-M3 FA DTD 02/01/2015 0.652% 06/01/2018	3136AMMC0	265,391.78	GOLDMAN		99.81	264,882.94	(439.50)	(508.84)	0.08	1.68	0.74
FNMA SERIES M4 FA DTD 03/01/2015 0.642% 09/01/2018	3136AMTM1	246,599.04	MORGANST		99.64	245,723.14	(812.72)	(875.90)	0.06	1.95	0.80
FNMA SERIES 2015-M15 ASQ2 DTD 11/01/2015 1.898% 01/01/2019	3136AOSW1	515,000.00	GOLDMAN		101.12	520,755.33	605.38	1,917.80	1.76	2.19	1.33
FNMA SERIES 2015-M10 FA DTD 06/01/2015 0.682% 03/01/2019	3136ANA98	2,045,810.38			100.01	2,046,047.90	829.59	237.52	0.08	2.44	0.66
FNMA SERIES 2016-M9 ASQ2 DTD 06/01/2016 1.785% 06/01/2019	3136ASPX8	920,000.00	CSFB		100.99	929,084.82	(114.72)	198.74	1.90	2.61	1.36
FANNIE MAE SERIES 2015-M13 ASQ2 DTD 10/01/2015 1.646% 09/01/2019	3136AODO0	1,125,000.00	MORGANST		100.76	1,133,510.40	(2,755.24)	(246.78)	2.07	2.85	1.34





For the Month Ending July 31, 2016

CITY OF HAYWARD - 35310000

Security Type/Description Dated Date/Coupon/Maturity	CUSIP	Par	Broker	Next Call Date	Market Price	Market Value	Unreal G/L On Cost	Unreal G/L Amort Cost	Effective Duration	Duration to Worst	
Federal Agency Collateralized Mor	tgage Obligation	ı									
FREDDIE MAC SERIES 4459 NB DTD 04/01/2015 4.500% 01/01/2020	3137BHU39	660,418.07	7 CITIGRP		102.92	679,723.48	(12,683.59)	(3,095.16)	0.89	1.74	2.74
FNMA SERIES 2015-M12 FA DTD 09/01/2015 0.772% 04/01/2020	3136AP3Z3	1,730,462.4	5 MERRILL		99.95	1,729,531.81	(307.66)	(930.64)	0.08	3.49	0.77
Security Type Sub-Total		8,309,763.29)			8,354,791.65	(19,234.50)	(2,531.88)	0.85	2.52	1.12
Federal Agency Bond / Note											
FHLB GLOBAL NOTES DTD 05/15/2015 0.625% 05/30/2017	3130A5EP0	2,410,000.00) CITIGRP		100.02	2,410,561.53	2,561.83	1,378.74	0.83	0.83	0.60
FREDDIE MAC GLOBAL NOTES DTD 06/25/2012 1.000% 07/28/2017	3137EADJ5	1,400,000.00) BARCLAYS		100.36	1,405,035.80	275.80	3,018.97	0.99	0.99	0.64
FREDDIE MAC GLOBAL NOTES DTD 06/25/2012 1.000% 07/28/2017	3137EADJ5	2,700,000.00) BARCLAYS		100.36	2,709,711.90	9,892.80	9,772.27	0.99	0.99	0.64
TENNESSEE VALLEY AUTHORITY NOTES DTD 12/22/1997 6.250% 12/15/2017	880591CU4	1,500,000.00) wellsfar		107.45	1,611,780.00	(68,184.00)	4,932.09	1.32	1.32	0.78
FEDERAL HOME LOAN BANKS NOTES DTD 07/19/2016 0.750% 01/19/2018	3130A8SE4	3,050,000.00) RBS_SEC		100.01	3,050,433.10	3,336.24	3,282.50	1.46	1.46	0.74
FHLB NOTES DTD 02/18/2016 0.875% 03/19/2018	3130A7CX1	6,000,000.00) BARCLAYS		100.21	6,012,300.00	14,160.00	13,765.56	1.61	1.61	0.75
FNMA NOTE DTD 03/04/2016 0.875% 03/28/2018	3135G0J61	260,000.00) CITIGRP		100.20	260,517.92	(571.48)	(519.73)	1.64	1.64	0.75
FNMA NOTE DTD 03/04/2016 0.875% 03/28/2018	3135G0J61	4,050,000.00) CITIGRP		100.20	4,058,067.60	16,167.60	14,583.04	1.64	1.64	0.75
FEDERAL HOME LOAN BANKS AGCY DTD 05/27/2016 0.875% 06/29/2018	3130A8BD4	3,835,000.00) MORGANST		100.14	3,840,284.63	14,526.98	13,752.58	1.89	1.89	0.80
FHLB NOTES DTD 07/08/2016 0.625% 08/07/2018	3130A8PK3	6,100,000.00) BARCLAYS		99.63	6,077,314.10	(9,997.90)	(10,381.16)	2.00	2.00	0.81
FNMA BENCHMARK NOTE DTD 09/01/2015 1.125% 10/19/2018	3135G0E58	6,100,000.00) BARCLAYS		100.71	6,143,059.90	52,941.90	50,101.25	2.18	2.18	0.80
FNMA BENCHMARK NOTE DTD 01/08/2016 1.375% 01/28/2019	3135G0H63	5,195,000.00) JPMCHASE		101.38	5,266,550.74	74,771.64	74,197.49	2.45	2.45	0.82
FNMA BENCHMARK NOTE DTD 02/23/2016 1.000% 02/26/2019	3135G0J53	6,100,000.00) JPMCHASE		100.37	6,122,771.30	37,167.30	35,096.41	2.52	2.52	0.85





For the Month Ending July 31, 2016

CITY OF HAYWARD - 35310000

Security Type/Description Dated Date/Coupon/Maturity	CUSIP	Par	Broker	Next Call Date	Market Price	Market Value	Unreal G/L On Cost	Unreal G/L Amort Cost	Effective Duration	Duration to Worst	
Federal Agency Bond / Note											
FREDDIE MAC NOTES DTD 03/21/2016 1.125% 04/15/2019	3137EADZ9	1,500,000.00	HSBC		100.70	1,510,561.50	9,406.50	9,469.68	2.65	2.65	0.86
FREDDIE MAC NOTES DTD 03/21/2016 1.125% 04/15/2019	3137EADZ9	3,550,000.00	NOMURA		100.70	3,574,995.55	16,546.55	17,458.76	2.65	2.65	0.86
FHLB GLOBAL NOTE DTD 06/03/2016 1.125% 06/21/2019	3130A8DB6	2,550,000.00	WELLSFAR		100.70	2,567,921.40	18,992.40	18,940.12	2.84	2.84	0.88
FHLB GLOBAL NOTE DTD 06/03/2016 1.125% 06/21/2019	3130A8DB6	5,325,000.00	NOMURA		100.70	5,362,424.10	(10,838.93)	(9,413.27)	2.84	2.84	0.88
FNMA BENCHMARK NOTE DTD 08/02/2016 0.875% 08/02/2019	3135G0N33	3,050,000.00	GOLDMAN		99.83	3,044,876.00	0.00	0.00	2.95	2.95	0.93
Security Type Sub-Total		64,675,000.00				65,029,167.07	181,155.23	249,435.30	2.08	2.08	0.80
Corporate Note											
WELLS FARGO & COMPANY GLOBAL NOTES DTD 12/26/2012 1.500% 01/16/2018	94974BFG0	1,250,000.00	МКТХ		100.51	1,256,328.75	3,778.75	4,929.55	1.44	1.44	1.15
EXXON MOBIL CORP NOTES DTD 03/06/2015 1.305% 03/06/2018	30231GAL6	650,000.00	JPMCHASE		100.58	653,776.50	3,776.50	3,776.50	1.57	1.57	0.94
BANK OF NEW YORK MELLON CORP (CALLABLE) DTD 05/29/2015 1.600% 05/22/2018	06406HDB2	1,050,000.00	GOLDMAN	04/22/18	101.05	1,061,000.85	11,095.35	11,059.46	1.70	1.70	1.01
JP MORGAN CHASE & CORP NOTES (CALLABLE) DTD 03/23/2016 1.850% 03/22/2019	46625HOU7	900,000.00	GOLDMAN	02/22/19	101.11	910,014.30	6,063.30	6,336.27	2.49	2.48	1.42
TOYOTA MOTOR CREDIT CORP NOTES DTD 05/20/2016 1.400% 05/20/2019	89236TDE2	900,000.00	CREDITAG		100.67	906,009.30	6,612.30	6,573.36	2.74	2.74	1.16
CITIGROUP INC CORP NOTES DTD 06/09/2016 2.050% 06/07/2019	172967KS9	465,000.00	CITIGRP		101.05	469,893.66	5,135.46	5,124.16	2.75	2.75	1.67
Security Type Sub-Total		5,215,000.00				5,257,023.36	36,461.66	37,799.30	2.03	2.03	1.19





For the Month Ending July 31, 2016

CITY OF HAYWARD - 35310000

Security Type/Description Dated Date/Coupon/Maturity	CUSIP	Par Broker	Next Call Date	Market Price	Market Value	Unreal G/L On Cost	Unreal G/L Amort Cost	Effective Duration	Duration to Wors	
Asset-Backed Security / Collatera	lized Mortgage Ol	oligation								
FORD ABS 2015-A A2A DTD 03/24/2015 0.810% 01/15/2018	345300AB6	45,271.51 JPMCHASE		99.98	45,262.19	(9.02)	(9.18)	0.11	1.12	0.83
FORD ABS 2015-C A3 DTD 09/22/2015 1.410% 02/15/2020	34530YAD5	620,000.00 MERRILL		100.46	622,860.00	2,980.65	2,954.53	1.49	2.96	1.25
Security Type Sub-Total		665,271.51			668,122.19	2,971.63	2,945.35	1.40	2.83	1.23
Managed Account Sub-Total	1	L20,870,034.80		12	1,621,137.96	400,166.59	496,912.70	1.89	2.01	0.81
Securities Sub-Total	\$:	120,870,034.80		\$12	1,621,137.96	\$400,166.59	\$496,912.70	1.89	2.01	0.81%
Accrued Interest					\$258,140.04					
Total Investments				\$12	1,879,278.00					

Bolded items are forward settling trades.





For the Month Ending July 31, 2016

CITY OF HAYWARD - 35310000

Transacti Trade	on Type Settle	Security Description	CUSIP	Par	Principal Proceeds	Accrued Interest	Total	Realized G/L Cost	Realized G/L Amort Cost	Sale Method
BUY										
07/01/16	07/01/16	FNMA NOTE DTD 03/04/2016 0.875% 03/28/2018	3135G0J61	260,000.00	(261,089.40)	(587.71)	(261,677.11)			
07/06/16	07/13/16	INTL BANK OF RECON AND DEV SN NOTE DTD 07/13/2016 0.875% 08/15/2019	459058FK4	1,225,000.00	(1,224,742.75)	0.00	(1,224,742.75)			
07/07/16	07/08/16	FHLB NOTES DTD 07/08/2016 0.625% 08/07/2018	3130A8PK3	6,100,000.00	(6,087,312.00)	0.00	(6,087,312.00)			
07/20/16	07/21/16	FEDERAL HOME LOAN BANKS NOTES DTD 07/19/2016 0.750% 01/19/2018	3130A8SE4	3,050,000.00	(3,047,096.86)	(127.08)	(3,047,223.94)			
07/29/16	08/02/16	FNMA BENCHMARK NOTE DTD 08/02/2016 0.875% 08/02/2019	3135G0N33	3,050,000.00	(3,044,876.00)	0.00	(3,044,876.00)			
Transactio	n Type Sub	-Total		13,685,000.00	(13,665,117.01)	(714.79)	(13,665,831.80)			
INTERE	ST									
07/01/16	07/01/16	CA EARTHQUAKE AUTH TXBL REV BONDS DTD 11/06/2014 1.194% 07/01/2016	13017HAC0	250,000.00	0.00	1,492.50	1,492.50			
07/01/16	07/01/16	CA EARTHQUAKE AUTH TXBL REV BONDS DTD 11/06/2014 1.824% 07/01/2017	13017HAD8	920,000.00	0.00	8,390.40	8,390.40			
07/01/16	07/01/16	CA EARTHQUAKE AUTH TXBL REV BONDS DTD 11/06/2014 1.824% 07/01/2017	13017HAD8	190,000.00	0.00	1,732.80	1,732.80			
07/01/16	07/15/16	FREDDIE MAC SERIES 4459 NB DTD 04/01/2015 4.500% 01/01/2020	3137BHU39	698,944.86	0.00	2,621.04	2,621.04			
07/01/16	07/25/16	FNMA SERIES 2015-M15 ASQ2 DTD 11/01/2015 1.898% 01/01/2019	3136AQSW1	515,000.00	0.00	814.59	814.59			
07/01/16	07/25/16	FNMA SERIES 2015-M10 FA DTD 06/01/2015 0.682% 03/01/2019	3136ANA98	2,048,522.16	0.00	1,175.68	1,175.68			
07/01/16	07/25/16	FANNIE MAE SERIES 2015-M13 ASQ2 DTD 10/01/2015 1.646% 09/01/2019	3136AQDQ0	1,125,000.00	0.00	1,543.13	1,543.13			
07/01/16	07/25/16	FNMA SERIES 2015-M12 FA DTD 09/01/2015 0.772% 04/01/2020	3136AP3Z3	1,732,705.11	0.00	1,124.38	1,124.38			





For the Month Ending July 31, 2016

CITY OF HAYWARD - 35310000

	tion Type			_	Principal	Accrued		Realized G/L	Realized G/L	Sale
Trade	Settle	Security Description	CUSIP	Par	Proceeds	Interest	Total	Cost	Amort Cost	Metho
INTER	EST									
07/01/16	07/25/16	FNMA SERIES 2015-M1 ASQ2 DTD 01/15/2015 1.626% 02/01/2018	3136AMKW8	425,608.77	0.00	576.70	576.70			
07/01/16	07/25/16	FNMA SERIES M4 FA DTD 03/01/2015 0.642% 09/01/2018	3136AMTM1	246,866.25	0.00	133.45	133.45			
07/01/16	07/25/16	FNMA SERIES 2016-M9 ASQ2 DTD 06/01/2016 1.785% 06/01/2019	3136ASPX8	920,000.00	0.00	1,368.50	1,368.50			
07/01/16	07/25/16	FNMA SERIES 2015-M7 ASQ2 DTD 04/01/2015 1.550% 04/01/2018	3136ANJY4	385,000.00	0.00	497.29	497.29			
07/01/16	07/25/16	FNMA SERIES 2015-M3 FA DTD 02/01/2015 0.652% 06/01/2018	3136AMMC0	268,873.92	0.00	147.59	147.59			
07/15/16	07/15/16	FORD ABS 2015-C A3 DTD 09/22/2015 1.410% 02/15/2020	34530YAD5	620,000.00	0.00	728.50	728.50			
07/15/16	07/15/16	FORD ABS 2015-A A2A DTD 03/24/2015 0.810% 01/15/2018	34530QAB6	61,172.39	0.00	41.29	41.29			
07/16/16	07/16/16	WELLS FARGO & COMPANY GLOBAL NOTES DTD 12/26/2012 1.500% 01/16/2018	94974BFG0	1,250,000.00	0.00	9,375.00	9,375.00			
07/19/16	07/19/16	INTL BANK OF RECON AND DEV SN NOTES DTD 04/19/2016 0.875% 07/19/2018	459058FE8	2,450,000.00	0.00	5,365.50	5,365.50			
07/28/16	07/28/16	FREDDIE MAC GLOBAL NOTES DTD 06/25/2012 1.000% 07/28/2017	3137EADJ5	1,400,000.00	0.00	7,000.00	7,000.00			
07/28/16	07/28/16	FNMA BENCHMARK NOTE DTD 01/08/2016 1.375% 01/28/2019	3135G0H63	5,195,000.00	0.00	35,715.63	35,715.63			
07/28/16	07/28/16	FREDDIE MAC GLOBAL NOTES DTD 06/25/2012 1.000% 07/28/2017	3137EADJ5	2,700,000.00	0.00	13,500.00	13,500.00			
07/31/16	07/31/16	US TREASURY NOTES DTD 07/31/2012 0.500% 07/31/2017	912828TG5	820,000.00	0.00	2,050.00	2,050.00			
07/31/16	07/31/16	US TREASURY NOTES DTD 07/31/2012 0.500% 07/31/2017	912828TG5	2,750,000.00	0.00	6,875.00	6,875.00			
07/31/16	07/31/16	US TREASURY NOTES DTD 07/31/2012 0.500% 07/31/2017	912828TG5	1,115,000.00	0.00	2,787.50	2,787.50			
07/31/16	07/31/16	US TREASURY NOTES DTD 01/31/2013 0.875% 01/31/2018	912828UJ7	1,850,000.00	0.00	8,093.75	8,093.75			





For the Month Ending July 31, 2016

CITY OF HAYWARD - 35310000

Trade	ion Type Settle	Security Description	CUSIP	Par	Principal Proceeds	Accrued Interest	Total	Realized G/L Cost	Realized G/L Amort Cost	Sale Method
Transactio	on Type Sul	b-Total		29,937,693.46	0.00	113,150.22	113,150.22			
MATUR	ITY									
07/01/16	07/01/16	CA EARTHQUAKE AUTH TXBL REV BONDS DTD 11/06/2014 1.194% 07/01/2016	13017HAC0	250,000.00	250,000.00	0.00	250,000.00	0.00	0.00	
Transactio	on Type Sul	b-Total		250,000.00	250,000.00	0.00	250,000.00	0.00	0.00)
PAYDO	WNS									
07/01/16	07/15/16	FREDDIE MAC SERIES 4459 NB DTD 04/01/2015 4.500% 01/01/2020	3137BHU39	38,526.79	38,526.79	0.00	38,526.79	(1,866.14)	0.00	
07/01/16	07/25/16	FNMA SERIES 2015-M1 ASQ2 DTD 01/15/2015 1.626% 02/01/2018	3136AMKW8	9,527.20	9,527.20	0.00	9,527.20	(95.20)	0.00	
07/01/16	07/25/16	FNMA SERIES 2015-M10 FA DTD 06/01/2015 0.682% 03/01/2019	3136ANA98	2,711.78	2,711.78	0.00	2,711.78	0.78	0.00	
07/01/16	07/25/16	FNMA SERIES M4 FA DTD 03/01/2015 0.642% 09/01/2018	3136AMTM1	267.21	267.21	0.00	267.21	0.07	0.00	
07/01/16	07/25/16	FNMA SERIES 2015-M3 FA DTD 02/01/2015 0.652% 06/01/2018	3136AMMC0	3,482.14	3,482.14	0.00	3,482.14	0.91	0.00	
07/01/16	07/25/16	FNMA SERIES 2015-M12 FA DTD 09/01/2015 0.772% 04/01/2020	3136AP3Z3	2,242.66	2,242.66	0.00	2,242.66	0.81	0.00	
07/15/16	07/15/16	FORD ABS 2015-A A2A DTD 03/24/2015 0.810% 01/15/2018	34530QAB6	15,900.88	15,900.88	0.00	15,900.88	0.10	0.00	
Fransactio	on Type Sul	b-Total		72,658.66	72,658.66	0.00	72,658.66	(1,958.67)	0.00	
SELL										
07/06/16	07/13/16	US TREASURY NOTES DTD 04/30/2012 0.875% 04/30/2017	912828SS0	1,225,000.00	1,228,732.42	2,155.40	1,230,887.82	(2,583.99)	1,186.76	SPEC LOT
07/07/16	07/08/16	US TREASURY NOTES DTD 04/30/2012 0.875% 04/30/2017	912828SS0	2,275,000.00	2,281,665.04	3,732.42	2,285,397.46	(5,065.43)	1,857.15	SPEC LOT
07/07/16	07/08/16	US TREASURY NOTES DTD 05/31/2012 0.625% 05/31/2017	912828SY7	1,925,000.00	1,926,729.49	1,249.15	1,927,978.64	12,407.22	4,954.52	SPEC LOT
07/07/16	07/08/16	US TREASURY NOTES DTD 07/02/2012 0.750% 06/30/2017	912828TB6	1,875,000.00	1,879,248.05	305.71	1,879,553.76	6,152.35	4,952.52	SPEC LOT





For the Month Ending July 31, 2016

CITY OF HAYWARD - 35310000

Transacti	ion Type				Principal	Accrued		Realized G/L	Realized G/L	Sale
Trade	Settle	Security Description	CUSIP	Par	Proceeds	Interest	Total	Cost	Amort Cost	Method
SELL										
07/20/16	07/21/16	US TREASURY NOTES	912828UE8	3,050,000.00	3,052,025.39	1,305.37	3,053,330.76	0.00	250.41	SPEC LOT
		DTD 12/31/2012 0.750% 12/31/2017								
07/29/16	08/02/16	US TREASURY NOTES	912828TG5	500,000.00	499,550.78	13.59	499,564.37	6,484.37	1,821.92	SPEC LOT
		DTD 07/31/2012 0.500% 07/31/2017								
07/29/16	08/02/16	US TREASURY NOTES	912828SY7	2,525,000.00	2,526,183.59	2,716.44	2,528,900.03	15,189.45	5,092.11	SPEC LOT
		DTD 05/31/2012 0.625%								
		05/31/2017								
Transactio	on Type Sub	o-Total		13,375,000.00	13,394,134.76	11,478.08	13,405,612.84	32,583.97	20,115.39	
Managed /	Account Su	b-Total			51,676.41	123,913.51	175,589.92	30,625.30	20,115.39	
Total Secu	irity Transa	ctions			\$51,676.41	\$123,913.51	\$175,589.92	\$30,625.30	\$20,115.39	

Bolded items are forward settling trades.

